SANGDEST MICROELECTRONICS

Technical Data Data Sheet N0195, Rev. B

### 1SMA4741-1SMA4764 1.0W SURFACE MOUNT ZENER DIODE

**Green Products** 

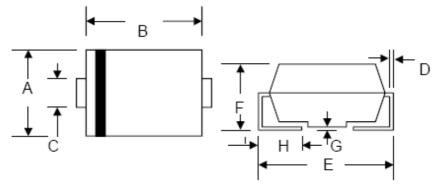
### Features:

- Glass Passivated Die Construction
- 1.0W Power Dissipation
- 11 –100V Nominal Zener Voltage
- 5% Standard Vz Tolerance
- Low Inductance
- Typical IR Less Than 5.0µA Above 11V
- Plastic Case Material has UL Flammability Classification Rating 94V-O
- This is a Pb Free Device
- All SMC parts are traceable to the wafer lot
- Additional testing can be offered upon request

#### **Mechanical Data:**

- Case: JEDEC DO-214AC Low Profile Molded Plastic
- Terminals: Solder Plated, Solderable
- per MIL-STD-202, Method 208
- Polarity: Cathode Band
- Marking: Device Code (See Table Next Page)
- Weight: 0.064 grams (approx.)

### **Mechanical Dimensions: In mm/Inches**



	SMA/DO-214AC				
Dim.	Min.	Max.	Min.	Max.	
Α	2.18	2.90	0.086	0.114	
В	3.99	4.60	0.157	0.181	
С	1.29	1.70	0.508	0.067	
D	0.152	0.305	0.006	0.012	
E	4.70	5.31	0.185	0.209	
F	1.70	2.50	0.067	0.098	
G	0.051	0.203	0.002	0.008	
Н	0.76	1.55	0.030	0.610	
	In mm		In inch		

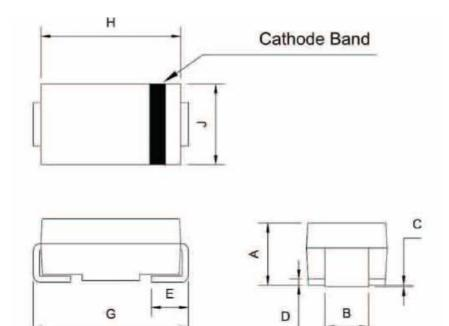
### **OPTION1**

• Weiqi Street, Airport Development Zone, Jiangning District, Nanjing, China 211113 🗏 (86) 25-87123907 • • FAX (86) 25-87123900 • World Wide Web Site - http://www.sangdest.com.cn • E-Mail Address - sales@ sangdest.com.cn •



**Green Products** 

Technical Data Data Sheet N0195, Rev. B



	SMA/DO-214AC				
Dim.	Min.	Max.	Min.	Max.	
Α	1.70	2.31	0.067	0.091	
В	1.29	1.70	0.051	0.067	
С	0.051	0.203	0.002	0.008	
Е	0.76	1.52	0.030	0.060	
G	4.70	5.31	0.185	0.209	
Н	4.00 4.60 0.157		0.181		
J	2.18	2.79	0.086	0.110	
	In mm		In ir	nch	


# **OPTION2 (CR)**

SMA



Technical Data Data Sheet N0195, Rev. B **Green Products** 

#### Marking Diagram:



Where XXXXX is YYWWL

741B	= Part Name
YY	= Year
WW	= Week
L	= Lot Number

1SMA4741

Cautions: Molding resin Epoxy resin UL:94V-0

# **Ordering Information**

Device	Package	Shipping
1SMA4741-1SMA4764	SMA (Pb-Free)	5000pcs / reel

For information on tape and reel specifications, including part orientation and tape sizes, please refer to our Tape and Reel Packaging Specification.

### $Maximum \ Ratings \ @T_A=25^\circ C \ unless \ otherwise \ specified$

Characteristic	Symbol	Value	Unit
Power Dissipation (Note 1) Derate Above 25°C	Pd	1.0 8.0	W mW/°C
Forward Voltage @I <sub>F</sub> = 200mA	V <sub>F</sub>	1.2	V
Non repetitive peak surge power dissipation Tp = 100 μs sq.pulse,Tj = 25°C prior to surge	Рzsм	600	W
Thermal Resistance Junction to Ambient (Note 1)	R∂ja	120	°C /W
Operating and Storage Temperature Range	Tj, Tstg	-65 to +150	°C

Note:1.Valid provided that device terminals are kept at ambient temperature



Technical Data Data Sheet N0195, Rev. B **Green Products** 

Type Number	Type Number Device		Test Current	Maximum Zener Impedance (Note 3)		ance Leakage Current		Max. Surge Current 8.3ms	
(Note 1)	Marking Code	Vz @ lzt	lzt	Zzt @ Izt	Zzk @lzk	lzk	lr	@ Vr	lzs
		(V)	(mA)	(Ω)	(Ω)	(mA)	(µA)	(V)	(mA)
1SMA4741	741B	11	23	8.0	700	0.25	5.0	8.4	414
1SMA4742	742B	12	21	9.0	700	0.25	5.0	9.1	380
1SMA4743	743B	13	19	10	700	0.25	5.0	9.9	344
1SMA4744	744B	15	17	14	700	0.25	5.0	11.4	305
1SMA4745	745B	16	15.5	16	700	0.25	5.0	12.2	285
1SMA4746	746B	18	14	20	750	0.25	5.0	13.7	250
1SMA4747	747B	20	12.5	22	750	0.25	5.0	15.2	225
1SMA4748	748B	22	11.5	23	750	0.25	5.0	16.7	205
1SMA4749	749B	24	10.5	25	750	0.25	5.0	18.2	190
1SMA4750	750B	27	9.5	35	750	0.25	5.0	20.6	170
1SMA4751	751B	30	8.5	40	1000	0.25	5.0	22.8	150
1SMA4752	752B	33	7.5	45	1000	0.25	5.0	25.1	135
1SMA4753	753B	36	7.0	50	1000	0.25	5.0	27.4	125
1SMA4754	754B	39	6.5	60	1000	0.25	5.0	29.7	115
1SMA4755	755B	43	6.0	70	1500	0.25	5.0	32.7	110
1SMA4756	756B	47	5.5	80	1500	0.25	5.0	35.8	95
1SMA4757	757B	51	5.0	95	1500	0.25	5.0	38.8	90
1SMA4758	758B	56	4.5	110	2000	0.25	5.0	42.6	80
1SMA4759	759B	62	4.0	125	2000	0.25	5.0	47.1	70
1SMA4760	760B	68	3.7	150	2000	0.25	5.0	51.7	65
1SMA4761	761B	75	3.3	175	2000	0.25	5.0	56.0	60
1SMA4762	762B	82	3.0	200	3000	0.25	5.0	62.2	55
1SMA4763	763B	91	2.8	250	3000	0.25	5.0	69.2	50
1SMA4764	764B	100	2.5	350	3000	0.25	5.0	76.0	45

#### Electrical Characteristics @T<sub>A</sub>=25°C unless otherwise specified

Note: 1. Type numbers listed have standard tolerance on the nominal Zener voltage of ±5%.

2. Measured under thermal equilibrium and DC (Izt) test conditions.

3. The Zener impedance is derived from the 60Hz AC voltage which results when an AC current having an RMS value equal to 10% of the Zener current (Izt or Izk) is superimposed on Izt or Izk. Zener impedance is measured at two points to insure a sharp knee on the breakdown curve and to eliminate unstable units.



Technical Data Data Sheet N0195, Rev. B

#### **Green Products**

# ORDERING INFORMATION

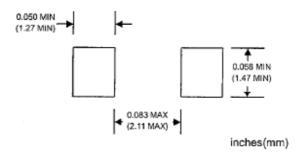
Product No.+	Package Type	Shipping Quantity
1SMA47xx-T1	SMA	1800/Tape & Reel
1SMA47xx-T3	SMA	5000/Tape & Reel

Products listed in **bold** are Sensitron Preferred devices.

\*T1 suffix refers to a 7" reel. T3 suffix refers to a 13" reel. Shipping quantity given is for minimum packing quantity only. For minimum order

quantity, please consult the Sales Department.

### RECOMMENDED FOOTPRINT





#### Technical Data Data Sheet N0195, Rev. B

**Green Products** 

#### DISCLAIMER:

1- The information given herein, including the specifications and dimensions, is subject to change without prior notice to improve product characteristics. Before ordering, purchasers are advised to contact the SMC - Sangdest Microelectronics (Nanjing) Co., Ltd sales department for the latest version of the datasheet(s).

2- In cases where extremely high reliability is required (such as use in nuclear power control, aerospace and aviation, traffic equipment, medical equipment , and safety equipment) , safety should be ensured by using semiconductor devices that feature assured safety or by means of users' fail-safe precautions or other arrangement .

3- In no event shall SMC - Sangdest Microelectronics (Nanjing) Co., Ltd be liable for any damages that may result from an accident or any other cause during operation of the user's units according to the datasheet(s). SMC - Sangdest Microelectronics (Nanjing) Co., Ltd assumes no responsibility for any intellectual property claims or any other problems that may result from applications of information, products or circuits described in the datasheets.

4- In no event shall SMC - Sangdest Microelectronics (Nanjing) Co., Ltd be liable for any failure in a semiconductor device or any secondary damage resulting from use at a value exceeding the absolute maximum rating.

5- No license is granted by the datasheet(s) under any patents or other rights of any third party or SMC - Sangdest Microelectronics (Nanjing) Co., Ltd.

6- The datasheet(s) may not be reproduced or duplicated, in any form, in whole or part, without the expressed written permission of SMC - Sangdest Microelectronics (Nanjing) Co., Ltd.

7- The products (technologies) described in the datasheet(s) are not to be provided to any party whose purpose in their application will hinder maintenance of international peace and safety nor are they to be applied to that purpose by their direct purchasers or any third party. When exporting these products (technologies), the necessary procedures are to be taken in accordance with related laws and regulations.