

date 03/08/2017

page 1 of 4

# **SERIES:** SWI25-E | **DESCRIPTION:** AC-DC POWER SUPPLY

#### **FEATURES**

- up to 25.2 W continuous power
- DoE Level VI and CoC Tier 2 compliant
- no load power consumption < 0.075 W
- ultra-compact case
- universal input voltage range
- over voltage, over current, and short circuit protections
- CE and GS safety approvals
- Class II construction







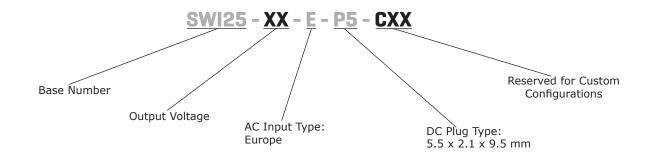


MODEL	output voltage (Vdc)	output current max (A)	output power max (W)	ripple and noise¹ max (mVp-p)	efficiency level <sup>2</sup>
SWI25-5-E	5	4	20	50	VI
SWI25-12-E	12	2.1	25.2	120	VI
SWI25-15-E	15	1.67	25.05	150	VI
SWI25-18-E	18	1.4	25.2	180	VI
SWI25-24-E	24	1.05	25.2	240	VI

- 1. At full load, nominal input, 20 MHz bandwidth oscilloscope, output terminated with 0.1 µF ceramic and 10 µF electrolytic capacitors.
- 2. CoC Tier 2 compliant.

  3. All specifications are measured at Ta=25°C, nominal input voltage, and 75% rated output load unless otherwise specified.

#### **PART NUMBER KEY**



## **INPUT**

parameter	conditions/description	min	typ	max	units
voltage		90		264	Vac
frequency		47		63	Hz
current				0.7	А
inrush current	at 240 Vac, 25°C, cold start			60	А
leakage current				0.25	mA
no load power consumption	n			0.075	W

## **OUTPUT**

parameter	conditions/description	min	typ	max	units
voltage set point accuracy	at 60% load		±2		%
line regulation	measured from 100~240 Vac, full load	±1			%
load regulation	measured from 60~100% load and 60~20% load 5 Vdc output models 12 Vdc output models 15 Vdc output models all other models		±6 ±5 ±3 ±2		% % % %
hold-up time	at 115 Vac		10		ms

## **PROTECTIONS**

parameter	conditions/description	min	typ	max	units
	hiccup mode, auto recovery				
	5 Vdc output model			7.44	Vdc
over voltage protection	12 Vdc output model			16.2	Vdc
	15 Vdc output model			18.9	Vdc
	18 Vdc output model			23.5	Vdc
	24 Vdc output model			28.8	Vdc
over current protection	hiccup mode, auto recovery	140		170	%
short circuit protection	continuous, hiccup mode, auto recovery				

## **SAFETY & COMPLIANCE**

parameter	conditions/description	min	typ	max	units
isolation voltage	input to output for 1 minute		3,000 4,242		Vac Vdc
isolation resistance	input to output	100			МΩ
safety approvals	GS EN 60950-1, IEC 60950-1				
safety class	Class II				
EMI/EMC	CE, EN 55022 Class B				
MTBF	as per MIL-HDBK-217F at 115 Vac, full load, 25°C	300,000			hours
RoHS	2011/65/EU				

## **ENVIRONMENTAL**

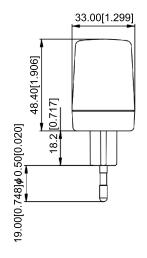
parameter	conditions/description	min	typ	max	units
operating temperature		-20		40	°C
storage temperature		-20		85	°C

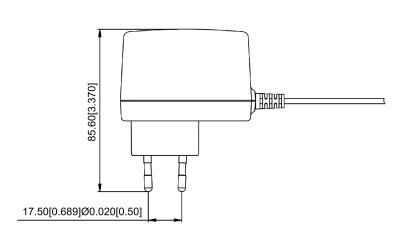
#### **MECHANICAL**

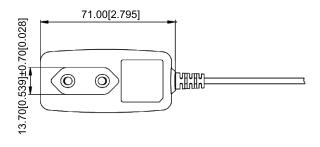
parameter	conditions/description	min	typ	max	units
dimensions	71.00 x 33.00 x 48.40 (2.795 x 1.299 x 1.906 inches)				mm
inlet plug	Europe				
weight			140		g

#### **MECHANICAL DRAWING**

units: mm [inch] tolerance: X.XX: ±0.50 [±0.020]







#### **DC CORD**

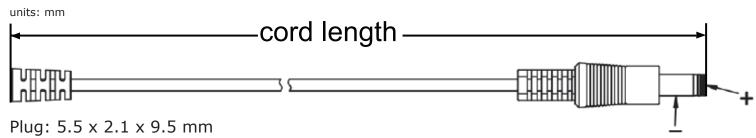


Table 1

MODEL NO.	CABLE	CORD LENGTH
SWI25-5-E	16 AWG	1,800 mm ±50
SWI25-12-E	20 AWG	1,800 mm ±50
SWI25-15-E	20 AWG	1,800 mm ±50
SWI25-18-E	20 AWG	1,800 mm ±50
SWI25-24-E	20 AWG	1,800 mm ±50

CUI Inc | SERIES: SWI25-E | DESCRIPTION: AC-DC POWER SUPPLY

#### **REVISION HISTORY**

rev.	description	date
1.0	initial release	03/08/2017

The revision history provided is for informational purposes only and is believed to be accurate.



**Headquarters** 20050 SW 112th Ave. Tualatin, OR 97062 **800.275.4899** 

Fax 503.612.2383 **cui**.com techsupport@cui.com

This device complies with part 15 of the FCC Rules. Operation is subject to the following two conditions:

- (1) This device may not cause harmful interference, and
- (2) this device must accept any interference received, including interference that may cause undesired operation.

CUI offers a one (1) year limited warranty. Complete warranty information is listed on our website.

CUI reserves the right to make changes to the product at any time without notice. Information provided by CUI is believed to be accurate and reliable. However, no responsibility is assumed by CUI for its use, nor for any infringements of patents or other rights of third parties which may result from its use.

CUI products are not authorized or warranted for use as critical components in equipment that requires an extremely high level of reliability. A critical component is any component of a life support device or system whose failure to perform can be reasonably expected to cause the failure of the life support device or system, or to affect its safety or effectiveness.