

Green Products

MBRF10150 SCHOTTKY RECTIFIER

Applications:

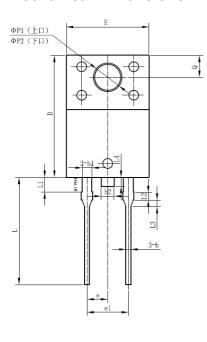
- Switching power supply
- **Converters**
- Free-Wheeling diodes
- **Reverse battery protection**
- Center tap configuration

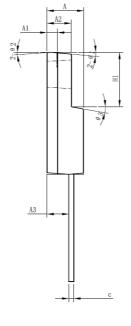
Features:

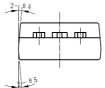
- 175°C T_J operation
- Center tap configuration
- Low forward voltage drop
- High purity, high temperature epoxy encapsulation for enhanced mechanical strength and moisture resistance
- **High frequency operation**
- Guard ring for enhanced ruggedness and long term reliability
- This is a Pb Free Device
- All SMC parts are traceable to the wafer lot
- Additional testing can be offered upon request

1. Cathode 2. Anode

Mechanical Dimensions: In mm







| SYMBOL | MIN. | TYP. | MAX. | |
|----------------|-------|----------------------|---------------------------------------|--|
| Α | 4.30 | 4.50 | 4.70 | |
| A1 A2 A3 | 1.10 | 1.30 | 1.50 | |
| A2 | 2.80 | 3.00 | 3.20 | |
| A3 | 2.50 | 3.00 2.70 0.60 | 3.20 2.90 0.75 1.35 | |
| b | 0.50 | 0.60 | 0.75 | |
| b1 | 1.10 | 1.20 | 1.35 | |
| b2 | 1.50 | 1.60 | 1.75 | |
| С | 0.55 | 0.60 | 0.75 | |
| C D E | 14.80 | 15.00 | 15.20 | |
| Е | 9.96 | 10.16 | 10.36 | |
| е | - | 2.55 | - | |
| e1 | - | 5.10 | - | |
| H1 | 6.50 | 6.70 | 6.90 | |
| L | 12.70 | 13.20 | 13.70 | |
| L1 | 1.60 | 1.80 | 13.70 2.00 1.20 1.00 1.50 | |
| L2 | 0.80 | 1.00 | 1.20 | |
| L2 L3 L4 | 0.60 | 1.00 0.80 | 1.00 | |
| L4 | - | 1.10 | 1.50 | |
| ΦP1(上口) | 3.30 | 3.50 | 3.70 | |
| ΦP2(下口) | 2.99 | 3.19 | 3.39 | |
| Q | 2.50 | 2.70 | 2.90 | |
| Θ1 | | 5° | | |
| Θ2 Θ3 | | 4° 10° | | |
| Θ3 | | 10° | | |
| Θ4 | | 5° | | |
| Θ5 | | 5° | | |

ITO-220AC(HD)

[•] Weigi Street, Airport Development Zone, Jiangning District, Nanjing, China 211113 🗏 (86) 25-87123907 •

[•] FAX (86) 25-87123900 • World Wide Web Site - http://www.sangdest.com.cn • E-Mail Address - sales@ sangdest.com.cn •



Green Products

Marking Diagram:



Where XXXXX is YYWWL

MBR = Device Type F = Package type 10 = Forward Current (10A)

150 = Forward Current (10A) 150 = Reverse Voltage (150V)

 SSG
 = SSG

 YY
 = Year

 WW
 = Week

 L
 = Lot Number

Cautions: Molding resin

Epoxy resin UL:94V-0

Ordering Information:

| Device | Package | Shipping |
|-----------|------------------------|--------------|
| MBRF10150 | ITO-220AC (Pb-Free) | 50pcs / tube |

For information on tape and reel specifications, including part orientation and tape sizes, please refer to our Tape and Reel Packaging Specification.

Maximum Ratings:

| Characteristics | Symbol | Condition | Max. | Units |
|---|--------------------|---|------|-------|
| Peak Inverse Voltage | V_{RWM} | - | 150 | V |
| Max. Average Forward Current | I _{F(AV)} | 50% duty cycle @T _C =155℃, rectangular wave form | 10 | А |
| Max. Peak One Cycle Non-Repetitive Surge Current | I _{FSM} | 8.3 ms, half Sine pulse | 138 | Α |

[•] Weiqi Street, Airport Development Zone, Jiangning District, Nanjing, China 211113 📱 (86) 25-87123907 •

[•] FAX (86) 25-87123900 • World Wide Web Site - http://www.sangdest.com.cn • E-Mail Address - sales@ sangdest.com.cn •



Green Products

Electrical Characteristics:

| Characteristics | Symbol | Condition | Max. | Units |
|--------------------------------------|-----------------|---|--------|-------|
| Max. Forward Voltage Drop* | V_{F1} | @ 10A, Pulse, T _J = 25 °C | 1.10 | V |
| | V_{F2} | @ 10 A, Pulse, T _J = 125 °C | 0.86 | V |
| Max. Reverse Current at DC condition | I _{R1} | $@V_R = \text{rated } V_R$ $T_J = 25 ^{\circ}C$ | 1.0 | mA |
| Max. Reverse Current * | I _{R2} | $@V_R = \text{rated } V_R$ $T_J = 125 ^{\circ}\text{C}$ | 7.0 | mA |
| Non-Repetitive Avalanche Energy | Eas | T _J = 25 ° C, I _A S = 2 A, L = 1mH | 2 | mJ |
| Max. Junction Capacitance | Ст | $@V_R = 5V, T_C = 25 ^{\circ}C$ $f_{SIG} = 1MHz$ | 200 | pF |
| Typical Series Inductance (per leg) | L _S | Measured lead to lead 5 mm from package body | 8.0 | nH |
| Max. Voltage Rate of Change | dv/dt | - | 10,000 | V/μs |

^{*} Pulse Width < 300µs, Duty Cycle <2%

Thermal-Mechanical Specifications:

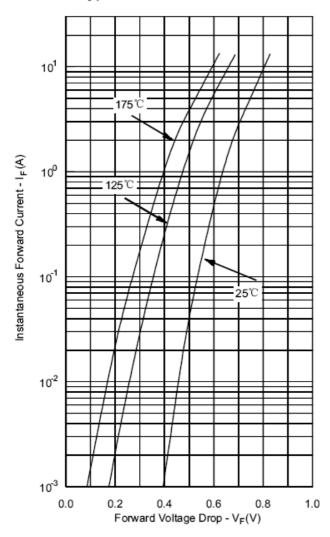
| Characteristics | Symbol | Condition | Specification | Units |
|---|-----------------|--------------|---------------|-------|
| Max. Junction Temperature | T_J | - | -55 to +175 | °C |
| Max. Storage Temperature | T_{stg} | - | -55 to +175 | °C |
| Maximum Thermal Resistance Junction to Case (per leg) | $R_{\theta JC}$ | DC operation | 3.5 | °C/W |
| Approximate Weight | wt | - | 1.6 | g |
| Case Style | | ITO-220AC | | |

[•] Weiqi Street, Airport Development Zone, Jiangning District, Nanjing, China 211113 📱 (86) 25-87123907 •

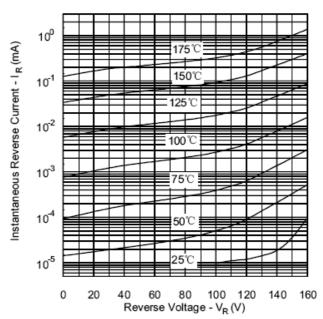
[•] FAX (86) 25-87123900 • World Wide Web Site - http://www.sangdest.com.cn • E-Mail Address - sales@ sangdest.com.cn •

Green Products

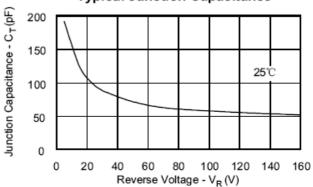
Typical Forward Characteristics



Typical Reverse Characteristics



Typical Junction Capacitance



[•] Weiqi Street, Airport Development Zone, Jiangning District, Nanjing, China 211113 🗏 (86) 25-87123907 •

[•] FAX (86) 25-87123900 • World Wide Web Site - http://www.sangdest.com.cn • E-Mail Address - sales@ sangdest.com.cn •



MBRF10150

Technical Data Data Sheet N0638, Rev. A **Green Products**

DISCLAIMER:

- 1- The information given herein, including the specifications and dimensions, is subject to change without prior notice to improve product characteristics. Before ordering, purchasers are advised to contact the SMC Sangdest Microelectronics (Nanjing) Co., Ltd sales department for the latest version of the datasheet(s).
- 2- In cases where extremely high reliability is required (such as use in nuclear power control, aerospace and aviation, traffic equipment, medical equipment, and safety equipment), safety should be ensured by using semiconductor devices that feature assured safety or by means of users' fail-safe precautions or other arrangement.
 3- In no event shall SMC Sangdest Microelectronics (Nanjing) Co., Ltd be liable for any damages that may result from an accident or any
- 3- In no event shall SMC Sangdest Microelectronics (Nanjing) Co., Ltd be liable for any damages that may result from an accident or any other cause during operation of the user's units according to the datasheet(s). SMC Sangdest Microelectronics (Nanjing) Co., Ltd assumes no responsibility for any intellectual property claims or any other problems that may result from applications of information, products or circuits described in the datasheets.
- 4- In no event shall SMC Sangdest Microelectronics (Nanjing) Co., Ltd be liable for any failure in a semiconductor device or any secondary damage resulting from use at a value exceeding the absolute maximum rating.
- 5- No license is granted by the datasheet(s) under any patents or other rights of any third party or SMC Sangdest Microelectronics (Nanjing) Co., Ltd.
- 6- The datasheet(s) may not be reproduced or duplicated, in any form, in whole or part, without the expressed written permission of SMC Sangdest Microelectronics (Nanjing) Co., Ltd.
- 7- The products (technologies) described in the datasheet(s) are not to be provided to any party whose purpose in their application will hinder maintenance of international peace and safety nor are they to be applied to that purpose by their direct purchasers or any third party. When exporting these products (technologies), the necessary procedures are to be taken in accordance with related laws and regulations..