
0.8 mm, Vertical, Surfacemount, 3 mm to 8 mm Stack Height

P08 Series



- 0.8 mm pitch connector system
- Mated heights available from 3 mm to 8 mm
- Surface mount design
- Locking mechanism with audible click when fullymated
- Tape and reel with suction covers available for automated assembly placement
- RoHS Compliant. See the Regulatory Information Appendix (RIA) in the "RoHS compliance" section of www.3Mconnectors.com for compliance information (RIA E1 & C1 apply)

Date Modified: July 6, 2012

TS-1096-F Sheet 1 of 2

Physical

Insulation

Material: High Temp Thermo Plastic

Flammability: UL 94V-0

Color: Natural

Contact:

Material: Copper Alloy

Plating:

Underplating: 50μ " [1.25 μ m] Nickel Wiping Area: 8μ " [0.20 μ m] Gold

Solder Tails: Gold Flash

Mating Compatibility: P08 Series Sockets. TS-1150

Electrical

Current Rating: 0.5 AVoltage Rating: $60 \text{ V}_{AC/DC}$

Insulation Resistance: $10^3 M\Omega \text{ min. at } 500 \text{ V}_{DC}$ **Withstanding Voltage:** 250 V_{AC} for 1 minute

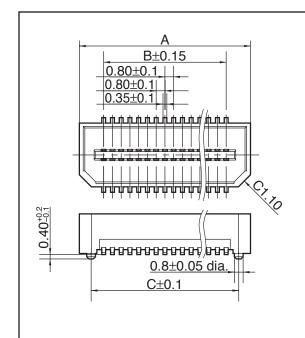
Environmental

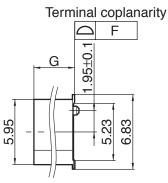
Temperature Rating: -55°C to +85°C

Process Rating: 260°C (profile per J-STD-020)

Moisture Sensitivity Level: MSL 1 (per J-STD-020)

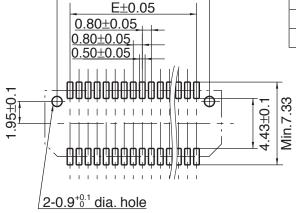
0.8 mm, Vertical, Surfacemount, 3 mm to 8 mm Stack Height





Dimensions

No of Contacts	Α	В	С	D	Е	F			
16	10.05	5.6	7.9	7.9	5.6	0.1			
20	11.65	7.2	9.5	9.5	7.2	0.1			
24	13.25	8.8	11.1	11.1	8.8	0.1			
26	14.05	9.6	11.9	11.9	9.6	0.1			
30	15.65	11.2	13.5	13.5	11.2	0.1			
40	19.65	15.2	17.5	17.5	15.2	0.1			
50	25.85	19.2	21.5	21.5	19.2	0.15			
60	29.85	23.2	25.5	25.5	23.2	0.15			
80	37.85	31.2	33.5	33.5	31.2	0.15			
100	45.85	39.2	41.5	41.5	39.2	0.15			



D±0.05

Stacking Matrix							
		Stack Height When Mated To:					
Plug Type	Dim G	A Skt	B Skt				
Α	2.72	3	6				
В	3.72	4	7				
С	4.72	5	8				

Not Available:

16 Contact: B Socket & C Plug (5, 6, 7, and 8mm)

24 Contact: B Plug (4 and 7mm)

(inch)							
Tolerance Unless Noted							
	.0	.00	.000				
mm	±.3	±.3					
() Dimensions used for							

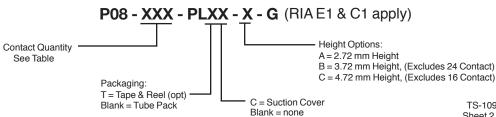
mm

Reference Only

TS-1096-F

Sheet 2 of 2

Ordering Information



3M is a trademark of 3M Company. For technical, sales or ordering information call 800-225-5373

Important Notice All statements, technical information, and recommendations related to 3M's products are based on information believed to be reliable, but the accuracy or completeness is not guaranteed. Before using this product, you must evaluate it and determine if it is suitable for your intended application. You assume all risks and liability associated with such use. Any statements related to the product which are not contained in 3M's current publications, or any contrary statements contained on your purchase order shall have no force or effect unless expressly agreed upon, in writing, by an authorized officer of 3M. Warranty; Limited Remedy; Limited Liability. This product will be free from defects in material and manufacture for a period of one (1) year from the time of purchase. 3M MAKES NO OTHER WARRANTIES INCLUDING, BUT NOT LIMITED 10, ANY IMPLIED WARRANTY OF MERCHANTABILITY OR FITNESS FOR A PARTICULAR PURPOSE. If this product is defective within the

warranty period stated above, your exclusive remedy shall be, at 3M's option, to replace or repair the 3M product or refund the purchase price of the 3M product. Except where prohibited by law, 3M will not be liable for any indirect, special, incidental or consequential loss or damage arising from this 3M product, regardless of

3M is a trademark of 3M Company.

Please recycle. Printed in USA.

RIA-2217B-E

© 3M 2012. All rights reserved.

the legal theory asserted.

6801 River Place Blvd. Austin, TX 78726-9000

www.3Mconnectors.com

U.S.A. 1-800-225-5373

3M Electronics Solutions Division