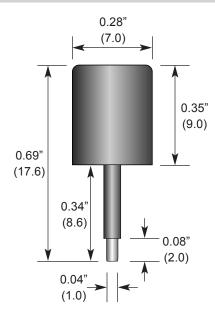
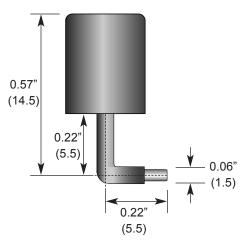


# **ANT-2.4-JJB-xx DATA SHEET**

#### Product Dimensions





### Description



The JJB Series packs near the performance of a conventional monopole into an incredibly compact quarter-inch (7mm) diameter package. These antennas are ideal for any OEM application requiring a compact, cosmetically attractive, low-cost antenna solution. The antenna features a through-hole feedline that can attach directly to a user's PCB. Internal or external mounting is possible.

### 

- Very low cost
- Ultra-compact package
- Easily concealed internally
- Good for internal or external mounting
- Excellent performance
- Omnidirectional pattern
- Use with plastic\* enclosures
  - \* Requires proximity ground plane

#### Electrical Specifications

Center Freq. 2.45GHz Recmd. Oper. Freq. 2425-2475MHz Wavelength 1/4-wave

**VSWR** ≤2.0 typ. at center

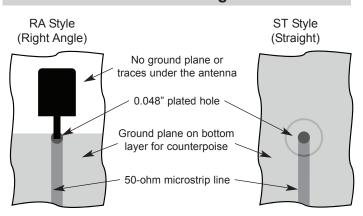
50 ohms Impedance Direct solder Connection

RA electrical specifications and plots measured on a 1.50" x 3.30" ground plane ST electrical specifications and plots measured on a 3.50" x 3.50" ground plane

## Ordering Information

- · ANT-2.4-JJB-RA (Right Angle)
- ANT-2.4-JJB-ST (Straight)

#### Recommended Mounting



## ✓ VSWR Graph

