

Green Products

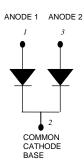
MBR60100WT SCHOTTKY RECTIFIER

Applications:

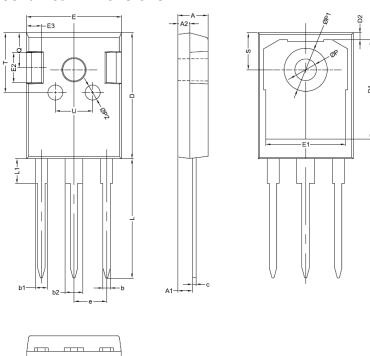
- Switching power supply
- Converters
- Free-Wheeling diodes
- Reverse battery protection

Features:

- 150 °C T_J operation
- Center tap TO-247AD package
- Low forward voltage drop
- High purity, high temperature epoxy encapsulation for enhanced mechanical strength and moisture resistance
- High frequency operation
- Guard ring for enhanced ruggedness and long term reliability
- This is a Pb Free Device
- All SMC parts are traceable to the wafer lot
- Additional testing can be offered upon request



Mechanical Dimensions: In mm



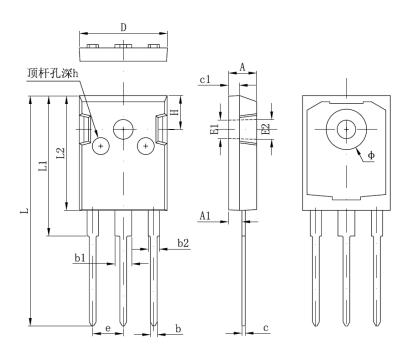
SYMBOL	MIN.	TYP.	MAX.
Α	4.80	5.00	5.20
A1	2.21	2.41	2.61
A1 A2	1.90	2.00	2.10
b b1	1.10	1.20	1.35
b1		2.00	
b2		3.00	
С	0.55	0.60	0.75
D	20.80	21.00	21.20
D1 D2 E		16.55	
D2		1.20	
Ш	15.60	15.80	16.00
E1		13.30	
E2		5.00	
E3		2.50	
е		5.44	
L	19.42	19.92	20.42
L1		4.13	
Р	3.50	3.60	3.70
P1			7.40
P2		2.50	
P2 Q S		5.80	
S	6.05	6.15	6.25
		10.00	
J		6.20	

OPTION 1(HD)

- China Germany Korea Singapore United States
 - http://www.smc-diodes.com sales@ smc-diodes.com •



Green Products



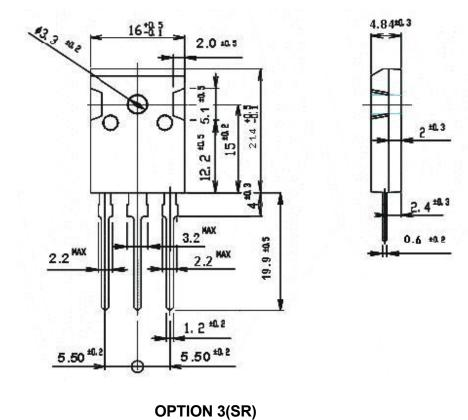
Symbol	Dimensions	In Millimeters	Dimensions In Inches		
	Min	Max	Min	Max	
Α	4.850	5.150	0.191	0.200	
A1	2.200	2.600	0.087	0.102	
b	1.000	1.400	0.039	0.055	
b1	2.800	3.200	0.110	0.126	
b2	1.800	2.200	0.071	0.087	
С	0.500	0.700	0.020	0.028	
c1	1.900	2.100	0.075	0.083	
D	15.450	15.750	0.608	0.620	
E1	3.500 REF		0.138 REF		
E2	3.600 REF		0.142 REF		
L	40.900	41.300	1.610	1.626	
L1	24.800	25.100	0.976	0.988	
L2	20.300	20.600	0.799	0.811	
Φ	7.100	7.300	0.280	0.287	
е	5.450 TYP		0.21	TYP	
Н	5.980 REF		0.235 REF		
h	0.000	0.300	0.000	0.012	

OPTION 2(CJ)

[•] China - Germany - Korea - Singapore - United States • http://www.smc-diodes.com - sales@ smc-diodes.com •



Green Products




TO-247AD





Green Products

Marking Diagram:



Where XXXXX is YYWWL

MBR = Device Type

60 = Forward Current (60A) 100 = Reverse Voltage (100V)

WT = Configuration

SSG = SSG YY = Year WW = Week L = Lot Number

Cautions: Molding resin

Epoxy resin UL:94V-0

Ordering Information:

Device	Package	Shipping	
MBR60100WT	TO-247AD (Pb-Free)	30pcs/ tube	

For information on tape and reel specifications, including part orientation and tape sizes, please refer to our Tape and Reel Packaging Specification.

Maximum Ratings:

Characteristics	Symbol	Condition	Max.	Units
Peak Repetitive Reverse Voltage Working Peak Reverse Voltage DC Blocking Voltage	$egin{array}{c} V_{RRM} \ V_{RWM} \ V_{R} \end{array}$	-	100	V
Average Forward Current(per device)	I _{F(AV)}	50% duty cycle @T _C = 135°C, rectangular wave form	60	Α
Peak One Cycle Non-Repetitive Surge Current (per leg)	I _{FSM}	8.3 ms, half Sine pulse	280	А

[•] http://www.smc-diodes.com - sales@ smc-diodes.com •

MBR60100WT



Technical Data Data Sheet N0207, Rev. A Green Products

Electrical Characteristics:

Characteristics	Symbol	Condition	Max.	Units
Forward Voltage Drop (per leg) *	V_{F1}	@ 30 A, Pulse, T _J = 25 °C	0.90	V
	V_{F2}	@ 30 A, Pulse, T _J = 125 °C	0.81	V
Reverse Current (per leg) *	I _{R1}	$@V_R = \text{rated } V_R$ $T_J = 25 ^{\circ}\text{C}$	1.0	mA
	I _{R2}	$@V_R = \text{rated } V_R$ $T_J = 125 ^{\circ}\text{C}$	20	mA
Junction Capacitance (per leg)	Ст	$@V_R = 5V, T_C = 25 \text{ °C}$ $f_{SIG} = 1MHz$	800	pF
Voltage Rate of Change	dv/dt	-	10,000	V/µs

^{*} Pulse Width < 300µs, Duty Cycle <2%

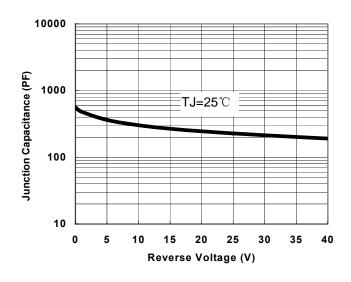
Thermal-Mechanical Specifications:

Characteristics	Symbol	Condition	Specification	Units
Junction Temperature Range	T_J	-	-55 to +150	°C
Storage Temperature Range	T _{stg}	-	-55 to +150	°C
Maximum Thermal Resistance Junction to Case	$R_{ heta JC}$	DC operation	2.0	°C/W
Maximum Thermal Resistance, Case to Heat Sink	$R_{ heta JA}$	DC operation	50	°C/W
Maximum Thermal Resistance, Case to Heat Sink	$R_{ heta CS}$	Mounting surface, smooth and greased	0.50	°C/W
Approximate Weight	wt	-	6.7	g
Case Style		TO-247AD	·	

[•] http://www.smc-diodes.com - sales@ smc-diodes.com •



Green Products



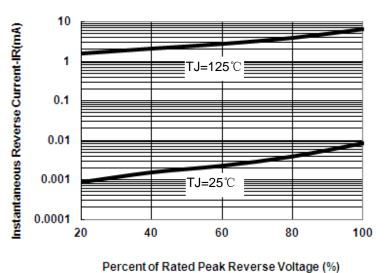


Fig.1-Typical Junction Capacitance

Fig.2-Typical Reverse Characteristics

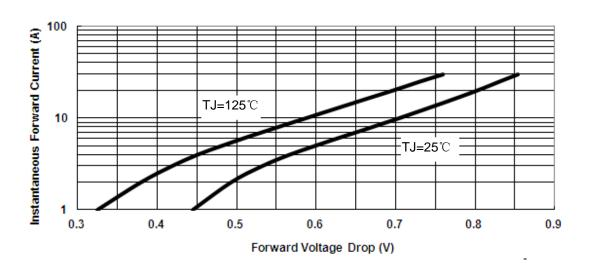


Fig.3-Typical Instantaneous Forward Voltage Characteristics

[•] China - Germany - Korea - Singapore - United States •

[•] http://www.smc-diodes.com - sales@ smc-diodes.com •





Green Products

DISCLAIMER:

- 1- The information given herein, including the specifications and dimensions, is subject to change without prior notice to improve product characteristics. Before ordering, purchasers are advised to contact the SMC Sangdest Microelectronics (Nanjing) Co., Ltd sales department for the latest version of the datasheet(s).
- 2- In cases where extremely high reliability is required (such as use in nuclear power control, aerospace and aviation, traffic equipment, medical equipment, and safety equipment), safety should be ensured by using semiconductor devices that feature assured safety or by means of users' fail-safe precautions or other arrangement.
- 3- In no event shall SMC Sangdest Microelectronics (Nanjing) Co., Ltd be liable for any damages that may result from an accident or any other cause during operation of the user's units according to the datasheet(s). SMC Sangdest Microelectronics (Nanjing) Co., Ltd assumes no responsibility for any intellectual property claims or any other problems that may result from applications of information, products or circuits described in the datasheets.
- . 4- In no event shall SMC Sangdest Microelectronics (Nanjing) Co., Ltd be liable for any failure in a semiconductor device or any secondary damage resulting from use at a value exceeding the absolute maximum rating.
- 5- No license is granted by the datasheet(s) under any patents or other rights of any third party or SMC Sangdest Microelectronics (Nanjing) Co., Ltd.
- 6- The datasheet(s) may not be reproduced or duplicated, in any form, in whole or part, without the expressed written permission of SMC Sangdest Microelectronics (Nanjing) Co., Ltd.
- 7- The products (technologies) described in the datasheet(s) are not to be provided to any party whose purpose in their application will hinder maintenance of international peace and safety nor are they to be applied to that purpose by their direct purchasers or any third party. When exporting these products (technologies), the necessary procedures are to be taken in accordance with related laws and regulations..