MAMXSS0011



MMIC Medium Level Mixer 800 - 1000 MHz

Rev. V3

Features

- Low Conversion Loss
- 1 dB Compression: +21 dBm
- LO Drive Level: +11 to +23 dBm
- DC 100 MHz IF Bandwidth
- Lead-Free SOIC-8 Package
- 100% Matte Tin Plating over Copper
- Halogen-Free "Green" Mold Compound
- 260°C Reflow Compatible
- RoHS* Compliant Version of MD54-0004

Description

M/A-COM's MAMXSS0011 is a passive mixer that achieves the performance of a double balanced diode mixer in a lead-free surface mount plastic SOIC-8 package. The MAMXSS0011 is ideally suited for use where high level RF signals and very wide dynamic range are required.

Typical applications include frequency up/down conversion, modulation, demodulation in systems such as cellular receivers and transmitters and 900 MHz ISM band applications.

The MAMXSS0011 uses FETs as mixing elements to achieve very wide dynamic range in a low cost plastic package. The mixer operates with LO drive levels of +11 dBm to +23 dBm. DC bias is not required.

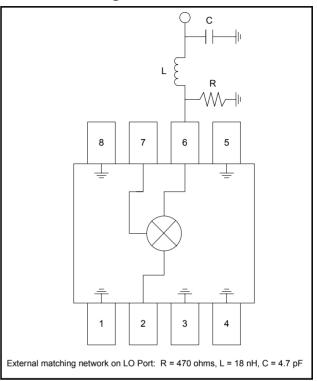
M/A-COM's MAMXSS0011 is fabricated using a mature 1-micron GaAs process. The process features full IC passivation for increased performance and reliability.

Ordering Information ¹

Part Number	Package
MAMXSS0011	Bulk Packaging
MAMXSS0011TR	1000 piece reel
MAMXSS0011SMB	Designer's Kit

1. Reference Application Note M513 for reel size information.

Functional Diagram



Pin Configuration

Pin No.	Function	Pin No.	Function
1	Ground	5	Ground
2	RF Port	6	LO Port
3	Ground	7	IF Port
4	4 Ground		Ground

^{*} Restrictions on Hazardous Substances, European Union Directive 2002/95/EC.



MMIC Medium Level Mixer 800 - 1000 MHz

Rev. V3

Electrical Specifications:

Test Conditions: RF = 900 MHz (-10 dBm), LO = 840 MHz (13 dBm), IF = 60 MHz, T_A = +25°C

Parameter	Test Conditions	Units	Min	Тур	Max
Conversion Loss	-	dB	_	7.5	9.5
Isolation	LO to RF LO to IF RF to IF	dB dB dB	_ _ _	38 22 12	_ _ _
VSWR	LO Port RF Port IF Port	RF Port Ratio —		2.5:1 2.0:1 2.0:1	_ _ _
Input 1 dB Compression	RF Freq. = 900 MHz, LO = +13 dBm	Freq. = 900 MHz, LO = +13 dBm		+21	
Two-Tone IM Ratio ²	Two tones at –10 dBm each, Tone spacing 100 kHz, IF = 60 MHz		45	60	_

^{2.} IMR vs RF drive level can be calculated by the formula: IMR = 45 - (1.5 x P IN)

Absolute Maximum Ratings 3,4

Parameter	Absolute Maximum		
RF Input Power⁵	+22 dBm		
LO Drive Power ⁵	+23 dBm		
Operating Temperature	-40°C to +85°C		
Storage Temperature	-65°C to +150°C		

- 3. Exceeding any one or combination of these limits may cause permanent damage to this device.
- M/A-COM does not recommend sustained operation near these survivability limits.
- Total combined power for RF and LO ports should not exceed +23 dBm.

Handling Procedures

Please observe the following precautions to avoid damage:

Static Sensitivity

Gallium Arsenide Integrated Circuits are sensitive to electrostatic discharge (ESD) and can be damaged by static electricity. Proper ESD control techniques should be used when handling these devices.

Spurious Table

	Harmonic of RF					
		0x	1x	2x	3x	4x
Ha	0x	X X	4.7 4.8	65.1 61.3	71.5 61.9	72.1 62.3
momi	1x	-2.2 -12.2	0	61.4 63.3	71.3 61.8	71.1 61.9
Harmonic of LO	2x	2.9 -7.1	23.7 23.8	72.8 64.7	72.9 63.3	71.9 61.9
0	3x	2.2 -7.7	34.2 34.1	59.8 63.8	67.3 64.5	73 63
	4x	8.9 -1.1	40.1 39.9	70.1 61.6	69.9 63.9	73.4 64.4

The spurious table shows the spurious signals resulting from the mixing of the RF and LO input signals, assuming down conversion. Mixing products are indicated by the number of dB below the conversion loss. The lower frequency mixing term is shown for two different RF input levels. The top number is for an RF input power of -5 dBm, the lower number is for -15 dBm.

 $|\text{mF}_{\text{RF}}$ - nF_{LO} |, RF = -5 dBm $|\text{mF}_{\text{RF}}$ - nF_{LO} |, RF = -15 dBm RF Frequency = 900 MHz LO Frequency = 840 MHz

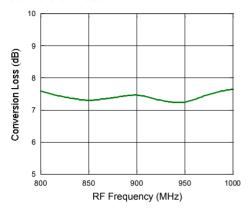


MMIC Medium Level Mixer 800 - 1000 MHz

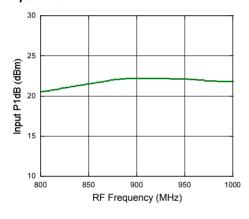
Rev. V3

Typical Performance Curves

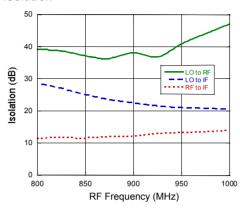
Conversion Loss



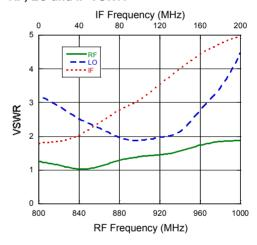
Input P1dB



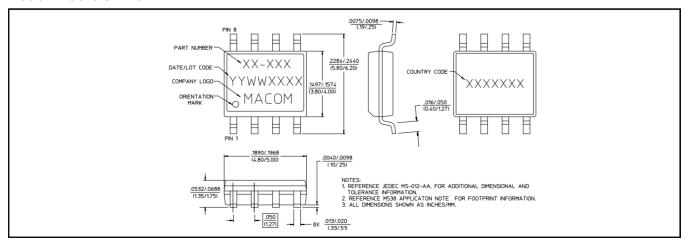
Isolation



RF, LO and IF VSWR



Lead-Free SOIC-8[†]



[†] Reference Application Note M538 for lead-free solder reflow recommendations.

MAMXSS0011



MMIC Medium Level Mixer 800 - 1000 MHz

Rev. V3

M/A-COM Technology Solutions Inc. All rights reserved.

Information in this document is provided in connection with M/A-COM Technology Solutions Inc ("MACOM") products. These materials are provided by MACOM as a service to its customers and may be used for informational purposes only. Except as provided in MACOM's Terms and Conditions of Sale for such products or in any separate agreement related to this document, MACOM assumes no liability whatsoever. MACOM assumes no responsibility for errors or omissions in these materials. MACOM may make changes to specifications and product descriptions at any time, without notice. MACOM makes no commitment to update the information and shall have no responsibility whatsoever for conflicts or incompatibilities arising from future changes to its specifications and product descriptions. No license, express or implied, by estoppels or otherwise, to any intellectual property rights is granted by this document.

THESE MATERIALS ARE PROVIDED "AS IS" WITHOUT WARRANTY OF ANY KIND, EITHER EXPRESS OR IMPLIED, RELATING TO SALE AND/OR USE OF MACOM PRODUCTS INCLUDING LIABILITY OR WARRANTIES RELATING TO FITNESS FOR A PARTICULAR PURPOSE, CONSEQUENTIAL OR INCIDENTAL DAMAGES, MERCHANTABILITY, OR INFRINGEMENT OF ANY PATENT, COPYRIGHT OR OTHER INTELLECTUAL PROPERTY RIGHT. MACOM FURTHER DOES NOT WARRANT THE ACCURACY OR COMPLETENESS OF THE INFORMATION, TEXT, GRAPHICS OR OTHER ITEMS CONTAINED WITHIN THESE MATERIALS. MACOM SHALL NOT BE LIABLE FOR ANY SPECIAL, INDIRECT, INCIDENTAL, OR CONSEQUENTIAL DAMAGES, INCLUDING WITHOUT LIMITATION, LOST REVENUES OR LOST PROFITS, WHICH MAY RESULT FROM THE USE OF THESE MATERIALS.

MACOM products are not intended for use in medical, lifesaving or life sustaining applications. MACOM customers using or selling MACOM products for use in such applications do so at their own risk and agree to fully indemnify MACOM for any damages resulting from such improper use or sale.