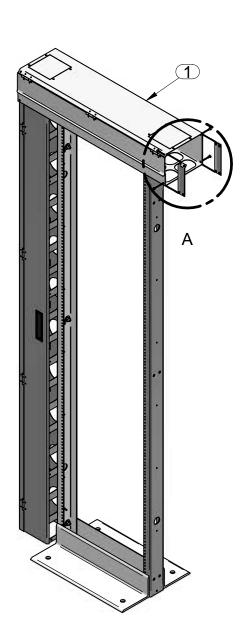
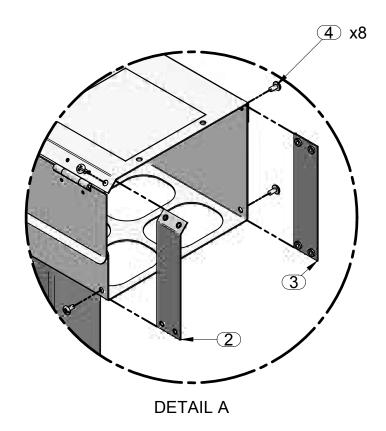
RRTMJK-SERIES

ASSEMBLY INSTRUCTIONS FOR JOINING KIT INSTALLATION

BUL10282 REV. A

PAGE 1 OF 1










RRTMJK REAR

PARTS LIST		
ITEM No.	DESCRIPTION	QTY
1	TOP CABLE MANAGER	1
2	RRTMJK FRONT	1
3	RRTMJK REAR	1
4	SCREW 10-32 X 3/8	8



ASSEMBLY INSTRUCTIONS:

A) Line up mounting holes on the top cable manager with the holes on item #2 and item #3. (Detail A)

