

**Green Products** 

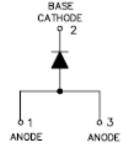
## SDURD1060B ULTRAFAST PLASTIC RECTIFIER

### **Applications:**

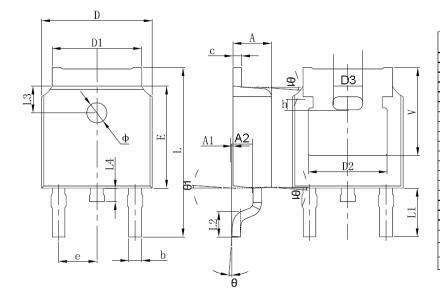
- Antiparallel diode for high frequency switching devices
- Anti saturation diode
- Snubber diode
- Free wheeling diode in converters and motor control circuits
- Rectifiers in switch mode power supplies (SMPS)
- · Inductive heating and melting
- Uninterruptible power supplies (UPS)
- Ultrasonic cleaners and welders

### Features:

- Fully Molded Isolation
- Ultra-Fast Recovery
- Low Forward Voltage Drop
- High Surge Capability
- This is a Pb Free Device
- All SMC parts are traceable to the wafer lot
- Additional testing can be offered upon request



### Mechanical Dimensions: In mm /Inches



Symbol	Dimensions in Millimeters		Dimensions in inches	
	Min.	Max.	Min.	Max.
Α	2.200	2.380	0.087	0.094
A10.000	0.000	0.100	0.000	0.004
b	0.710	0.810	0.028	0.032
С	0.460	0.560	0.018	0.022
D	6.500	6.700	0.256	0.264
D1	5.130	5.460	0.202	0.215
D2	4.830 REF.		0.190 REF.	
Е	6.000	6.200	0.236	0.244
e	2.186	2.386	0.086	0.094
L	9.800	10.400	0.386	0.409
L1	2.900 REF.		0.114 REF.	
L2	1.400	1.700	0.055	0.067
L3	1.600 REF.		0.063 REF.	
L4	0.600	1.000	0.024	0.039
Φ	1.100	1.300	0.043	0.051
θ	0°	8°	0°	8°
A2	0.910	1.110	0.036	0.044
V	5.350 REF.		0.211 REF.	
D3	1.778REF.		0.070REF.	
h	0.762REF.		0.030REF.	
θ1	7°		7°	

## **DPAK**

- China Germany Korea Singapore United States
  - http://www.smc-diodes.com sales@ smc-diodes.com •

## SDURD1060B



Technical Data Data Sheet N1592, Rev. B **Green Products** 

## **Marking Diagram:**



Where XXXXX is YYWWL

SDUR = Device Type
D = Package type
10 = Forward Current (10A)
60 = Reverse Voltage (600V)

B = B SSG = SSG YY = Year WW = Week L = Lot Number

Cautions: Molding resin

Epoxy resin UL:94V-0

## **Ordering Information:**

Device	Package	Shipping
SDURD1060B	DPAK (Pb-Free)	2500pcs / reel

For information on tape and reel specifications, including part orientation and tape sizes, please refer to our Tape and Reel Packaging Specification.

## **Maximum Ratings:**

Characteristics	Symbol	Condition	Max.	Units
Peak Repetitive Reverse Voltage Working Peak Reverse Voltage DC Blocking Voltage	$egin{array}{c} egin{array}{c} \egin{array}{c} \egin{array}{c} \egin{array}{c} \egin{array}$	-	600	V
Average Forward Current	I <sub>F(AV)</sub>	50% duty cycle @TC =100℃ rectangular wave form	10	Α
Peak One Cycle Non-Repetitive Surge Current	I <sub>FSM</sub>	8.3 ms, half Sine pulse	70	А

<sup>•</sup> http://www.smc-diodes.com - sales@ smc-diodes.com •





**Green Products** 

## **Electrical Characteristics:**

Characteristics	Symbol	Condition	Max.	Units
Forward Voltage Drop*	$V_{F1}$	@ 10A, Pulse, T <sub>J</sub> = 25℃	2.5	V
Reverse Current*	I <sub>R1</sub>	@V <sub>R</sub> = rated VR T <sub>J</sub> = 25℃	50	μА
	I <sub>R2</sub>	$@V_R = \text{rated VR}$ $T_J = 125^{\circ}C$	500	μА
Reverse Recovery Time	t <sub>rr</sub>	@ $I_F$ =500mA, $I_R$ =1A, $I_m$ =250mA, $T_J$ = 25° $\mathbb{C}$	25	ns
Reverse Recovery Time	t <sub>rr</sub>	@ $I_F$ =1A, $V_R$ = 30 V, $dI_F/dt$ = 100 A/ $\mu$ s, $T_J$ = 25 °C	35	ns

<sup>\*</sup> Pulse width < 300  $\mu$ s, duty cycle < 2%

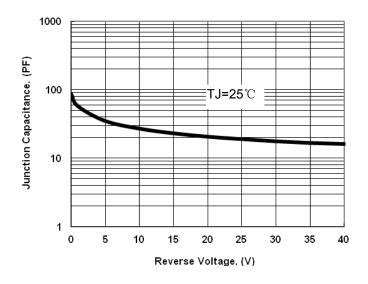
# **Thermal-Mechanical Specifications:**

Characteristics	Symbol	Condition	Specification	Units
Junction Temperature	$T_J$	-	-55 to +150	$^{\circ}$
Storage Temperature	T <sub>stg</sub>	-	-55 to +150	$^{\circ}$
Maximum Thermal	$R_{ heta JC}$	DC operation	2.5	K/W
Resistance Junction to Case				
Approximate Weight	wt	-	0.39	g
Case Style		DPAK		

<sup>•</sup> http://www.smc-diodes.com - sales@ smc-diodes.com •



**Green Products** 



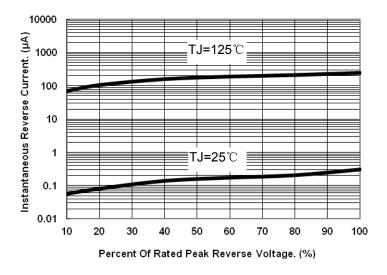


Fig.1-Typical Junction Capacitance

Fig.2-Typical Reverse Characteristics

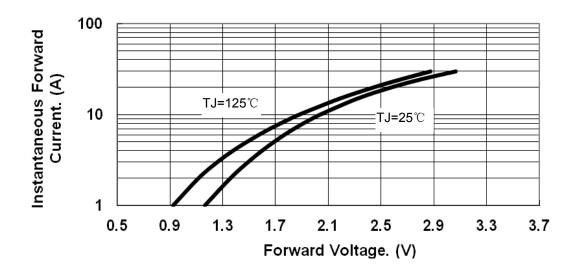


Fig.3-Typical Instantaneous Forward Voltage Characteristics

<sup>•</sup> China - Germany - Korea - Singapore - United States •

<sup>•</sup> http://www.smc-diodes.com - sales@ smc-diodes.com •





#### Green Products

#### DISCLAIMER:

- 1- The information given herein, including the specifications and dimensions, is subject to change without prior notice to improve product characteristics. Before ordering, purchasers are advised to contact the SMC Sangdest Microelectronics (Nanjing) Co., Ltd sales department for the latest version of the datasheet(s).
- 2- In cases where extremely high reliability is required (such as use in nuclear power control, aerospace and aviation, traffic equipment, medical equipment, and safety equipment), safety should be ensured by using semiconductor devices that feature assured safety or by means of users' fail-safe precautions or other arrangement.
- 3- In no event shall SMC Sangdest Microelectronics (Nanjing) Co., Ltd be liable for any damages that may result from an accident or any other cause during operation of the user's units according to the datasheet(s). SMC Sangdest Microelectronics (Nanjing) Co., Ltd assumes no responsibility for any intellectual property claims or any other problems that may result from applications of information, products or circuits described in the datasheets.
- 4- In no event shall SMC Sangdest Microelectronics (Nanjing) Co., Ltd be liable for any failure in a semiconductor device or any secondary damage resulting from use at a value exceeding the absolute maximum rating.
- 5- No license is granted by the datasheet(s) under any patents or other rights of any third party or SMC Sangdest Microelectronics (Nanjing) Co., Ltd.
- 6- The datasheet(s) may not be reproduced or duplicated, in any form, in whole or part, without the expressed written permission of SMC Sangdest Microelectronics (Nanjing) Co., Ltd.
- 7- The products (technologies) described in the datasheet(s) are not to be provided to any party whose purpose in their application will hinder maintenance of international peace and safety nor are they to be applied to that purpose by their direct purchasers or any third party. When exporting these products (technologies), the necessary procedures are to be taken in accordance with related laws and regulations.