

Pb

Micro Commercial Components

20736 Marilla Street Chatsworth

CA 91311

Phone: (818) 701-4933 Fax: (818) 701-4939 **BAS16**

Features

- Low Current Leakage
- Low Cost
- Small Outline Surface Mount Package
- Epoxy meets UL 94 V-0 flammability rating
- Moisture Sensitivity Level 1
- Marking :A6
- Halogen free available upon request by adding suffix "-HF"
- Lead Free Finish/Rohs Compliant ("P"Suffix designates RoHS Compliant. See ordering information)

Maximum Ratings

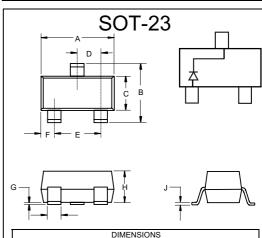
- Operating Temperature: -55°C to +150°C
- Storage Temperature: -55°C to +150°C
- Maximum Thermal Resistance; 357K/W Junction To Ambient

Electrical Characteristics @ 25°C Unless Otherwise Specified

Reverse Voltage	V_R	75V	
Peak Reverse	V_{RM}	100V	
Voltage			
Peak Forward	I_{F}	300mA	
Current			
Power Dissipation	P _{TOT}	350mW	
Peak Forward Surge	I _{FSM}	1A	t=1s, None Repet.
Current			
Maximum			
Instantaneous	V_{F}	1.25V	$I_{FM} = 150 \text{mA};$
Forward Voltage			T _J = 25°C*
Maximum DC			V _R =75Volts
Reverse Current At	I_R	1μΑ	T _J = 25°C
Rated DC Blocking		50μΑ	T _J = 150°C
Voltage			
Typical Junction	CJ	2pF	Measured at
Capacitance		-	1.0MHz, V _R =0V
Reverse Recovery	T_{rr}	4ns	I _F =10mA
Time			$V_{R} = 6.0V$
			R_L =100 Ω

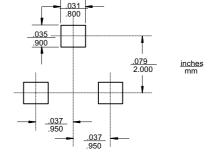
^{*}Pulse test: Pulse width 300 µsec, Duty cycle 2%

350mW 100Volt Switching Diode

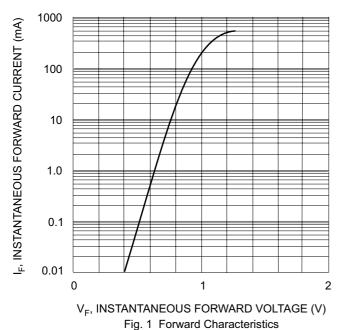


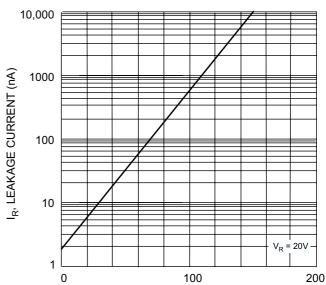
INCHES		MM		
MIN	MAX	MIN	MAX	NOTE
.110	.120	2.80	3.04	
.083	.098	2.10	2.64	
.047	.055	1.20	1.40	
.035	.041	.89	1.03	
.070	.081	1.78	2.05	
.018	.024	.45	.60	
.0005	.0039	.013	.100	
.035	.044	.89	1.12	
.003	.007	.085	.180	
.015	.020	.37	.51	
	MIN .110 .083 .047 .035 .070 .018 .0005 .035	MIN MAX .110 .120 .083 .098 .047 .055 .035 .041 .070 .081 .018 .024 .0005 .0039 .035 .044 .003 .007	MIN MAX MIN .110 .120 2.80 .083 .098 2.10 .047 .055 1.20 .035 .041 .89 .070 .081 1.78 .018 .024 .45 .0005 .0039 .013 .035 .044 .89 .003 .007 .085	MIN MAX MIN MAX .110 .120 2.80 3.04 .083 .098 2.10 2.64 .047 .055 1.20 1.40 .035 .041 .89 1.03 .070 .081 1.78 2.05 .018 .024 .45 .60 .0005 .0039 .013 .100 .035 .044 .89 1.12 .003 .007 .085 .180

Suggested Solder Pad Layout









T_j, JUNCTION TEMPERATURE (°C) Fig. 2 Leakage Current vs Junction Temperature



Ordering Information:

Device	Packing
Part Number-TP	Tape&Reel: 3Kpcs/Reel

Note: Adding "-HF" suffix for halogen free, eg. Part Number-TP-HF

IMPORTANT NOTICE

Micro Commercial Components Corp. reserves the right to make changes without further notice to any product herein to make corrections, modifications, enhancements, improvements, or other changes. **Micro Commercial Components Corp.** does not assume any liability arising out of the application or use of any product described herein; neither does it convey any license under its patent rights, nor the rights of others. The user of products in such applications shall assume all risks of such use and will agree to hold **Micro Commercial Components Corp.** and all the companies whose products are represented on our website, harmless against all damages.

LIFE SUPPORT

MCC's products are not authorized for use as critical components in life support devices or systems without the express written approval of Micro Commercial Components Corporation.

CUSTOMER AWARENESS

Counterfeiting of semiconductor parts is a growing problem in the industry. Micro Commercial Components (MCC) is taking strong measures to protect ourselves and our customers from the proliferation of counterfeit parts. MCC strongly encourages customers to purchase MCC parts either directly from MCC or from Authorized MCC Distributors who are listed by country on our web page cited below. Products customers buy either from MCC directly or from Authorized MCC Distributors are genuine parts, have full traceability, meet MCC's quality standards for handling and storage. MCC will not provide any warranty coverage or other assistance for parts bought from Unauthorized Sources. MCC is committed to combat this global problem and encourage our customers to do their part in stopping this practice by buying direct or from authorized distributors.