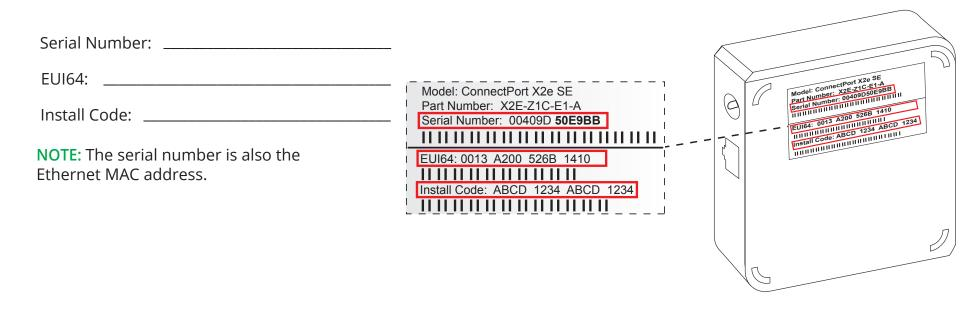


2 Write down device information

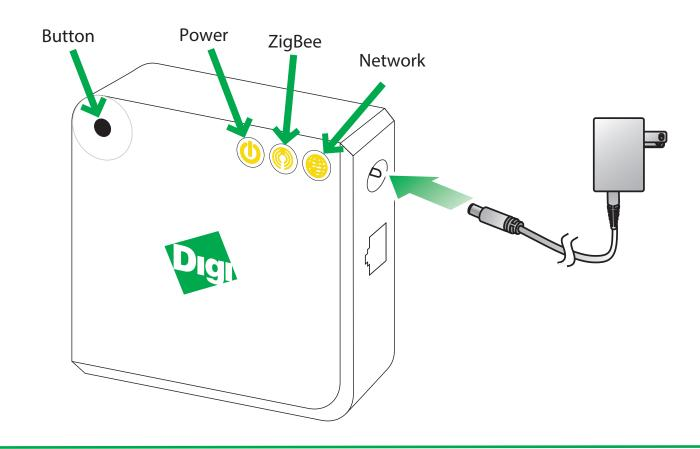
Write down the following information (located on the back of the device), which you will use in step 5.



3 Connect the hardware

Connect the power supply. The Power LED lights green and the Network LED blinks orange.

NOTE: Once the device is connected to Device Cloud, the Network LED changes to green.



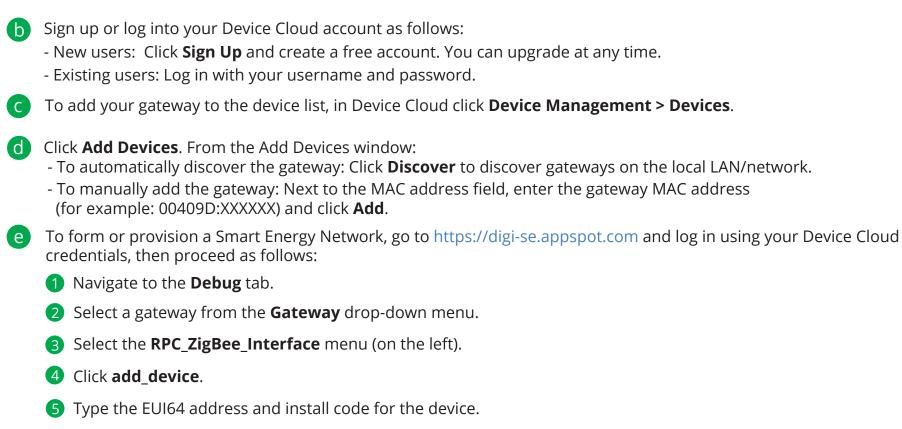
4 Add the router to the network (router models only)

This step is for router models only. If you have a coordinator model, proceed to step 5.

Add the router variant to the Smart Energy network. Contact the utility company or owner of the Smart Meter if you are unsure how to add a router to the network.

NOTE: Make sure the router is powered ON when you add it to or remove it from a Smart Energy network.

Connect to Device Cloud and form a Smart Energy network



6 Click **Execute**.

Go to devicecloud.digi.com.

To display device readings and related data in App Spot, navigate to **Network > Tree** or to **Network > In-Home Display**.

6 Next steps

For more details about adding devices, go to: https://digi-se.appspot.com/edocs/getting_started/adddevices.html.

For more details about Device Cloud, go to:

- User guide: http://ftp1.digi.com/support/documentation/html/90001150/index.html
- Programming guide: http://ftp1.digi.com/support/documentation/html/90002008/index.html

7 ConnectPort X2e LEDs

Power

Status	Description
OFF	No power
Solid green	Device is powered

• ZigBee

Status	Description
OFF	Radio is disabled
Blinking green (slow)	Searching for other ZigBee devices on the network
Blinking green (fast)	Establishing a Smart Energy network
Solid green	Connected to a Smart Energy network

Network

..........

Status	Description
OFF	Powered OFF
Blinking yellow (slow)	Powered ON, no Wi-Fi link
Blinking yellow (fast)	Wi-Fi link, no IP address
Solid yellow	IP address assigned
Blinking green (slow)	Attempting a connection to Device Cloud
Blinking green (fast)	Device Cloud server found, authenticating
Solid green	Connected to Device Cloud

For help, call: U.S. or Canada: 866.765.9885 Worldwide: +1 801.765.9885

Or visit us on the web: Support: www.digi.com/support/eservice Forums: www.digi.com/support/forum/

© 2015 Digi International Inc., Digi, Digi International Inc., ConnectPort, and the Digi logo are trademarks or registered trademarks of Digi International Inc., in the United States and other countries worldwide.