



PS1101WA

Surface Mount Phototransistor/Flat Lenz Type

Features

Package	Flat Lenz Type, Water clear epoxy
Product features	 Outer Dimension 3.0 x 2.0 x 1.5mm (L x W x H) Photo Current : 3.5mA TYP. (V_{CE}=5V,Ee=5mW/cm²) Wide Distribution Lead-free soldering compatible RoHS compliant
Peak Sensitivity Wavelength	880nm
Half Intensity Angle	130 deg.
Die materials	Si
Rank grouping parameter	Sorted by photo current per rank taping
Assembly method	Auto pick & place machine (Auto Mounter)
Soldering methods	Reflow soldering, and manual soldering XPlease refer to Soldering Conditions about soldering.
Taping and reel	2,500pcs per reel in a 8mm width tape. (Standard) Reel diameter: ϕ 180mm
ESD	2kV (HBM)

Recommended Applications

Car Audio, Electric Household Appliances, OA/FA, PC/Peripheral Equipment, Other General Applications

STANLEY ELECTRIC CO., LTD.



(Ta=25°C)



Absolute Maximum Ratings

Item	Symbol	Absolute Maximum Ratings	Unit
Collector Dissipation	Рс	75	mW
Collector-Emitter Voltage	V _{CEO}	30	V
Emitter-Collector Voltage	V _{ECO}	5	V
Collector Current	lc	20	mA
Operating Temperature	T _{opr}	-30~+85	C
Storage Temperature	T _{stg}	-40~+90	C

Electro-Optical Characteristics

(Ta=25°C)

ltem		Symbol	Characteristics		Unit
nem	Conditions	Symbol	Characteristics		Unit
Photo Current	V _{CE} =5V,		Min.	0.7	mA
rioto Current	Ee=5mW/cm ² ^{**1} Ic		TYP.	3.5	mA
Response Time	V _{CE} =10V, Ic=2mA, R _L =100Ω	tr/tf	ТҮР.	8/9	μs
Dark Current	V _{CEO} =10V	I _{CEO}	Max.	0.1	μA
Peak Sensitivity Wavelength	V _{CE} =5V	λp	TYP.	880	nm
Spatial Half Width	V _{CE} =5V	⊿θ	TYP.	130	deg.

%1 Color temperature is 2,856K. Employs a standard tungsten lamp.

Page 2



(Ta=25°C)



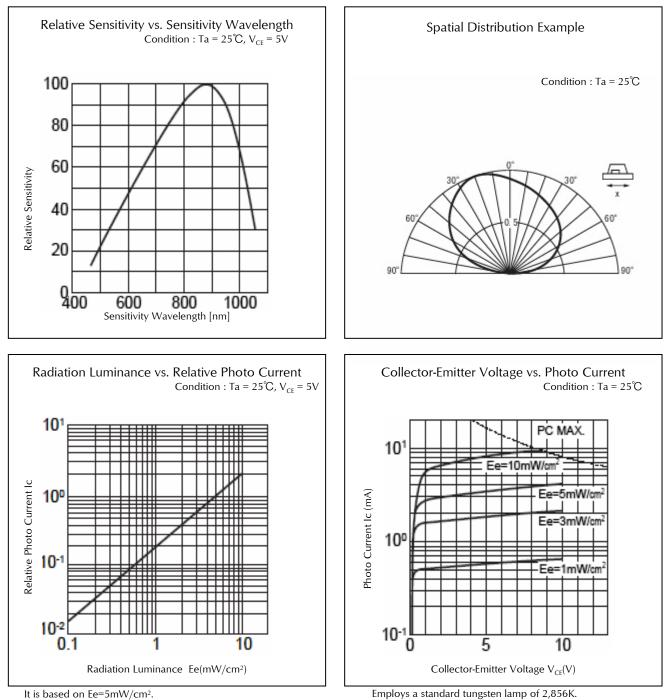
Rank	lc(r	Condition	
Kalik	MIN.	MAX.	Condition
A	0.7	1.4	
В	1.2	2.4	
С	2.1	4.2	$V_{CE} = 5V$ Ee = 5mW/cm ²
D	3.6	7.2	
E	6.3	12.6	

*Please contact our sales staff concerning rank designation.





Technical Data

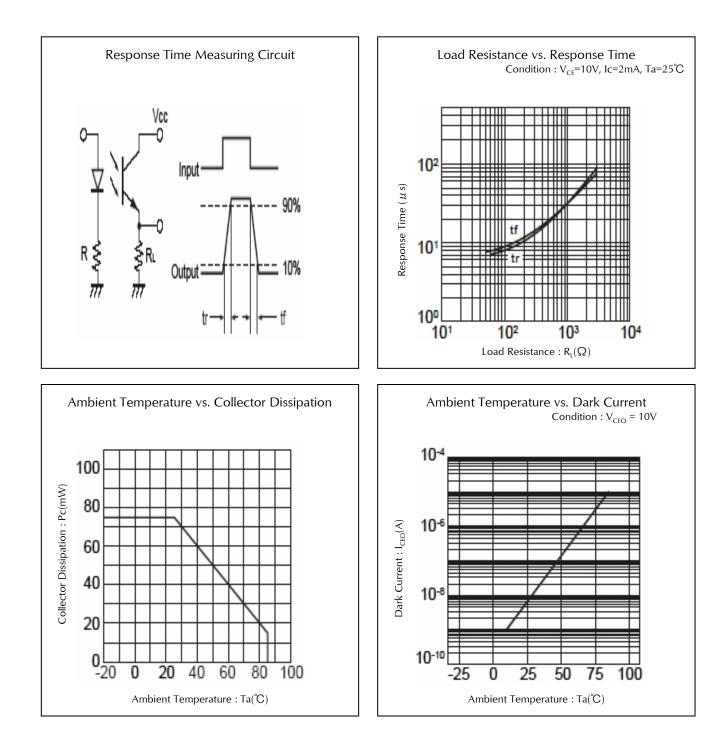


Employs a standard tungsten lamp of 2,856K.





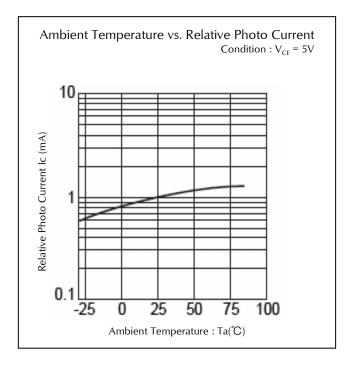
Technical Data







Technical Data



Page 6

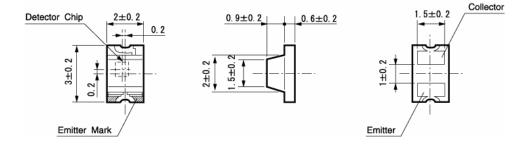




Package Dimensions

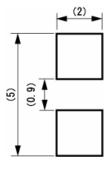
(Unit: mm)

Weight: (7.80)mg



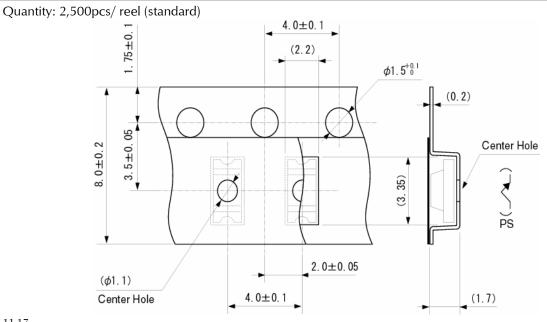
Recommended Soldering Pattern

(Unit: mm)



Taping Specification

(Unit: mm)



2004.11.17

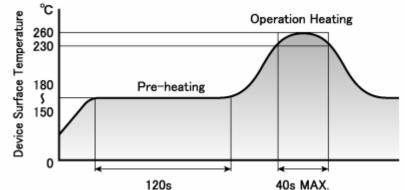
STANLEY ELECTRIC CO., LTD.

Page 7





Reflow Soldering Conditions



- 1) The above profile temperature gives the maximum temperature of the device resin surface. Please set the temperature so as to avoid exceeding this range.
- 2) Total times of reflow soldering process shall be no more than 2 times. When the second reflow soldering process is performed, intervals between the first and second reflow should be short as possible (while allowing some time for the component to return to normal temperature after the first reflow) in order to prevent the device from absorbing moisture.
- 3) Temperature fluctuation to the device during the pre-heating process shall be minimized.

Manual Soldering Conditions

Iron tip temp.	350 ℃	(MAX.) (30 W Max.)
Soldering time and frequency	3 s 1 time	(MAX.) (MAX.)



PS1101WA

Surface Mount Phototransistor/Flat Lenz Type



Reliability Testing Result

Reliability Testing Result	Applicable Standard	Testing Conditions	Duration	Failure
Room Temp. Operating Life	EIAJ ED- 4701/100(101)	Ta = 25°C, Pc = Maxium Rated Power Dissipation	1 <i>,</i> 000 h	0/16
Resistance to Soldering Heat	EIAJ ED- 4701/300(301)	(Pretreatment) Individual standard (Reflow Soldering) Pre-heating 150°℃~180°C 120s Operating Heating 230°C Min. Peak temperature 260°℃	Twice	0/16
Temperature Cycling	EIAJ ED- 4701/100(105)	Minimum Rated Storage Temperature(30min) ~Normal Temperature(15min) ~Maximum Rated Storage Temperature(30min) ~Normal Temperature(15min)	5 cycles	0/16
Wet High Temp. Storage Life	EIAJ ED- 4701/100(103)	$T_a = 60 \pm 2^{\circ}C$, RH = 90 ± 5%	1 <i>,</i> 000 h	0/16
High Temp. Storage Life	EIAJ ED- 4701/200(201)	Ta = Maximum Rated Storage Temperature	1 <i>,</i> 000 h	0/16
Low Temp. Storage Life	EIAJ ED- 4701/200(202)	Ta = Minimum Rated Storage Temperature	1 <i>,</i> 000 h	0/16
Vibration, Variable Frequency	EIAJ ED- 4701/400(403)	98.1m/s ² (10G), 100 ~ 2KHz sweep for 20min., XYZ each direction	2 h	0/16

Failure Criteria

ltems	Symbols	Conditions	Failure criteria
Photo Current	Ι _C	EE Value of each product Irradiance of Photo Current V _{CE} Value of each product Collector-emitter Voltage of Photo Current	Testing Max. Value ≧Initial Value x 1.3 Testing Min. Value ≦ Initial Value x 0.7
Dark Current	I _{CEO}	VCEO Value of each product Collector-emitter Voltage of Dark Current	Testing Max. Value ≧ Spec. Max. Value x 1.2



Special Notice to Customers Using the Products and Technical Information Shown in This Data Sheet

- 1) The technical information shown in the data sheets are limited to the typical characteristics and circuit examples of the referenced products. It does not constitute the warranting of industrial property nor the granting of any license.
- 2) For the purpose of product improvement, the specifications, characteristics and technical data described in the data sheets are subject to change without prior notice. Therefore it is recommended that the most updated specifications be used in your design.
- 3) When using the products described in the data sheets, please adhere to the maximum ratings for operating voltage, heat dissipation characteristics, and other precautions for use. We are not responsible for any damage which may occur if these specifications are exceeded.
- 4) The products that have been described to this catalog are manufactured so that they will be used for the electrical instrument of the benchmark (OA equipment, telecommunications equipment, AV machine, home appliance and measuring instrument).

The application of aircrafts, space borne application, transportation equipment, medical equipment and nuclear power control equipment, etc. needs a high reliability and safety, and the breakdown and the wrong operation might influence the life or the human body. Please consult us beforehand if you plan to use our product for the usages of aircrafts, space borne application, transportation equipment, medical equipment and nuclear power control equipment, etc. except OA equipment, telecommunications equipment, AV machine, home appliance and measuring instrument.

- 5) In order to export the products or technologies described in this data sheet which are under the "Foreign Exchange and Foreign Trade Control Law," it is necessary to first obtain an export permit from the Japanese government.
- 6) No part of this data sheet may be reprinted or reproduced without prior written permission from Stanley Electric Co., Ltd.
- 7) The most updated edition of this data sheet can be obtained from the address below: <u>http://www.stanley-components.com</u>