

SAW filters for mobile communications

Series/Type: B7837

The following products presented in this data sheet are being withdrawn.

Ordering Code	Substitute Product		Deadline Last Orders	Last Shipments	
B39941B7837K410	B39941B9401K610	2009-04-30	2009-10-31	2010-01-31	

For further information please contact your nearest EPCOS sales office, which will also support you in selecting a suitable substitute. The addresses of our worldwide sales network are presented at www.epcos.com/sales.



SAW Components

B7837

Low-Loss Filter for Mobile Communication

942,5 MHz

Data Sheet



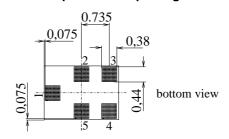
Features

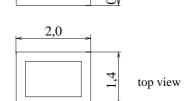
- Low-loss RF filter for mobile telephone EGSM system, receive path
- Very low insertion attenuation
- Low amplitude ripple
- Usable passband 35 MHz
- Unbalanced to balanced operation
- \bullet Impedance transformation from 50 Ω to 150 Ω
- Suitable for GPRS class 1 to 12
- Package for Surface Mounted Technology (SMT)
- Pb-free

Terminals

Ni, gold-plated

Chip Size SAW package QCS5E



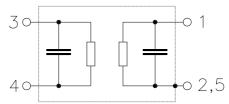


side view

Dimensions in mm, approx. weight 0,007g

Pin configuration

1	Input, unbalanced
3, 4	Output, balanced
2, 5	Case ground



Туре		Marking and Package according to	Packing according to
B7837	B39941-B7837-K410	C61157-A7-A131	F61074-V8151-Z000

Electrostatic Sensitive Device (ESD)

Maximum ratings

Operable temperature range	T	- 30 / + 85	°C	
Storage temperature range	$T_{ m stg}$	- 40 / + 85	°C	
DC voltage	$V_{\rm DC}$	5	V	
ESD voltage	V_{ESD}	100*	V	machine model, 10 pulses
Input Power at				
GSM850, GSM900	P_{IN}	15	dBm	peak power of GSM signal,
GSM1800, GSM1900				duty cycle 4:8
Tx bands				

^{* -} acc. to JESD22-A115A (Machine Model), 10 negative & 10 positive pulses



SAW Components

B7837

Low-Loss Filter for Mobile Communication

942,5 MHz

Data Sheet

Characteristics

Operating temperature range: Terminating source impedance:

T = 25 °C $Z_{\rm S}$ = 50 Ω $Z_{\rm L}$ = 150 Ω || 82 nH (balanced) Terminating load impedance:

				min.	typ.	max.	
Center frequency			$f_{\mathbb{C}}$	_	942,5	_	MHz
Maximum insertion attenuation		O/					
		MHz	α_{max}		4.4	4.7	٩D
925,0	960,0	IVI⊓Z		_	1,4	1,7	dB
Amplitude ripple (p-p)			Δα				
	960,0	MHz		_	0,7	1,0	dB
Input VSWR							
-	960,0	MHz		_	1,8	2,0	
Output VSWR							
925,0	960,0	MHz		_	1,8	2,0	
Attenuation							
	480,0	MHz		45	53	_	dB
	905,0	MHz		30	34	_	dB
905,0	915,0	MHz		25	27	_	dB
	1000,0	MHz		25	29	_	dB
1000,0	1850,0M	lHz		28	38	_	dB
1850,0	6000,0M	lHz		40	44	_	dB
Amplitude balance (S_{31}/S_{21})							
. 31 21.	960,0	MHz		-1,0	-0,5 / +0,7	1,0	dB
phase balance $(\phi(S_{31})-\phi(S_{21})+\phi(S_{31})$	-180°)						
	960,0	MHz		-5	-3 / +2	5	degree
Diff. to common mode suppre	S_{sc12}						
	960,0	MHz	SC12	22	29		dB
•	995,0	MHz		22	29	_	dB
	1990,0	MHz		22	45		dB
	3980,0	MHz		20	48	_	dB



SAW Components

B7837

Low-Loss Filter for Mobile Communication

942,5 MHz

Data Sheet

Characteristics

Operating temperature range: $T = -10 \text{ to } +80 \,^{\circ}\text{C}$

Terminating source impedance:

 $Z_{\rm S} = 50 \ \Omega$ $Z_{\rm L} = 150 \ \Omega \mid\mid 82 \ {\rm nH} \ ({\rm balanced})$ Terminating load impedance:

				min.	typ.	max.	
Center frequency			$f_{\mathbb{C}}$	_	942,5	_	MHz
Maximum insertion attenuation	on 960,0	MHz	α_{max}		1,5	2,0 ¹⁾	dB
923,0	900,0	IVII IZ		_	1,5	2,0*/	ub
Amplitude ripple (p-p)			Δα				
	960,0	MHz		_	0,8	1,2	dB
Input VSWR							
925,0	960,0	MHz		_	1,8	2,0	
Output VSWR							
	960,0	MHz		_	1,8	2,0	
					,		
Attenuation							
	480,0	MHz		45	53	_	dB
•	905,0			30	34	_	dB
	915,0			202)	27	_	dB
	1000,0	MHz		25	29	<u> </u>	dB
	1850,0M			28	38	_	dB
1850,0	6000,0M	lHz		40	44	_	dB
Amplitude balance (S_{31}/S_{21})							
	960,0	MHz		-1,0	-0,5 / +0,7	1,0	dB
phase balance $(\phi(S_{31})-\phi(S_{21})+\phi(S_{31})$							
925,0	960,0	MHz		-5	-3 / +2	5	degree
Diff. to common mode suppression			S_{sc12}				
	960,0	MHz	- 5012	22	29	_	dB
	995,0	MHz		22	29	_	dB
	1990,0	MHz		22	45	_	dB
	3980,0	MHz		20	48	_	dB
0200,0	0000,0	2					

^{1) 2,2} dB for $T = -30^{\circ}C$ to $+85^{\circ}C$

²) 17 dB for $T = -30^{\circ}C$ to $+85^{\circ}C$



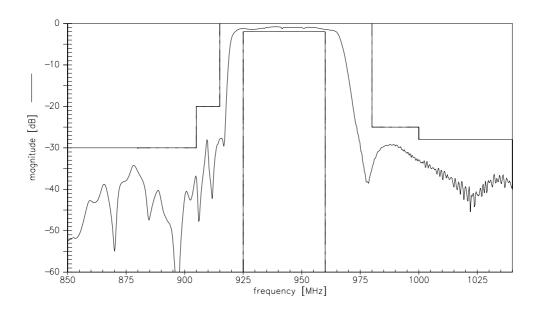
SAW Components

Low-Loss Filter for Mobile Communication

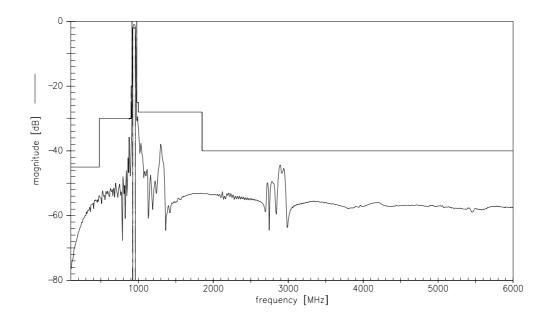
942,5 MHz

Data Sheet

Transfer function (passband)



Transfer function (wideband)





SAW Components B7837

Low-Loss Filter for Mobile Communication

942,5 MHz

Data Sheet



Published by EPCOS AG Surface Acoustic Wave Components Division, SAW MC WT P.O. Box 80 17 09, 81617 Munich, GERMANY

© EPCOS AG 2004. Reproduction, publication and dissemination of this brochure and the information contained therein without EPCOS' prior express consent is prohibited.

Purchase orders are subject to the General Conditions for the Supply of Products and Services of the Electrical and Electronics Industry recommended by the ZVEI (German Electrical and Electronic Manufacturers' Association), unless otherwise agreed.

This brochure replaces the previous edition.

For questions on technology, prices and delivery please contact the Sales Offices of EPCOS AG or the international Representatives.

Due to technical requirements components may contain dangerous substances. For information on the type in question please also contact one of our Sales Offices.