3mm (T1) Package Discrete LED AMBER, 5V





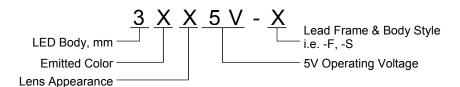
- ♦ Industry Standard 3mm (T1) Package
- **♦** RoHS Compliant
- Water Clear (C), Diffused (D), and Tinted (T) Lenses
- ◆ Available in Flange (F) and Shouldered (S) Lead Frame styles
- ♦ 5V Operating Voltage
- Ideal for Status Indication and Display



Bivar 3mm T1 Package 5V LED is ideal for those applications equipped with regular 5V power supplies such as servers and computer peripherals. Bivar offers water clear LED lens for maximum light output, diffused LED lens for uniform light output, and tinted lens to identify the color of the LED. The Flanged LED is ideal for Panel Mount Clip & Ring assemblies. The Shouldered Lead frame LED is ideal for vertical spacer assemblies without lead bends and also has a built in strain relief feature which is ideal for right angle holder assemblies that require lead bends.

Part Number	Material	Emitted Color	Peak. Wavelength λρ(nm) TYP.	Lens Appearance	Viewing Angle	
3AC5V-F	- GaAsP/Gap	AMBER		Water Clear	20°	
3AD5V-F			605nm	Amber Diffused	35°	
3AT5V-F				Amber Tinted	20°	
3AC5V-S				Water Clear	30°	
3AD5V-S				Amber Diffused	40°	
3AT5V-S				Amber Tinterd	30°	

Part Number Designation







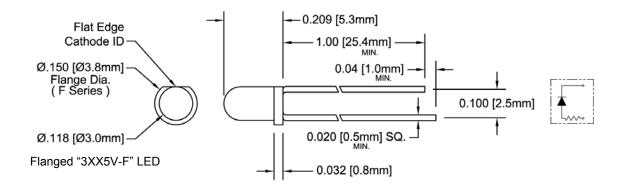


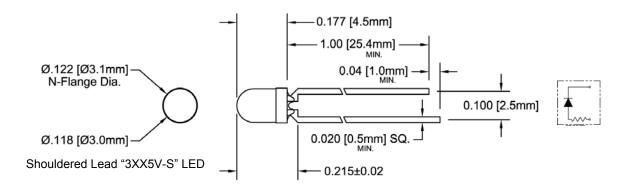
Bivar reserves the right to make changes at any time without notice

3mm (T1) Package Discrete LED AMBER, 5V



Outline Dimensions





Recommended Mounting Hole Size = $\emptyset.032^{+.003}_{-.002}$

Outline Drawings Notes:

- 1. All dimensions are in inches [millimeters].
- 2. Standard tolerance: ±0.010" unless otherwise noted.
- Tolerance of overall epoxy outline: ±0.020" unless otherwise noted.
 Epoxy meniscus may extend to 0.060" max.

3mm (T1) Package Discrete LED AMBER, 5V



Absolute Maximum Ratings

T_A = 25°C unless otherwise noted

Power Dissipation	/ mW	
Forward Current (DC)	8 mA	
Peak Forward Current ¹	12 mA	
Reverse Voltage	5 V	
Operating Temperature Range	-25 ~ +85°C	
Storage Temperature Range	-30 ~ +100°C	
Lead Soldering Temperature (3 mm from the base of the epoxy bulb) 2	260°C	

Notes: 1. 10% Duty Cycle, Pulse Width ≤ 0.1 msec.

Electrical / Optical Characteristics

 $T_A = 25^{\circ}C$ & Vf = $5\overline{V}$ unless otherwise noted

Part Number	Forward Voltage (V) ¹		Recommend Forward Current (mA)		Reverse Current (µA)	Dominant Wavelength (nm) ²			Luminous Intensity Iv (mcd)			Viewing Angle 2 Θ ½ (deg)		
	MIN	TYP	MAX	MIN	TYP	MAX	MAX	MIN	TYP	MAX	MIN	TYP	MAX	TYP
3AC5V-F								/	1	1	1	40	/	20
3AD5V-F	/	/	5.0	/	/	1	100	/	1	1	1	25	/	35
3AT5V-F								1	1	1	1	40	/	20
3AC5V-S								1	1	1	1	40	/	30
3AD5V-S	/	/	5.0	/	/	/	100	/	/	1	1	25	/	40
3AT5V-S								/	/	1	/	40	/	30

Notes: 1. Tolerance of forward voltage: ±0.05V. 2. Tolerance of dominant wavelength: ±1.0nm.

^{2.} Solder time less than 5 seconds at temperature extreme.

3mm (T1) Package Discrete LED AMBER, 5V



Typical Electrical / Optical Characteristics

 $T_A = 25^{\circ}$ C unless otherwise noted

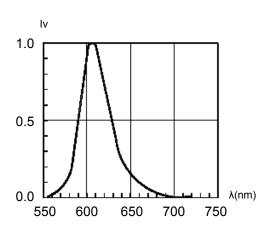


Fig. 1 Relative Luminous Intensity vs. Wavelength

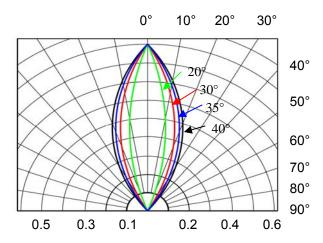


Fig. 2 Directivity Radiation Diagram

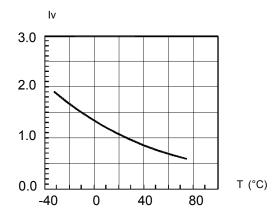
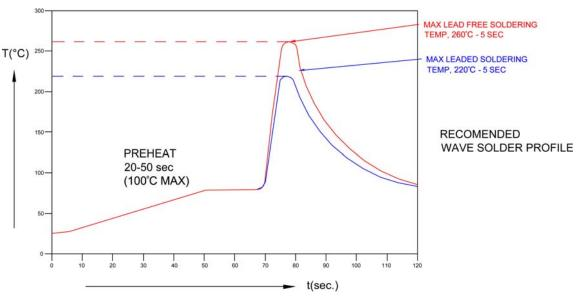


Fig. 3 Relative Luminous Intensity vs. Temperature

3mm (T1) Package Discrete LED AMBER, 5V

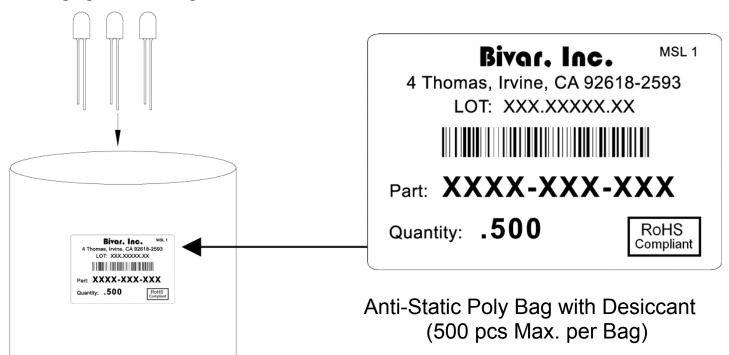


Recommended Soldering Conditions



Recommended Lead Free Wave Soldering Profile					
Preheat Temperature: 100°C Max.	Peak Temperature: 260°C Max.				
Preheat Time: 20 ~ 50 Seconds	Solder Time Above 217°C: 5 Seconds Max.				
Note: Turn off top heater at preheat to prevent the lamp body directly exposed to the heat source.					

Packaging and Labeling Plan



Bivar reserves the right to make changes at any time without notice