



Micro Commercial Components 20736 Marilla Street Chatsworth CA 91311

JA 91311

Phone: (818) 701-4933 Fax: (818) 701-4939 GS1Z-L

Features

- Halogen free available upon request by adding suffix "-HF"
- Epoxy meets UL 94 V-0 flammability rating
- Moisture Sensitivity Level 1
- Extremely Low Thermal Resistance
- High Temp Soldering: 260°C for 10 Seconds At Terminals

Maximum Ratings

- Operating Temperature: -55°C to +150°C
- Storage Temperature: -55°C to +150°C
- Maximum Thermal Resistance; 25°C/W Junction To Lead

MCC Catalog	Device Marking	Maximum Reccurrent	Maximum RMS	Maximum DC
Number		Peak Reverse Voltage	Voltage	Blocking Voltage
GS1Z-L	GS1Z	2000V	1400V	2000V

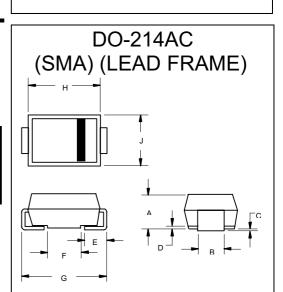
Electrical Characteristics @ 25°C Unless Otherwise Specified

I _{F(AV)}	1.0A	T _L = 110°C
I _{FSM}	30A	8.3ms, half sine,
		$I_{FM} = 1.0A;$
V_{F}	1.15V	$T_J = 25^{\circ}C^*$
I_R	1μΑ	T _J = 25°C
	50μA	T _J = 100°C
T _{rr}	2500ns	I _F =0.5A, I _R =1.0A, I _{rr} =0.25A
	I _{FSM} V _F	I _{FSM} 30A V _F 1.15V I _R 1μA 50μA

^{*}Pulse test: Pulse width 300 μsec , Duty cycle 2%

Note 1: High Temperature Solder Exemptions Applied, see EU Directive Annex 7.

1.0 Amp Glass Passivated Rectifier 2000 Volts



DIMENSIONS						
	INCHES		ММ			
DIM	MIN	MAX	MIN	MAX	NOTE	
Α	.079	.096	2.00	2.44		
В	.050	.064	1.27	1.63		
С		.008		.20		
D		.02		.51		
E	.030	.060	.76	1.52		
F	.065	.091	1.65	2.32		
G	.189	.220	4.80	5.59		
Н	.157	.181	4.00	4.60		
J	.090	.115	2.25	2.92		

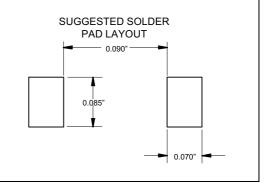
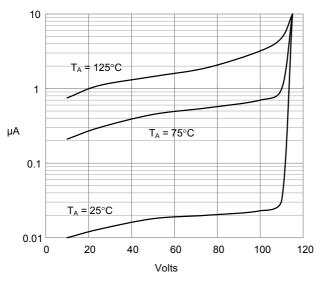


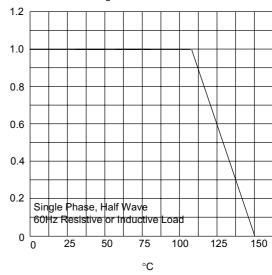


Figure 1
Typical Reverse Characteristics



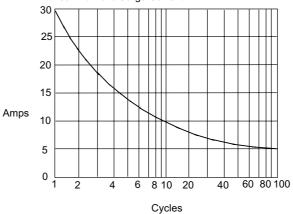
Instantaneous Reverse Current - Micro Amps*versus* Percent Of Rated Peak Reverse Voltage - Volts

Figure 2
Forward Derating Curve



Average Forward Rectified Current - Amperes versus Lead Temperature -°C

Figure 3
Peak Forward Surge Current



Α

Peak Forward Surge Current - Amperesversus Number Of Cycles At 60Hz - Cycles



Ordering Information:

Device	Packing
GS1Z-LTP	Tape&Reel: 7.5Kpcs/Reel

Note: Adding "-HF" suffix for halogen free, eg. GS1Z-LTP-HF

IMPORTANT NOTICE

Micro Commercial Components Corp. reserves the right to make changes without further notice to any product herein to make corrections, modifications, enhancements, improvements, or other changes. **Micro Commercial Components Corp.** does not assume any liability arising out of the application or use of any product described herein; neither does it convey any license under its patent rights, nor the rights of others. The user of products in such applications shall assume all risks of such use and will agree to hold **Micro Commercial Components Corp.** and all the companies whose products are represented on our website, harmless against all damages.

LIFE SUPPORT

MCC's products are not authorized for use as critical components in life support devices or systems without the express written approval of Micro Commercial Components Corporation.

CUSTOMER AWARENESS

Counterfeiting of semiconductor parts is a growing problem in the industry. Micro Commercial Components (MCC) is taking strong measures to protect ourselves and our customers from the proliferation of counterfeit parts. MCC strongly encourages customers to purchase MCC parts either directly from MCC or from Authorized MCC Distributors who are listed by country on our web page cited below. Products customers buy either from MCC directly or from Authorized MCC Distributors are genuine parts, have full traceability, meet MCC's quality standards for handling and storage. MCC will not provide any warranty coverage or other assistance for parts bought from Unauthorized Sources. MCC is committed to combat this global problem and encourage our customers to do their part in stopping this practice by buying direct or from authorized distributors.