

Green Products

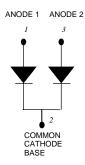
MBR30200WT SCHOTTKY RECTIFIER

Applications:

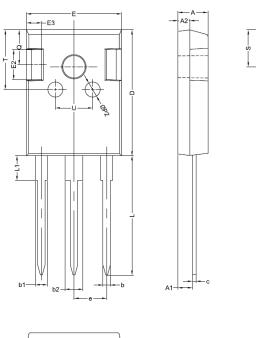
- Switching power supply
- Converters
- Free-Wheeling diodes
- Reverse battery protection
- Center tap configuration

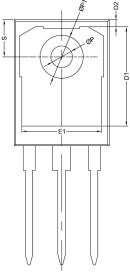
Features:

- 150 °C T_J operation
- Low forward voltage drop
- High purity, high temperature epoxy encapsulation for enhanced mechanical strength and moisture resistance
- High frequency operation
- Guard ring for enhanced ruggedness and long term reliability
- This is a Pb Free Device
- All SMC parts are traceable to the wafer lot
- Additional testing can be offered upon request



Mechanical Dimensions: In mm





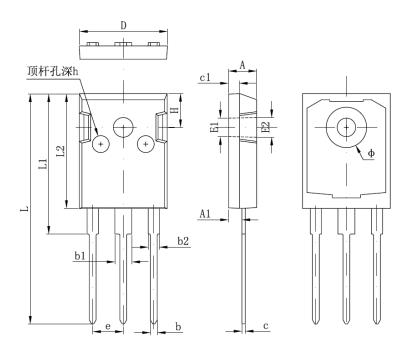
SYMBOL	MIN.	TYP.	MAX.
Α	4.80	5.00	5.20
A1	2.21	2.41	2.61
A2	1.90	2.00	2.10
b	1.10	1.20	1.35
b1		2.00	
b2		3.00	
С	0.55	0.60	0.75
D	20.80	21.00	21.20
D1 D2		16.55	
D2		1.20	
E E1	15.60	15.80	16.00
E1		13.30	
E2		5.00	
E3		2.50	
е		5.44	
L	19.42	19.92	20.42
L1		4.13	
Р	3.50	3.60	3.70
P1			7.40
P2		2.50	
Q		5.80	
Q S T	6.05	6.15	6.25
T		10.00	
U		6.20	

OPTION 1(HD)

- China Germany Korea Singapore United States •
- http://www.smc-diodes.com sales@ smc-diodes.com •



Green Products



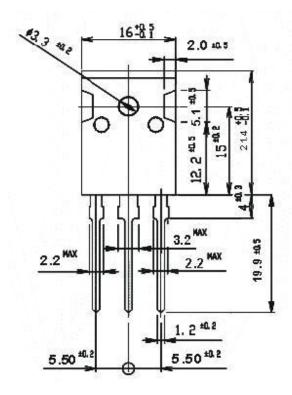
Symbol	Dimensions	In Millimeters	Dimensions In Inches		
Syllibol	Min	Max	Min	Max	
Α	4.850	5.150	0.191	0.200	
A1	2.200	2.600	0.087	0.102	
b	1.000	1.400	0.039	0.055	
b1	2.800	3.200	0.110	0.126	
b2	1.800	2.200	0.071	0.087	
С	0.500	0.700	0.020	0.028	
c1	1.900	2.100	0.075	0.083	
D	15.450	15.750	0.608	0.620	
E1	3.500	3.500 REF		0.138 REF	
E2	3.600 REF		0.142 REF		
L	40.900	41.300	1.610	1.626	
L1	24.800	25.100	0.976	0.988	
L2	20.300	20.600	0.799	0.811	
Φ	7.100	7.300	0.280	0.287	
е	5.450 TYP		0.215 TYP		
Н	5.980 REF		0.235	REF	
h	0.000	0.300	0.000	0.012	

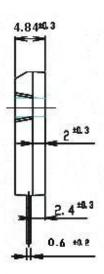
OPTION 2(CJ)

[•] China - Germany - Korea - Singapore - United States • http://www.smc-diodes.com - sales@ smc-diodes.com •



Green Products





OPTION 3(SR)

TO-247AD


[•] http://www.smc-diodes.com - sales@ smc-diodes.com •

MBR30200WT



Technical Data Data Sheet N0770, Rev. A **Green Products**

Marking Diagram:



Where XXXXX is YYWWL

MBR = Device Type

30 = Forward Current (30A) 200 = Reverse Voltage (200V)

WT = Configuration

SSG = SSG YY = Year WW = Week L = Lot Number

Cautions: Molding resin

Epoxy resin UL:94V-0

Ordering Information:

Device	Package	Shipping
MBR30200WT	TO-247AD (Pb-Free)	30pcs/ tube

For information on tape and reel specifications, including part orientation and tape sizes, please refer to our Tape and Reel Packaging Specification.

Maximum Ratings:

Characteristics	Symbol	Condition	Max.	Units
Peak Repetitive Reverse Voltage Working Peak Reverse Voltage DC Blocking Voltage	$egin{array}{c} egin{array}{c} egin{array}{c} V_{RMM} \ V_{R} \end{array}$	-	200	V
Average Rectified Forward Current(per device)	I _{F (AV)}	50% duty cycle @T _C =133°C, rectangular wave form	30	А
Peak One Cycle Non-Repetitive Surge Current(per leg)	I _{FSM}	8.3 ms, half Sine pulse	150	А

[•] http://www.smc-diodes.com - sales@ smc-diodes.com •



Green Products

Electrical Characteristics:

Characteristics	Symbol	Condition	Тур.	Max.	Units
Forward Voltage Drop	V_{F1}	@ 15A, Pulse, T _J = 25 °C	0.84	0.90	V
(per leg) *		@ 30 A, Pulse, T _J = 25 °C	0.95	1.05	V
	V_{F2}	@ 15 A, Pulse, T _J = 125 °C	0.68	0.70	V
		@ 30 A, Pulse, T _J = 125 °C	0.83	0.85	V
Reverse Current (per leg) *	I_{R1}	$@V_R = rated V_R$	0.00004	1.0	mA
		T _J = 25 °C	0.00004	1.0	ША
	I _{R2}	$@V_R = rated V_R$	0.05	6.0	mA
		T _J = 125 °C	0.05	0.0	ША
Junction Capacitance	C_T	$@V_R = 5V, T_C = 25 ^{\circ}C$	200	400	pF
(per leg)		f _{SIG} = 1MHz	200	400	ρι
Typical Series Inductance	Ls	Measured lead to lead 5 mm	8.0		nΗ
(per leg)		from package body	0.0	-	ш
Voltage Rate of Change	dv/dt	-	-	10,000	V/μs

^{*} Pulse Width < 300µs, Duty Cycle <2%

Thermal-Mechanical Specifications:

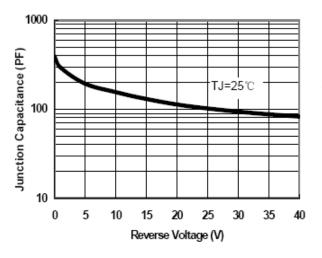
Characteristics	Symbol	Condition	Specification	Units
Junction Temperature	TJ	-	-55 to +150	°C
Storage Temperature	T _{stg}	-	-55 to +150	°C
Typical Thermal Resistance Junction to Case	$R_{\theta JC}$	DC operation	2.0	°C/W
Typical Thermal Resistance, Case to Heat Sink	$R_{ heta JA}$	DC operation	50	°C/W
Typical Thermal Resistance, Case to Heat Sink	R _{θCS}	Mounting surface, smooth and greased	0.50	°C/W
Approximate Weight	wt	-	6.7	g
Case Style		TO-247AD		

[•] China - Germany - Korea - Singapore - United States •

[•] http://www.smc-diodes.com - sales@ smc-diodes.com •



Green Products



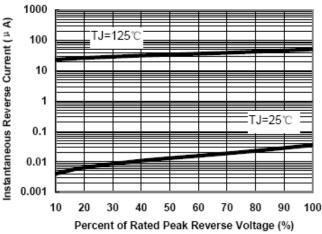


Fig.1-Typical Junction Capacitance

Fig.2-Typical Reverse Characteristics

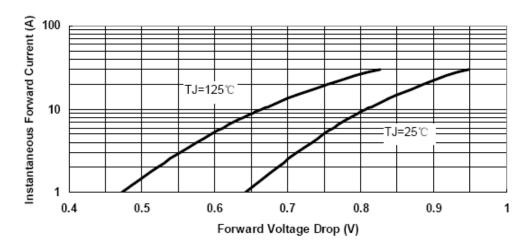


Fig.3-Typical Instantaneous Forward Voltage Characteristics

[•] China - Germany - Korea - Singapore - United States •

[•] http://www.smc-diodes.com - sales@ smc-diodes.com •





Green Products

DISCLAIMER:

- 1- The information given herein, including the specifications and dimensions, is subject to change without prior notice to improve product characteristics. Before ordering, purchasers are advised to contact the SMC Sangdest Microelectronics (Nanjing) Co., Ltd sales department for the latest version of the datasheet(s).
- 2- In cases where extremely high reliability is required (such as use in nuclear power control, aerospace and aviation, traffic equipment, medical equipment, and safety equipment), safety should be ensured by using semiconductor devices that feature assured safety or by means of users' fail-safe precautions or other arrangement.
- 3- In no event shall SMC Sangdest Microelectronics (Nanjing) Co., Ltd be liable for any damages that may result from an accident or any other cause during operation of the user's units according to the datasheet(s). SMC Sangdest Microelectronics (Nanjing) Co., Ltd assumes no responsibility for any intellectual property claims or any other problems that may result from applications of information, products or circuits described in the datasheets.
- . 4- In no event shall SMC Sangdest Microelectronics (Nanjing) Co., Ltd be liable for any failure in a semiconductor device or any secondary damage resulting from use at a value exceeding the absolute maximum rating.
- 5- No license is granted by the datasheet(s) under any patents or other rights of any third party or SMC Sangdest Microelectronics (Nanjing) Co., Ltd.
- 6- The datasheet(s) may not be reproduced or duplicated, in any form, in whole or part, without the expressed written permission of SMC Sangdest Microelectronics (Nanjing) Co., Ltd.
- 7- The products (technologies) described in the datasheet(s) are not to be provided to any party whose purpose in their application will hinder maintenance of international peace and safety nor are they to be applied to that purpose by their direct purchasers or any third party. When exporting these products (technologies), the necessary procedures are to be taken in accordance with related laws and regulations..