

**Green Products** 

#### Technical Data Data Sheet N0824, Rev. A

# **MBRF1080CTP SCHOTTKY RECTIFIER**

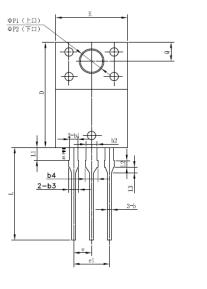
### **Applications:**

- Switching power supply
- Converters
- Free-Wheeling diodes
- Reverse battery protection

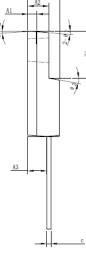
### Features:

- 125°C TJ operation
- Center tap configuration
- Low forward voltage drop
- High purity, high temperature epoxy encapsulation for enhanced mechanical strength and moisture resistance
- High frequency operation
- Guard ring for enhanced ruggedness and long term reliability
- Terminals: pure tin plated, solderable per MIL-STD-750, Method 2026
- This is a Pb Free Device
- All SMC parts are traceable to the wafer lot
- Additional testing can be offered upon request

## Mechanical Dimensions (In mm):



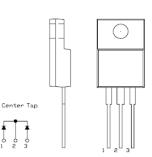




SYMBOL	MIN.	TYP.	MAX.
A	4.30	4.50	4.70
A1	1.10	1.30	1.50
A2	2.80	3.00	3.20
A3	2.50	2.70	2.90
b b1	0.50	0.60	0.75
b1	1.10	1.20	1.35
b2	1.50	1.60	1.75
b3	1.20	1.30	1.45
b4	1.60	1.70	1.85
b4 c D E	0.55	0.60	0.75
D	14.80	15.00	15.20
E	9.96	10.16	10.36
е		2.55	
e1		5.10 6.70	
H1 L	6.50	6.70	6.90
L	12.70	13.20	13.70
L1	1.60	1.80	2.00
L2 L3	0.80	1.00	1.20
L3	0.60	0.80	1.00 3.70
ΦΡ1(上口)	3.30 2.99	3.50	3.70
<b>ΦΡ2(</b> 下口)	2.99	3.19	3.39
Q	2.50	2.70	2.90
Θ1		5° 4°	
Θ2		4°	
Θ3		10°	
Θ4		5°	
Θ5		5°	

## ITO-220AB

- China Germany Korea Singapore United States •
- http://www.smc-diodes.com sales@ smc-diodes.com •



#### **OUTLINE DRAWING**



### **Green Products**

Where XXXXX is YYWWL

= Device Type

= Package type

= Configuration

= Lot Number

= SSG

= Year

= Week

= Forward Current (10A)

= Reverse Voltage (80V)

MBR

F

10

80 CTP


SSG YY

WW

L

#### Technical Data Data Sheet N0824, Rev. A

## Marking Diagram:



Cautions: Molding resin Epoxy resin UL:94V-0

## Ordering Information:

Device	Package	Shipping
MBRF1080CTP	ITO-220AB	50pcs / tube
	(Pb-Free)	sopes / tube

For information on tape and reel specifications, including part orientation and tape sizes, please refer to our Tape and Reel Packaging Specification.

### Maximum Ratings:

Characteristics	Symbol	Condition	Max.	Units
Peak Repetitive Reverse Voltage Working Peak Reverse Voltage DC Blocking Voltage	V <sub>RRM</sub> V <sub>RWM</sub> V <sub>R</sub>	-	80	V
Average Rectified Forward Current	I <sub>F (AV)</sub>	50% duty cycle @T <sub>c</sub> =105°C, rectangular wave form	5(Per leg) 10(Per device)	A
Peak One Cycle Non-Repetitive Surge Current (per leg)	I <sub>FSM</sub>	8.3 ms, half Sine pulse	125	А

• China - Germany - Korea - Singapore - United States •

• http://www.smc-diodes.com - sales@ smc-diodes.com •



## **Green Products**

### **Electrical Characteristics:**

Characteristics	Symbol	Condition	Тур.	Max.	Units
Forward Voltage Drop	V <sub>F1</sub>	@ 5A, Pulse, T <sub>J</sub> = 25 °C	0.67	0.69	V
(per leg)*	V <sub>F2</sub>	@ 5A, Pulse, T <sub>J</sub> = 125 °C	0.59	0.64	V
Reverse Current at DC	I <sub>R1</sub>	$@V_R = rated V_R$	0.06	1.0	mA
condition (per leg)*		T <sub>J</sub> = 25 °C			
Reverse Current (per leg)*	I <sub>R2</sub>	$@V_R = rated V_R$	11	30	mA
		T <sub>J</sub> = 125 °C			
Junction Capacitance	CT	@V <sub>R</sub> = 5V, T <sub>C</sub> = 25 °C	120	220	pF
(per leg)		f <sub>SIG</sub> = 1MHz			
Series Inductance	Ls	Measured lead to lead 5 mm	8.0	-	nH
(per leg)		from package body			
Voltage Rate of Change	dv/dt	-	-	10,000	V/μs

\* Pulse Width < 300µs, Duty Cycle <2%

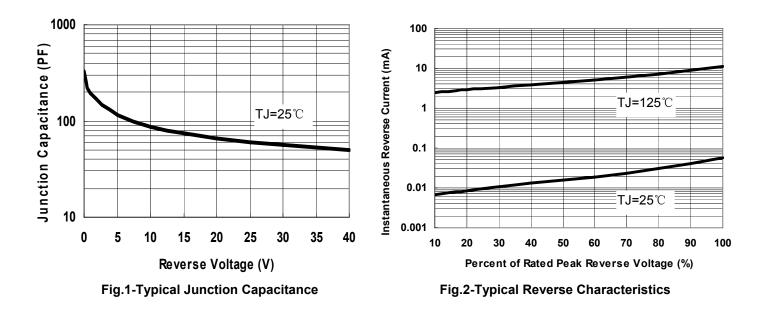
## Thermal-Mechanical Specifications:

Characteristics	Symbol	Condition	Specification	Units
Junction Temperature	TJ	-	-55 to +125	°C
Storage Temperature	T <sub>stg</sub>	-	-55 to +125	°C
Typical Thermal Resistance Junction to Case (per leg)	R <sub>θJC</sub>	DC operation	3.5	°C/W
Approximate Weight	wt	-	2	g
Case Style		ITO-220AB		



**Green Products** 

#### Technical Data Data Sheet N0824, Rev. A



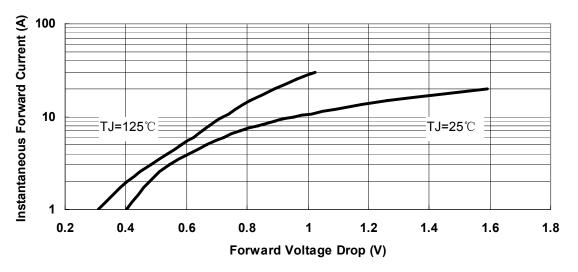


Fig.3-Typical Instantaneous Forward Voltage Characteristics



#### Technical Data Data Sheet N0824, Rev. A

### **Green Products**

#### DISCLAIMER:

1- The information given herein, including the specifications and dimensions, is subject to change without prior notice to improve product characteristics. Before ordering, purchasers are advised to contact the SMC - Sangdest Microelectronics (Nanjing) Co., Ltd sales department for the latest version of the datasheet(s).

2- In cases where extremely high reliability is required (such as use in nuclear power control, aerospace and aviation, traffic equipment, medical equipment, and safety equipment), safety should be ensured by using semiconductor devices that feature assured safety or by means of users' fail-safe precautions or other arrangement.

3- In no event shall SMC - Sangdest Microelectronics (Nanjing) Co., Ltd be liable for any damages that may result from an accident or any other cause during operation of the user's units according to the datasheet(s). SMC - Sangdest Microelectronics (Nanjing) Co., Ltd assumes no responsibility for any intellectual property claims or any other problems that may result from applications of information, products or circuits described in the datasheets.

4- In no event shall SMC - Sangdest Microelectronics (Nanjing) Co., Ltd be liable for any failure in a semiconductor device or any secondary damage resulting from use at a value exceeding the absolute maximum rating.

5- No license is granted by the datasheet(s) under any patents or other rights of any third party or SMC - Sangdest Microelectronics (Nanjing) Co., Ltd.

6- The datasheet(s) may not be reproduced or duplicated, in any form, in whole or part, without the expressed written permission of SMC - Sangdest Microelectronics (Nanjing) Co., Ltd.

7- The products (technologies) described in the datasheet(s) are not to be provided to any party whose purpose in their application will hinder maintenance of international peace and safety nor are they to be applied to that purpose by their direct purchasers or any third party. When exporting these products (technologies), the necessary procedures are to be taken in accordance with related laws and regulations.