### 1.0X0.5X0.2mm (0402)SMD CHIP LED LAMP

Part Number: APG1005SYC-T

Super Bright Yellow

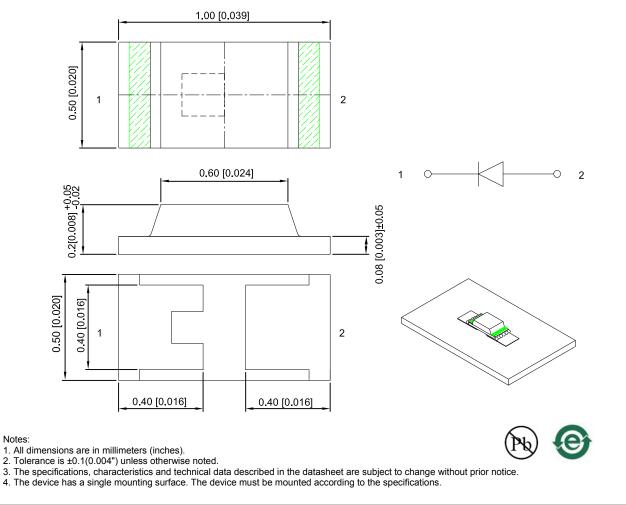
#### Features

- 1.0mmX0.5mm SMD LED, 0.2mm thickness.
- Low power consumption.
- Wide viewing angle.
- Compatible with automatic placement equipment.
- Ideal for backlight and indicator.
- Package: 4000pcs / reel.
- Moisture sensitivity level : level 3.
- RoHS compliant.

#### Description

The Super Bright Yellow source color devices are made with AlGaInP on GaAs substrate Light Emitting Diode.

#### **Package Dimensions**



SPEC NO: DSAM9854 APPROVED: Wynec REV NO: V.5B CHECKED: Allen Liu DATE: JUL/01/2016 DRAWN: L.T.Zhang PAGE: 1 OF 5 ERP: 1203013777

#### **Selection Guide**

Colocitori Galao								
Part No.	Emitting Color (Material)	Lens Type	lv (mcd) [2] @ 20mA		( )= -		Viewing Angle [1]	
			Min.	Тур.	201/2			
APG1005SYC-T	Super Bright Yellow (AlGaInP)	Water Clear	55	100	120°			

Notes:

θ1/2 is the angle from optical centerline where the luminous intensity is 1/2 of the optical peak value.
Luminous intensity / luminous Flux: +/-15%.
Luminous intensity value is traceable to CIE127-2007 standards.

#### Electrical / Optical Characteristics at TA=25°C

Symbol	Parameter	Emitting Color	Тур.	Max.	Units	Test Conditions
λpeak	Peak Wavelength	Super Bright Yellow	591		nm	I⊧=20mA
λD [1]	Dominant Wavelength	Super Bright Yellow	589		nm	I⊧=20mA
Δλ1/2	Spectral Line Half-width	Super Bright Yellow	15		nm	IF=20mA
С	Capacitance	Super Bright Yellow	25		pF	VF=0V;f=1MHz
VF [2]	Forward Voltage	Super Bright Yellow	2.05	2.4	V	I⊧=20mA
lr	Reverse Current	Super Bright Yellow		10	uA	VR=5V

Notes:

1. Wavelength: +/-1nm.

2. Forward Voltage: +/-0.1V. 3. Wavelength value is traceable to CIE127-2007 standards.

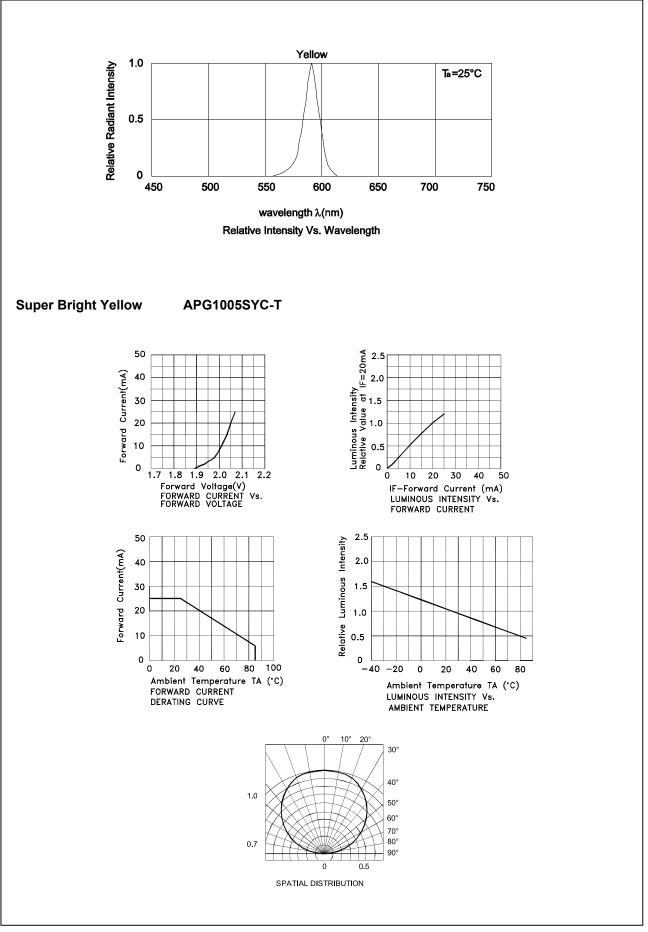
4. Excess driving current and / or operating temperature higher than recommended conditions may result in severe light degradation or premature failure.

#### Absolute Maximum Ratings at TA=25°C

Parameter	Values	Units		
Power dissipation	60	mW		
DC Forward Current	25	mA		
Peak Forward Current [1]	120	mA		
Reverse Voltage	5	V		
Operating Temperature	-40°C To +85°C			
Storage Temperature	-40°C To +85°C			

Notes:

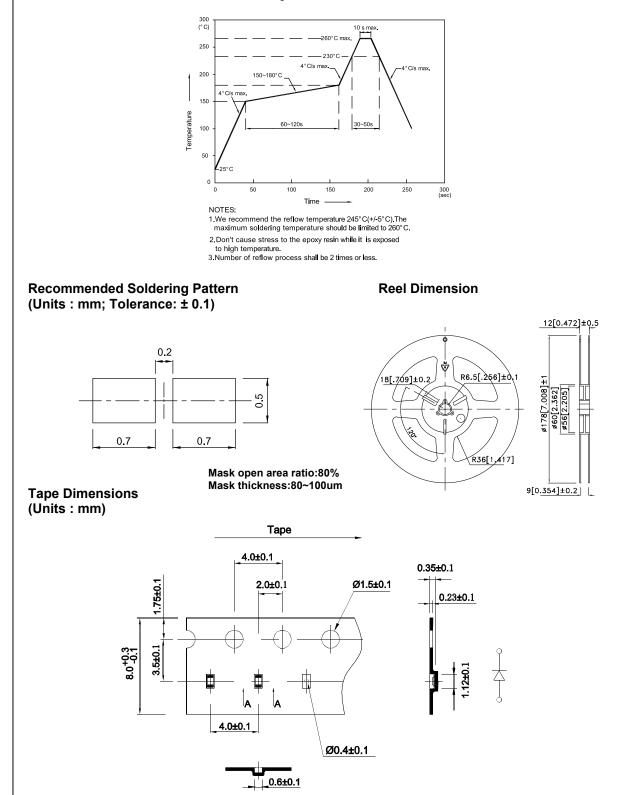
1.1/10 Duty Cycle, 0.1ms Pulse Width.
Relative humidity levels maintained between 40% and 60% in production area are recommended to avoid the build-up of static electricity – Ref JEDEC/JESD625-A and JEDEC/J-STD-033.



### APG1005SYC-T

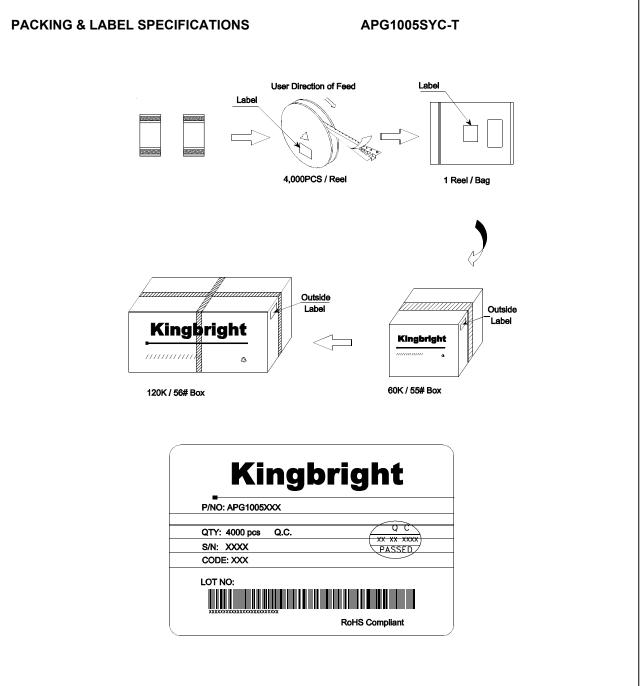
Reflow soldering is recommended and the soldering profile is shown below. Other soldering methods are not recommended as they might cause damage to the product.







REV NO: V.5B CHECKED: Allen Liu DATE: JUL/01/2016 DRAWN: L.T.Zhang



### Terms and conditions for the usage of this document

- 1. The information included in this document reflects representative usage scenarios and is intended for technical reference only.
- 2. The part number, type, and specifications mentioned in this document are subject to future change and improvement without notice. Before production usage customer should refer to the latest datasheet for the updated specifications.
- 3. When using the products referenced in this document, please make sure the product is being operated within the environmental and electrical limits specified in the datasheet. If customer usage exceeds the specified limits, Kingbright will not be responsible for any subsequent issues.
- 4. The information in this document applies to typical usage in consumer electronics applications. If customer's application has special reliability requirements or have life-threatening liabilities, such as automotive or medical usage, please consult with Kingbright representative for further assistance.
- 5. The contents and information of this document may not be reproduced or re-transmitted without permission by Kingbright.
- 6. All design applications should refer to Kingbright application notes available at http://www.KingbrightUSA.com/ApplicationNotes

DATE: JUL/01/2016 DRAWN: L.T.Zhang