LASER SENSORS

PHOTOELECTRIC

MICRO PHOTOELECTRIC SENSORS

AREA SENSORS

LIGHT CURTAINS / SAFETY COMPONENTS PRESSURE /

FLOW SENSORS INDUCTIVE PROXIMITY **SENSORS**

SENSOR OPTIONS

SIMPLE WIRE-SAVING UNITS

WIRE-SAVING SYSTEMS

MEASUREMENT SENSORS

STATIC ELECTRICITY PREVENTION DEVICES

LASER MARKERS

PLC

HUMAN MACHINE INTERFACES

ENERGY CONSUMPTION VISUALIZATION COMPONENTS

FA COMPONENTS

MACHINE VISION SYSTEMS

UV CURING SYSTEMS

Wafer Detection

Liquid Level Detection

Water Detection

Color Mark Detection Hot Melt Glue Detection

Ultrasonic

Small / Slim Object Detection Obstacle Detection

Other Products



SERIES

■ General terms and conditions...... F-7 Related Information ■ General precautions P.1501

■ Sensor selection guide P.885~ ■ Korea's S-mark......P.1506







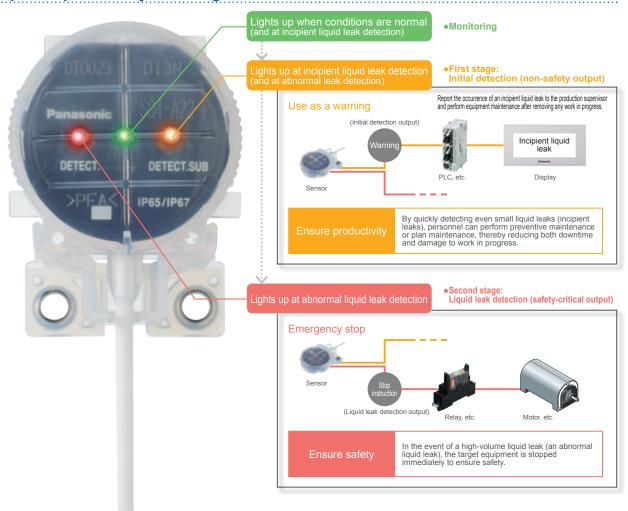


Conforming to SEMI-S2

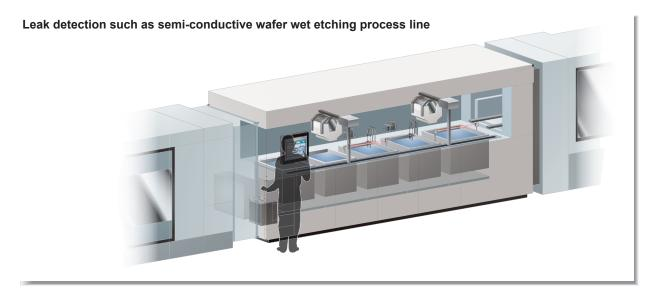


Two-stage detection × Safety certification

Improved productivity! Two-stage detection

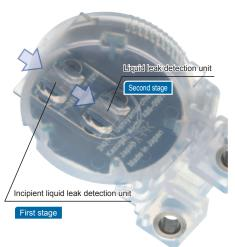


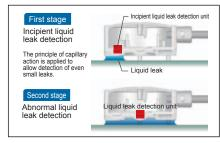
APPLICATIONS

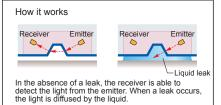


Two-stage detection addresses both incipient liquid leaks (by generating a warning) and abnormal liquid leaks (by initiating an emergency stop).

On the bottom of the sensor are two detection units, one located at the front and one at the center. If a liquid leak occurs in front of the sensor. the front detection unit will detect even a small incipient leak. When the leak increases in volume and reaches the center of the sensor, it will be detected as an abnormal leak. While previous implementations of two-stage liquid leak detection have relied on two separate sensors installed at different heights, the SQ4 delivers the same full-featured detection capability in a single sensor







The SQ4 can also detect human error (improper installation).

In addition to detecting liquid leaks, the **SQ4** can detect both human error (such as a failure to install the sensor) and sensor malfunctions. If the sensor itself or the sensor and its mounting bracket have become dislodged, have been improperly installed, or are suffering from a broken cable connection, light from the emitter will not reach the receiver, causing the device to generate the same output as if a liquid leak had occurred.

Knurling on the sides of the sensor head makes it easy to grip.

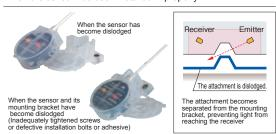
unit.



When conditions are normal Sensor light from the emitter is able to reach the receiver.



When the sensor has been installed improperly



The SQ4 can also be used alone.

The **SQ4** can also be used without a controller, allowing the benefits of two-stage detection to be added to existing equipment by augmenting or replacing existing detection systems.

FIBER SENSORS

LASER SENSORS

PHOTOELECTRIC SENSORS

MICRO PHOTOELECTRIC SENSORS

AREA SENSORS

LIGHT CURTAINS / SAFETY COMPONENTS PRESSURE / FLOW

SENSORS
INDUCTIVE
PROXIMITY
SENSORS

PARTICULAR

SENSOR OPTIONS

SIMPLE WIRE-SAVING UNITS

WIRE-SAVING SYSTEMS

MEASUREMENT SENSORS

STATIC ELECTRICITY PREVENTION DEVICES

LASER MARKERS

PLC

HUMAN MACHINE INTERFACES

ENERGY CONSUMPTION VISUALIZATION COMPONENTS

FA COMPONENTS

MACHINE VISION SYSTEMS

UV CURING

Selection Guide

Wafer Detection
Liquid Leak
Detection
Liquid Level

Water Detection

Color Mark Detection Hot Melt Glue Detection

Ultrasonic

Small / Slim Object Detection Obstacle Detection

Other Products

SQ4 EX-F70/

LASER **SENSORS**

PHOTOELECTRIC

MICRO PHOTOELECTRIC SENSORS

AREA SENSORS

LIGHT CURTAINS / SAFETY COMPONENTS PRESSURE / FLOW SENSORS

INDUCTIVE PROXIMITY **SENSORS**

SENSOR OPTIONS

SIMPLE WIRE-SAVING UNITS

WIRE-SAVING SYSTEMS

MEASUREMENT SENSORS STATIC ELECTRICITY

PREVENTION DEVICES

LASER MARKERS

PLC

HUMAN MACHINE INTERFACES

ENERGY CONSUMPTION VISUALIZATION COMPONENTS

FA COMPONENTS


MACHINE VISION SYSTEMS

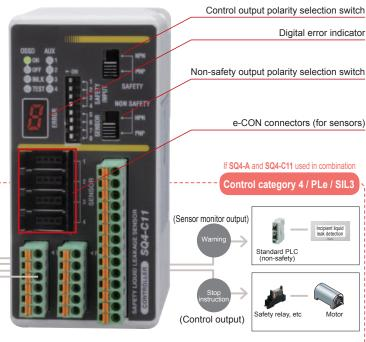
UV CURING SYSTEMS

Selection Wafer Detection Liquid Level Detection Water Detection Color Mark Detection Hot Melt Glue Detection

Ultrasonic Small / Slim Object Detection Obstacle Detection Other Products

The SQ4 is the first device of its kind in the industry* to earn safety certification, demonstrating that it delivers safety performance of the highest caliber.

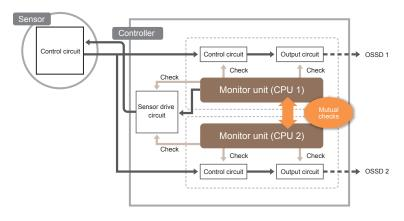




Dual CPUs deliver an advanced level of safety control.

If sensors used alone

The controller's two independent CPUs mutually check the unit's operating state, and redundant signal processing and output circuits ensure safety. Failure mode and effects analysis (FMEA)* further increases operational safety.



*FMEA comprises a systematic method for analyzing latent failures and defects so that they can be prevented from manifesting themselves.

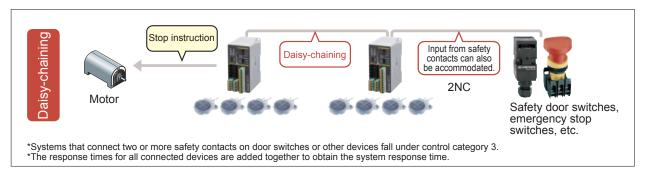
ISO 13849-1: 2006 Performance level (PL) applied in order to achieve the required risk reduction P2 P1 Star P2 Contribution to P1 risk reduction P2 P1 P2 High S: Severity of injury S1: Slight (normally reversible injury) S2: Serious (normally irreversible injury or death) F: Frequency and/or exposure to hazard F1: Seldom to less often and/or the exposure time is short F2: Frequent to continuous and/or the exposure time is long

Possibility of avoiding hazard or limiting harm

P1: Possible under specific conditions P2: Scarcely possible

Reduce wiring and lower costs by daisy-chaining controllers and other safety equipment.

The controller's safety input function can be used to connect wiring used to daisy-chain controllers together as well as input from safety contacts (2NC) on emergency stop switches, safety door switches, and other devices. In this way, safety output can be aggregated onto a single line to reduce safety circuit wiring and lower costs.



FIBER SENSORS

LASER SENSORS

PHOTOELECTRIC SENSORS

MICRO PHOTOELECTRIC SENSORS

AREA SENSORS

LIGHT CURTAINS / SAFETY COMPONENTS

PRESSURE / FLOW SENSORS INDUCTIVE PROXIMITY SENSORS

PARTICULAR USE SENSORS

SENSOR OPTIONS

SIMPLE WIRE-SAVING UNITS

WIRE-SAVING SYSTEMS

MEASUREMENT SENSORS

STATIC ELECTRICITY PREVENTION DEVICES

LASER MARKERS

PLC

HUMAN MACHINE INTERFACES

ENERGY CONSUMPTION VISUALIZATION COMPONENTS

FA COMPONENTS

MACHINE VISION SYSTEMS

UV CURING SYSTEMS

Selection Guide

Wafer Detection

Liquid Leak Detection Liquid Level Detection

Water Detection

Color Mark Detection Hot Melt Glue Detection

Ultrasonic

Small / Slim Object Detection Obstacle Detection

Other Products

EX-F70

LASER SENSORS PHOTO-ELECTRIC SENSORS MICRO PHOTO-

AREA SENSORS

LIGHT CURTAINS / SAFETY COMPONENTS PRESSURE / FLOW SENSORS

PARTICULAR USE SENSORS

SENSOR OPTIONS

SIMPLE WIRE-SAVING UNITS

MEASURE-MENT SENSORS STATIC ELECTRICITY

PREVENTION DEVICES LASER MARKERS

PLC

MACHINE INTERFACES ENERGY CONSUMPTION

COMPONENTS

MACHINE
VISION
SYSTEMS

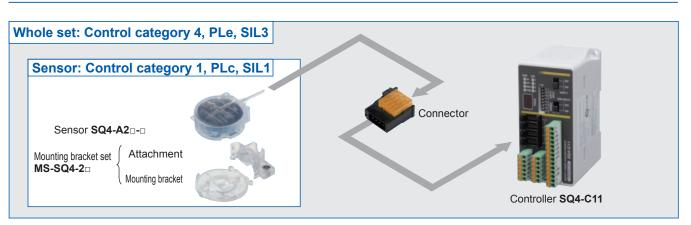
SYSTEMS UV CURING SYSTEMS

Selection Guide Wafer Detection Liquid Leak Detection Uniquid Leak Detection Water Detection Color Mark Detection Hot Melf Glue Detection Ultrasonic

SQ4 EX-F70/ EX-F60

Obstacle Detection

PRODUCT CONFIGURATION



ORDER GUIDE

Sensors

Туре	Appearance	Sensing object (Note 1)	Model No.	Output
For standard liquid	6.3	Water etc.	SQ4-A21-P	PNP open-collector transistor
For sta liquid	Material: Polypropylene	vvaler etc.	SQ4-A21-N	NPN open-collector transistor
For chemical liquid	635	Sulfuric acid, Hydrochloric acid, Phosphoric acid, Ammonia, Fluorinert (Note 2), Galden (Note 2) or Fluorine etc.	SQ4-A22-P	PNP open-collector transistor
For ch liquid	Material: PFA		SQ4-A22-N	NPN open-collector transistor

Notes: 1)The agents mentioned above are examples. It may not be detected depending on viscosity the agent. Before using this device, check the detecting liquid and installation condition.

2)Fluorinert™ is the world wide trademark of 3M. Galden is the world wide trademark of Solvay Solexis.

Mounting bracket set Make s

Make sure to purchase the sensor and controller as a set.

Tuno	Appearance				Sensing object	Model No.	
Type	Attachment		Mounting bracket		Sensing object		
For standard liquid		Material: Polypropylene	Rep	Material: PVC	Water etc.	MS-SQ4-21	
liquid				Material: PFA	Liquids with comparatively high surface tension such as Sulfuric acid, Hydrochloric acid, Phosphoric acid, and Ammonia	MS-SQ4-22	
For chemical			Rela		Liquids with comparatively low surface tension such as Fluorinert (Note), Galden (Note), and Hydrogen fluoride	MS-SQ4-23	
	Material: PFA			Material: PVC	Liquids such as low-concentration hydrogen fluoride	MS-SQ4-24	

Note: Fluorinert™ is the world wide trademark of 3M. Galden is the world wide trademark of Solvay Solexis.

Connectors Make sure to purchase the connector when using the controller.

Designation	Model No.	Description
Hook-up	CN-EP2	For SQ4-A21 -□ (PVC cable) It is used to connect to the controller. Yellow 5 pcs. per set
connector (e-CON)	CN-EP3	For SQ4-A22- □ (PFA cable) It is used to connect to the controller. Orange 5 pcs. per set

Controller

Туре	Appearance	Model No.	Description
Safety controller		SQ4-C11	Up to 4 safety liquid leak sensors can be connected. Control Category 4, Ple SIL3

Hook-up connector

• CN-EP2 • CN-EP3





SPECIFICATION

Sensors

	Туре	For standard liquid	For chemical liquid		
. No.	PNP output	SQ4-A21-P	SQ4-A22-P		
Item Fig. 1998	NPN output	SQ4-A21-N	SQ4-A22-N		
Sensing object		Water (Standard liquid) (Note 2)	Sulfuric acid, Hydrochloric acid,Phosphoric acid, Ammonia, Fluorinert (Note 3), Galden (Note 3), Hydrofluoric acid etc. (Note 2)		
Supply voltage		12 to 24 V DC ±10 % F	Ripple P-P 10 % or less		
Current consur	nption	30 mA	or less		
Utilization cate	gory	DC-12,	DC-13		
Leakage detection output (Abnormal leakage detection, Safety output)		<pnp output="" type=""> PNP open-collector transistor Maximum source current: 50 mA Applied voltage: Same as the supply voltage (between detection output and +V) Residual voltage: 2.5 V or less (at 50 mA source current) APPN output type> NPN open-collector transistor Maximum sink current: 50 mA Applied voltage: Same as the supply voltage (between detection output and +V) Residual voltage: 2 V or less (at 50 mA sink or restriction output and the properties of the pr</pnp>			
Response	e time	10 ms or less			
Output operation		ON when initial detection, OFF when detection leakage or wrong installation			
Initial leakage detection output (Initial leakage, Non-safety output) Response time		<pnp output="" type=""> PNP open-collector transistor Maximum source current: 50 mA Applied voltage: Same as the supply voltage (between detection auxiliary output and +V) Residual voltage: 2.5 V or less (at 50 mA source current) <pnpn output="" type=""> Maximum sink current: 50 mA Applied voltage: Same as the supply voltage (between detection auxiliary output Residual voltage: 2 V or less (at 50 mA sink current) Residual voltage: 2 V or less (at 50 mA sink current)</pnpn></pnp>			
		50 ms or less			
Output op	peration	ON when normal condition, OFF when initial detection or accidental leakage			
Protection		IP65 / IP67 (IEC)			
Ambient temperature		-10 to +55 °C +14 to +131 °F (No dew condensation or icing allowed) (Note 4), Storage: -10 to +55 °C +14 to +131 °F			
Ambient humidity		35 to 85 % RH, Storage: 35 to 85 % RH			
Emitting element		Infrared LED (modulated)			
Material		Enclosure: Polypropylene	Enclosure: PFA		
Cable		0.18 mm² 4-core PVC cabtire cable, 2 m 6.562 ft long	0.1 mm² 4-core PFA cabtyre cable, 2 m 6.562 ft long		
Weight		Net weight: 45 g approx., Gross weight: 110 g approx.			

Notes: 1) Where measurement conditions have not been specified precisely, the conditions used were an ambient temperature of +20 °C +68 °F.

2) The agents mentioned above are examples. It may not be detected depending on viscosity the agent. Before using this device, check the detecting liquid and installation condition.

3) Fluorinert™ is the world wide trademark of 3M. Galden is the world wide trademark of Solvay Solexis.

4) Liquid being detected should be also kept within the rated ambient temperature range.

FIBER SENSORS

LASER SENSORS

PHOTO-ELECTRIC SENSORS

AREA SENSORS

LIGHT CURTAINS / SAFETY COMPONENTS

PRESSURE / FLOW SENSORS

INDUCTIVE PROXIMITY SENSORS

SENSOR OPTIONS

WIRE-SAVING SYSTEMS

MEASURE-MENT SENSORS

LASER MARKERS

PLC

HUMAN MACHINE INTERFACES

FA COMPONENTS

MACHINE VISION SYSTEMS

Selection Guide Wafer Detection Liquid Level Detection Water Detection

Hot Melt Glue Detection Ultrasonic Small / Slim Object Detection

Color Mark Detection

LASER SENSORS

PHOTO-ELECTRIC SENSORS

AREA SENSORS LIGHT CURTAINS / SAFETY COMPONENTS

PRESSURE / FLOW SENSORS

SENSOR OPTIONS SIMPLE WIRE-SAVING UNITS

MEASURE-MENT SENSORS

LASER MARKERS

PLC

HUMAN MACHINE INTERFACES

FA COMPONENTS MACHINE VISION SYSTEMS

UV CURING SYSTEMS

Selection Guide Wafer Detection Liquid Level Water Detection Color Mark Detection Hot Melt Glue Detection Ultrasonic Small / Slim Object Detection Obstacle Detection

SPECIFICATION

Controller

Model No.		SQ4-C11			
· ·	International standard	ISO 13849-1 (Category 4, PLe), IEC 61508-1 to 7 (SIL3)			
Applicable standards	Japan	JIS B 9705-1 (Category 4), JIS C 0508-1 to 7 (SIL3)			
	Europe (EU) (Note 2)	EN 55011 Class A, EN 61000-6-2, EN 50178, EN ISO 13849-1 (Category 4, PLe), EN 61508-1 to 7 (SIL3)			
able	North America (Note 3)	ANSI/UL 508, CAN/CSA C22.2 No.14			
pplic	South Korea	S1-G-1-2009, S2-W-5-2009			
<	SEMI	Conforming to SEMI-S2-0310a			
Pow	ver voltage	24 V DC ⁺¹⁰ ₋₁₅ % Ripple P-P 10 % or less			
Con	sumption current	200 mA or less			
Control output [OSSD 1 (Y1), OSSD 2 (Y2)]		PNP open-collector transistor / NPN open-collector transistor (switch method) <selecting output="" pnp=""> • Maximum source current: 200 mA • Applied voltage: Same as power voltage (between control output to +V) • Residual voltage: 2.5 V or less (at 200 mA source current) PNP open-collector transistor (switch method) <selecting npn="" output=""> • Maximum sink current: 200 mA • Applied voltage: Same as power voltage (between control output to 0 V) • Residual voltage: 2.0 V or less (at 200 mA sink current)</selecting></selecting>			
	Response time	20 ms or less (excluding the response time of the sensor)			
	Operation mode (Output operation)	ON when inntial detection, OFF when detection leakage or wrong installation			
	Utilization category	DC-12, DC-13			
Sensor monitor output (AUX1, 2, 3, 4, Non-safety output)		PNP open-collector transistor / NPN open-collector transistor (switch method) <selecting output="" pnp=""> • Maximum source current: 60 mA • Applied voltage: Same as power voltage (between sensor monitor output to +V) • Residual voltage: 2.5 V or less (at 60 mA source current) PNP open-collector transistor (switch method) * Selecting NPN output> • Maximum sink current: 60 m A • Applied voltage: Same as power voltage (between sensor monitor output to 0 V) • Residual voltage: 2.0 V or less (at 60 mA sink current)</selecting>			
	Response time	100 ms or less (excluding the response time of the sensor)			
	Operation mode (Output operation)	ON when normal condition, OFF when initial detection or accidental leakage			
	Utilization category	DC-12, DC-13			
Loc	kout output	OFF for lockout (Rating: Same as sensor monitor output)			
Aux	iliary output	Negative logic output of control output 1 / 2 (OSSD 1 / 2) (Rating: Same as sensor monitor output) [Auxiliary output ON when control output 1 / 2 (OSSD 1/2) is OFF]			
Fun	ctions	Interlock / lockout cancel / Test input / External device monitor / Safety input / Control output polarity selection / Non-safety output polarity selection / Sensor connection number setting			
Protection		IP20 (IEC) (However, it should be in IP54 protection structure of control panel)			
Ambient temperature		-10 to +55 °C +14 to +131 °F (No dew condensation or icing allowed), Storage: -10 to +55 °C +14 to +131 °F			
Ambient humidity		35 to 85 % RH, Storage: 35 to 85 % RH			
PFH	I D	2.55 × 10 ⁻⁹ (when connecting 4 safety liquid connecting sensors)			
MT	ΓFd	100 years or more			
Mat	erial	Main unit case: PC / ABS (alloy)			
Wei	ght	Net weight: 170 g approx., Gross weight: 440 g approx.			
Notes	s: 1) Where measurement co	onditions have not been specified precisely, the conditions used were an ambient temperature of +20 °C +68 °F.			

2) Regarding EU Machinery Directive, a Notified Body, TÜV SÜD, has certified with the type examination certificate.

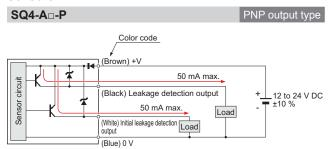
3) With regards to the standards in the US, under the US regulation 29 CFR 1910.7, TÜV SÜD, a Nationally Recognized Testing Laboratory (NRTL) certified by OSHA, has certified with the safety certificate based on UL / ANSI standards.

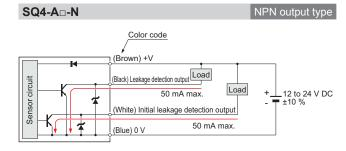
With regards to the standards in Canada, under the safety regulations based on CEC (Canadian Electric Code), TÜV SÜD, a Certification Body accredited by SCC, has certified with the safety certificate based on CSA standards.

EX-F70/ EX-F60

I/O CIRCUIT AND WIRING DIAGRAMS

Sensors

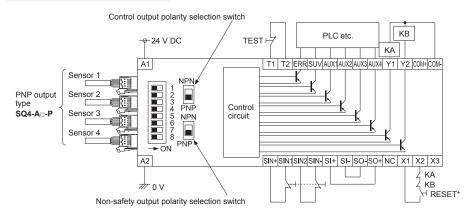




Controller

SQ4-C11 Controller

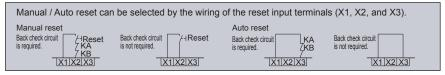
For operation with PNP output



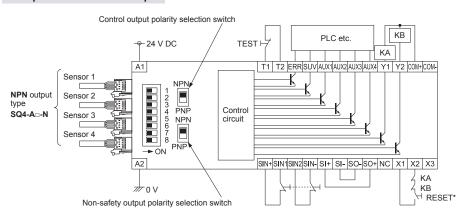
KA, KB: External devices

Forced guide relay, magnet contactor or monitored valve

*RESET



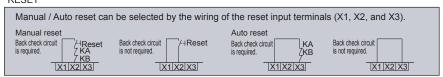
For operation with NPN output



KA, KB: External devices

Forced guide relay, magnet contactor or monitored valve

*RFSFT



FIBER SENSORS

LASER SENSORS

PHOTO-ELECTRIC SENSORS MICRO

AREA SENSORS

UGHT CURTAINS / SAFETY COMPONENTS PRESSURE / FLOW SENSORS

INDUCTIVE PROXIMITY SENSORS

SENSORS PARTICULAR

> SENSOR OPTIONS

SIMPLE MIDE SAVING

WIRE-SAVING SYSTEMS

MEASURE-MENT SENSORS

STATIC ELECTRICITY PREVENTION DEVICES

LASER MARKERS

PLC

HUMAN MACHINE INTERFACES ENERGY CONSUMPTION VISUALIZATION COMPONENTS

FA COMPONENTS

> MACHINE VISION SYSTEMS

UV CURING SYSTEMS

Selection Guide Wafer Detection Liquid Leak Detection Liquid Level Detection

Water Detection Color Mark Detection Hot Melt Glue Detection

Ultrasonic

Small / Slim Object Detection Obstacle Detection

Other Products

EX-F70/ EX-F60

LASER SENSORS

PHOTO-ELECTRIC SENSORS MICRO PHOTO-ELECTRIC SENSORS

AREA SENSORS

CURTAINS / SAFETY COMPONENTS PRESSURE / FLOW SENSORS

INDUCTIVE PROXIMITY SENSORS PARTICULAR USE

SENSOR OPTIONS

SIMPLE WIRE-SAVING UNITS

MEASURE-MENT SENSORS

SENSORS

STATIC
ELECTRICITY
PREVENTION
DEVICES

LASER MARKERS

PLC

HUMAN MACHINE INTERFACES

VISUALIZATION COMPONENTS FA COMPONENTS

MACHINE VISION SYSTEMS

CURING SYSTEMS

Guide
Wafer
Detection
Liquid Leak
Detection
Liquid Level
Detection
Water
Detection
Color Mark
Detection

Hot Melt Glue Detection Ultrasonic

Small / Slim Object Detection Obstacle Detection Other Products

> SQ4 EX-F70/

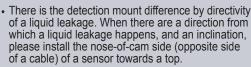
PRECAUTIONS FOR PROPER USE

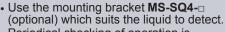
Refer to p.1501 for general precautions.

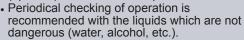


- This product is a sensor for detecting leak of fluids.
- When this product is used with safety devices, construct the system such that the device itself.
- Before using this device, check whether the device performs properly with the functions and capabilities as per the design specifications.
- Avoid using this device in an explosive atmosphere because this product does not have an explosive-proof protective construction.

Installation





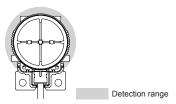


 The amount of detection may change with the conditions of the installation surface.

Be sure to use the mounting bracket MS-SQ4 (optional) when installing this device to avoid
 human error, etc. Reliable detection cannot be
 guaranteed when this sensor is used alone.

Leakage detection condition and variation factor

- Leak detection part of this product properly detects the leakage in the following condition.
 - 1. Detection range: Area except backward of this product (liquid must enter to the detection range)
- 2. Material of installation surface: Hard vinyl chloride or Stainless steel
- Surface condition for installation:
 Glossy surface (surface roughness: corresponding 0.4 μmRa) and clean surface.
- 4. Installation surface angle: Horizontal

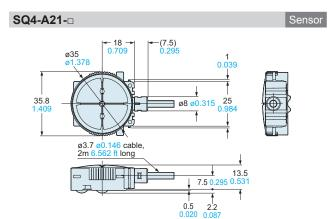


- This product may not detect properly liquid in following element.
- Liquid kind, consistency (surface tension) and air bubble incorporation.
- Material, roughness, angle, dirtiness and liquid absorption of surface of installed surface of sensor.
- 3. Wrong selection of dedicated mounting bracket.
- Check the detecting liquid and the installation condition before use.

DIMENSIONS (Unit: mm in)

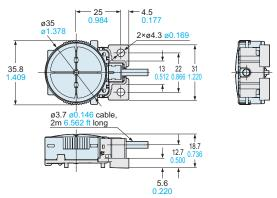
The CAD data in the dimensions can be downloaded from our website.

SQ4-A22-□

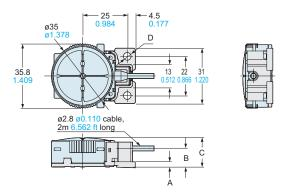


← 18 − 0.709 ø35 ø1.378 ø2.8 ø0.110 cable, 2m 6.562 ft long 7.5 0.295 0.531 2.2 0.087

Assembly dimensions with mounting bracket for MS-SQ4-21



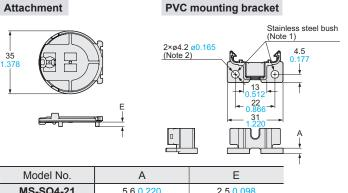
Assembly dimensions with mounting bracket



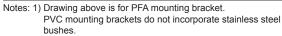
Mounting bracket set model No.	А	В	С	D
MS-SQ4-22	5.4 0.213	12.7 0.500	18.7 0.736	2×ø4.2 ø0.165
MS-SQ4-23	3.4 0.134	10.5 0.413	16.5 0.650	2×ø4.3 ø0.169
MS-SQ4-24	5.6 0.220	12.7 0.500	18.7 0.736	2×ø4.3 ø0.169

SQ4-C11 Controller

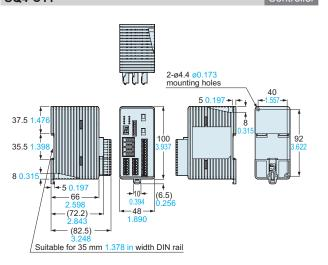
MS-SQ4-□ Mounting bracket set



1.378		13 0.512 0.866 1,220	
Model No.	Α	Е	
MS-SQ4-21	5.6 0.220	2.5 0.098	
MS-SQ4-22	5.4 0.213	2.5 0.098	
MS-SQ4-23	3.4 0.134	0.3 0.012	
MS-SQ4-24	5.6 0.220	2.5 0.098	



2) The size of mounting holes is ø4.3 mm ø0.169 in



LASER SENSORS

MICRO PHOTO-ELECTRIC SENSORS

AREA SENSORS

LIGHT CURTAINS / SAFETY COMPONENTS PRESSURE / FLOW SENSORS

INDUCTIVE PROXIMITY SENSORS

SENSOR OPTIONS

WIRE-SAVING SYSTEMS

MEASURE-MENT SENSORS

DEVICES LASER MARKERS

PLC

HUMAN MACHINE INTERFACES

FA COMPONENTS MACHINE

VISION SYSTEMS

Wafer Detection Water Detection

Color Mark Detection Hot Melt Glue Detection Ultrasonic

Obstacle Detection