

Technical Data Data Sheet N0612. Rev. - Green Products

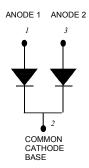
30CPQ035 30CPQ040 30CPQ045 SCHOTTKY RECTIFIER

Applications:

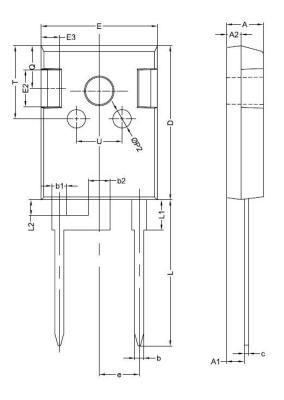
- Switching power supply
- Converters
- Free-Wheeling diodes
- Reverse battery protection

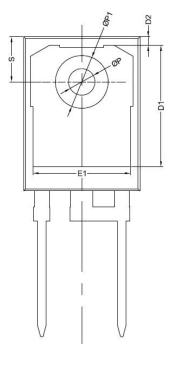
Features:

- 150 °C T_J operation
- Low forward voltage drop
- High purity, high temperature epoxy encapsulation for enhanced mechanical strength and moisture resistance
- High frequency operation
- Guard ring for enhanced ruggedness and long term reliability
- Green Products in Compliance with the RoHS Directive
- This is a Pb Free Device
- All SMC parts are traceable to the wafer lot
- Additional testing can be offered upon request



Mechanical Dimensions: In mm





SYMBOL	MIN.	TYP.	MAX.
Α	4.80	5.00	5.20
A1	2.21	2.41	2.61
A2	1.90	2.00	2.10
b	1.10	1.20	1.35
b1		2.00	
b2		3.00	
С	0.55	0.60	0.75
<u>c</u> D D1	20.80	21.00	21.20
D1		16.55	
D2 E E1		1.20	
E	15.6	15.8	16.0
E1		13.30	
E2		5.00	
E3		2.50	
е		5.44	
L	19.42	19.92	20.42
L1 L2 P P1		4.13	
L2		2.15	
P	3.50	3.60	3.70
P1	-	-	7.40
P2		2.50	
P2 Q S T		5.80	
S	6.05	6.15	6.25
		10.00	
П		6.20	


TO-247AC (HD)

- China Germany Korea Singapore United States
 - http://www.smc-diodes.com
 sales@ smc-diodes.com



Technical Data Data Sheet N0612, Rev. - **Green Products**

Marking Diagram:



Where XXXXX is YYWWL

30 = Forward Current (30A)

C = Configuration PQ = Device Type

035 = Reverse Voltage (35V)

 SSG
 = SSG

 YY
 = Year

 WW
 = Week

 L
 = Lot Number

Cautions: Molding resin

Epoxy resin UL:94V-0

Ordering Information:

Device	Package	Shipping	
30CPQ035	TO-247AD (Pb-Free)	25pcs/ tube	

For information on tape and reel specifications, including part orientation and tape sizes, please refer to our Tape and Reel Packaging Specification.

Maximum Ratings:

Characteristics	Symbol	Condition	Max.	Units
Peak Repetitive Reverse Voltage	V_{RRM}		35(30CPQ035)	
Working Peak Reverse Voltage DC Blocking Voltage	V_{RWM}	-	40(30CPQ040)	V
DC Blocking Voltage	V _R		45(30CPQ045)	
Average Forward Current	I _{F(AV)}	50% duty cycle @T _C = 124°C, rectangular wave form	30	Α
Peak One Cycle Non-Repetitive Surge Current(peg leg)	I _{FSM}	8.3 ms, half Sine pulse	318	А

- China Germany Korea Singapore United States
 - http://www.smc-diodes.com sales@ smc-diodes.com •



Technical Data Data Sheet N0612, Rev. - Green Products

Electrical Characteristics:

Characteristics	Symbol	Condition	Max.	Units
Forward Voltage Drop	V _{F1}	@ 15A, Pulse, T _J = 25 °C	0.54	V
(per leg) *	VF1	@ 30A, Pulse, T _J = 25 °C	0.68	v
	V _{F2}	@ 15A, Pulse, T _J = 125 °C	0.50	V
	V F2	@ 30A, Pulse, T _J = 125 °C	0.64	V
Reverse Current (per leg) *	I _{R1}	@V _R = rated V _R	1.00	mA
	IR1	T _J = 25 °C	1.00	ША
	I _{R2}	@V _R = rated V _R	70	mA
	IR2	T _J = 125 °C	70	ША
Junction Capacitance	C _T	$@V_R = 5V, T_C = 25 ^{\circ}C$	900	pF
(per leg)	01	f _{SIG} = 1MHz	300	Pi
Typical Series Inductance	Ls	Measured lead to lead 5 mm	7.5	nH
(per leg)	LS	from package body	1.5	1111
Voltage Rate of Change	dv/dt	-	10,000	V/μs

^{*} Pulse Width < 300 μ s, Duty Cycle <2%

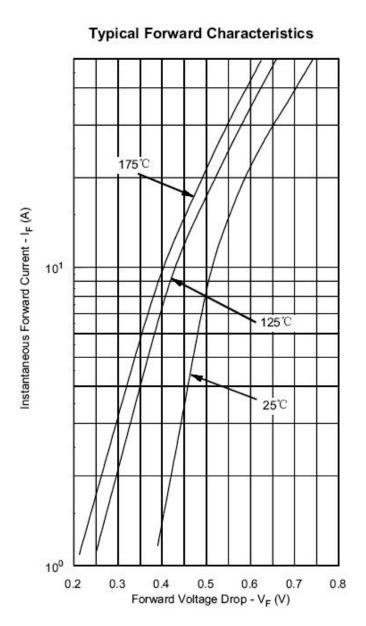
Thermal-Mechanical Specifications:

Characteristics	Symbol	Condition	Specification	Units
Junction Temperature	TJ	-	-55 to +150	°C
Storage Temperature	T _{stg}	-	-55 to +150	°C
Typical Thermal Resistance Junction to Case	В	R _{eJC} DC operation	2.2(peg leg)	°C/W
(per leg)	R _θ JC		1.10(peg device)	
Typical Thermal Resistance, case to Heat Sink	R _{θcs}	Mounting surface, smooth and greased	0.24	°C/W
Approximate Weight	wt	-	6.7	g
Case Style	TO-247AD			

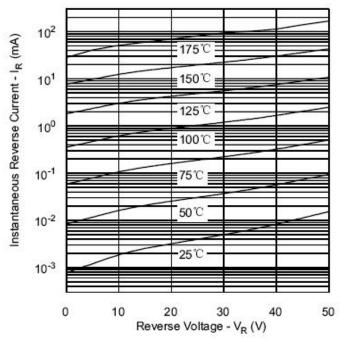
[•] http://www.smc-diodes.com - sales@ smc-diodes.com •

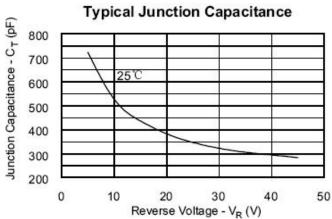


Technical Data Data Sheet N0612, Rev. - Green Products




Typical Reverse Characteristics





[•] China - Germany - Korea - Singapore - United States •

[•] http://www.smc-diodes.com - sales@ smc-diodes.com •



Technical Data
Data Sheet N0612. Rev. -

30CPQ045
Green Products

30CPQ035 30CPQ040

DISCLAIMER:

- 1- The information given herein, including the specifications and dimensions, is subject to change without prior notice to improve product characteristics. Before ordering, purchasers are advised to contact the SMC Sangdest Microelectronics (Nanjing) Co., Ltd sales department for the latest version of the datasheet(s).
- 2- In cases where extremely high reliability is required (such as use in nuclear power control, aerospace and aviation, traffic equipment, medical equipment, and safety equipment), safety should be ensured by using semiconductor devices that feature assured safety or by means of users' fail-safe precautions or other arrangement.
- 3- In no event shall SMC Sangdest Microelectronics (Nanjing) Co., Ltd be liable for any damages that may result from an accident or any other cause during operation of the user's units according to the datasheet(s). SMC Sangdest Microelectronics (Nanjing) Co., Ltd assumes no responsibility for any intellectual property claims or any other problems that may result from applications of information, products or circuits described in the datasheets.
- 4- In no event shall SMC Sangdest Microelectronics (Nanjing) Co., Ltd be liable for any failure in a semiconductor device or any secondary damage resulting from use at a value exceeding the absolute maximum rating.
- 5- No license is granted by the datasheet(s) under any patents or other rights of any third party or SMC Sangdest Microelectronics (Nanjing) Co., Ltd.
- 6- The datasheet(s) may not be reproduced or duplicated, in any form, in whole or part, without the expressed written permission of SMC Sangdest Microelectronics (Nanjing) Co., Ltd.
- 7- The products (technologies) described in the datasheet(s) are not to be provided to any party whose purpose in their application will hinder maintenance of international peace and safety nor are they to be applied to that purpose by their direct purchasers or any third party. When exporting these products (technologies), the necessary procedures are to be taken in accordance with related laws and regulations..