


DATASHEET

Ambient Light Sensor - Surface Mount EAALSDIC2012A2



Features

- Close responsively to the human eye spectrum
- · Light to Current, analog output
- Good output linearity across wide illumination range
- Low sensitivity variation across various light sources
- Operating temperature performance, -40°C to 85°C
- Wide supply voltage range, 1.8V to 5.5V
- Size: 1.6mm(L)*1.6mm(W)*0.55mm(H)
- RoHS compliant, Pb Free and halogen free package
- Compliance with EU REACH.

Description

The EAALSDIC2012A2 is consisting of a photodiode and a current amplification IC. Everlight Americas ALS series product is a good effective solution to the power saving of display backlighting of mobile appliances, such as the mobile phones, NB and PDAs. Due to the high rejection ratio of infrared radiation, the spectral response of the ambient light sensor is close to that of human eyes.

Applications

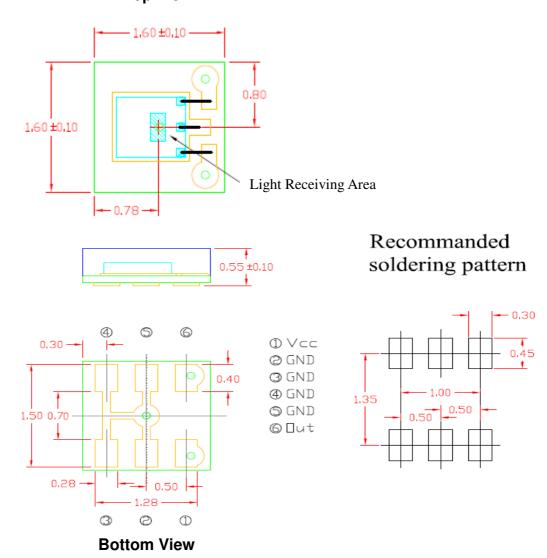
- Detection of ambient light to control display backlighting
 - Mobile devices mobile phones, PDAs

 - Computing device TFT LCD monitor for Notebook computer
 Consumer device TFT LCD TV, plasma TV, video camera, digital camera, toys
- Automatic residential and commercial management
- Automatic contrast enhancement for electronic signboard
- Ambient light monitoring device for daylight and artificial light
 - Street light, CCD/CCTV



Package Dimensions

Top View



Note: Tolerances unless mentioned ±0.1mm. Unit = mm



Absolute Maximum Ratings (Ta=25℃)

Parameter	Symbol	Rating	Unit	
Supply Voltage	V _{CC}	-0.5 ~ 6.0	V	
Output Voltage	V_{O}	$0 \sim V_{CC}$ -0.8	V	
Output Photo Current	I _{PH}	0 ~ 5	mA	
Operating Temperature	T_{opr}	-40 ~ +85	$^{\circ}\! \mathbb{C}$	
Storage Temperature	T_{stg}	-40 ~ +100	$^{\circ}$	
Soldering Temperature	T_{sol}	260	$^{\circ}$	

Note: For detail reflow time and the recommended temperature profile, please refer to page 8.

Recommended Operating Conditions

Parameter	Symbol	Rating	Unit	
Supply Voltage	V_{CC}	1.8 ~ 5.5	V	
Operating Temperature	T_{opr}	-40 ~ +85	$^{\circ}\!\mathbb{C}$	



Electro-Optical Characteristics (Ta=25℃)

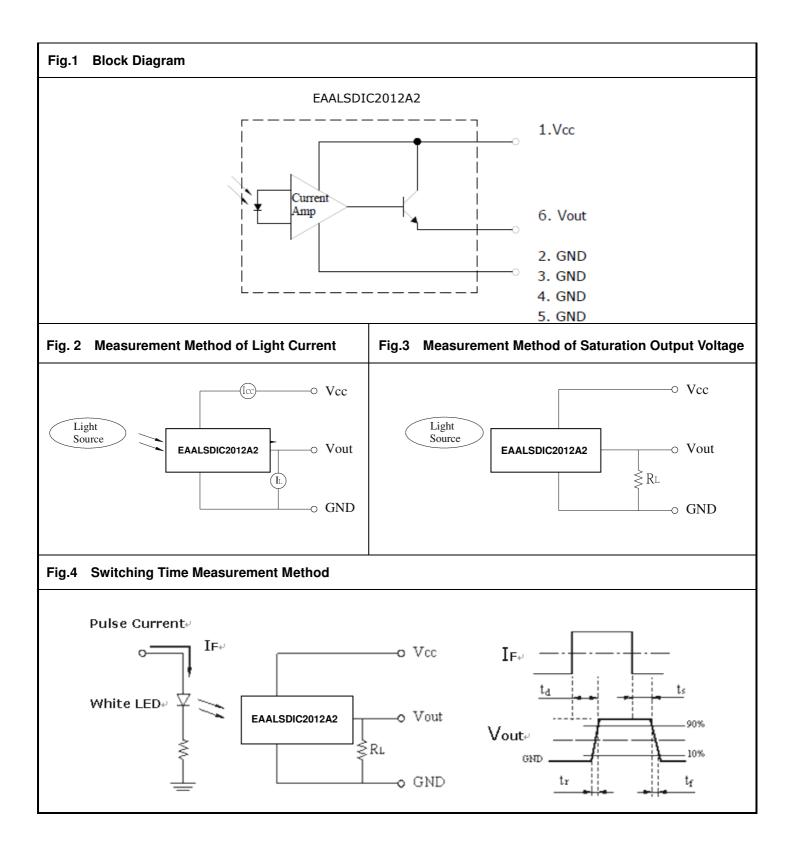
Para	meter	Symbol	Min.	Тур.	Max.	Unit	Condition
Supply	Current	I _{CC}		480	950	μΑ	V_{CC} =3V; E_V =1000Lux R_L =1K Ω (Note2)
Dark (Current	I_D			100	nA	$V_{CC}=3V$; $E_V=0Lux$
Light Current		I _{PH1}	40	60	80	μΑ	V_{CC} =3V; E_V =100Lux (Note1, Fig. 2)
		I _{PH2}		96		μΑ	V_{CC} =3V; E_{V} =100Lux (Note2, Fig. 2)
		I _{PH3}	400	600	800	μΑ	V_{CC} =3V; E_V =100Lux (Note2, Fig. 2)
		I _{PH4}	360		950	μΑ	V_{CC} =3V; E_V =1000Lux (Note1, Fig. 2)
Photocur	rent Ratio	I_{PH2}/I_{PH1}		1.6			
Saturation C	output Voltage	V _O	2.20	2.35		V	V_{CC} =3V; E_V =100Lux R_L =150K Ω (Fig. 3)
Peak Sensitiv	ity Wavelength	λ_{P}		580		nm	
Switching Time	Rise Time	t _r		75		μS	V_{CC} =3V; E _V =1000Lux R_L =5KΩ _ (Fig. 4)
	Fall Time	t_f		200		μS	
	Delay Time	t_d		150		μS	
	Storage Time	t _s		65		μS	

Note:

^{1.} White Fluorescent light (Color Temperature = 6500K) is used as light source. However, White LED is substituted in mass production.

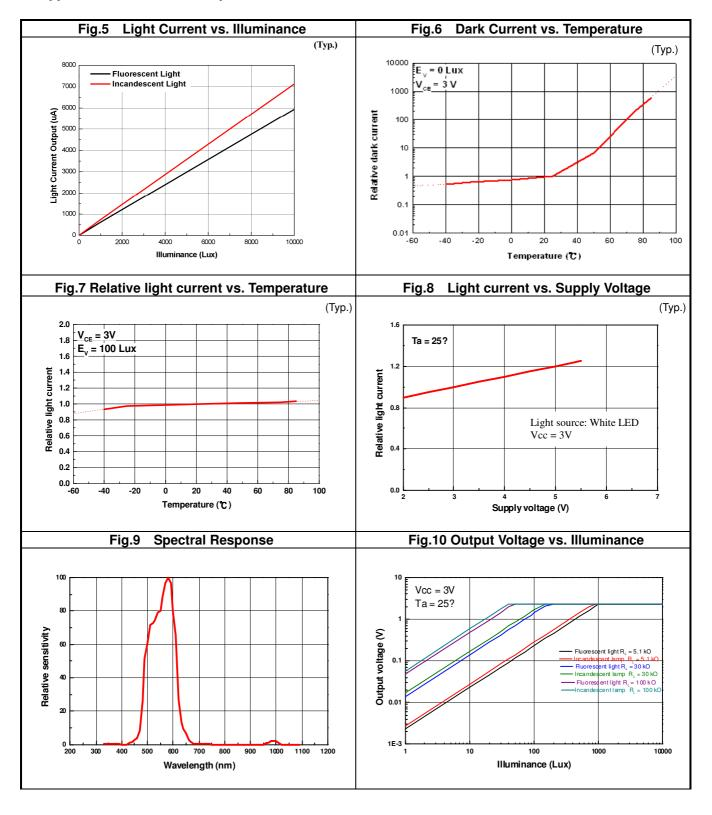
^{2.} Illuminance by CIE standard illuminant-A / 2856K, incandescent lamp.



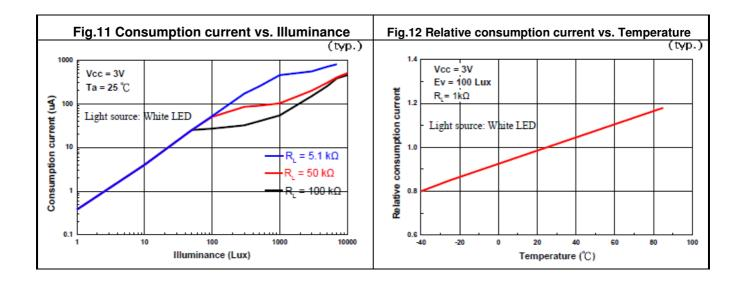




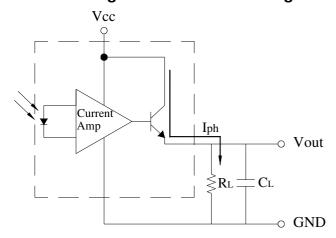
Typical Electrical and Optical Characteristics Curves







Converting Photocurrent to Voltage



Note:

- 1. The output voltage (Vout) is the product of photocurrent (IPH) and loading resistor (RL)
- 2. A right loading resistor shall be chosen to meet the requirement of maximum ambient light, and output saturation voltage:

$$V_{\text{out}}(\text{max.}) = I_{\text{out}}(\text{max.}) \times R_{\text{L}} \leqq V_{\text{out}}(\text{saturation}) \!=\! V_{\text{cc}} \!-\! 0.8 V$$

3. To avoid 60Hz ripple from fluorescent lamps, we suggest that the time constant must be greater than 0.5 second:

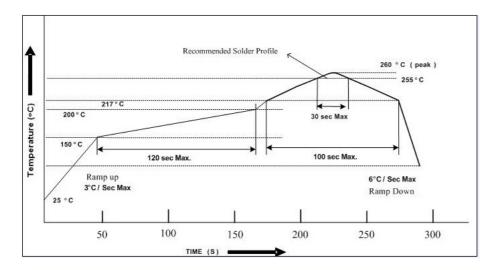
$$R_L \times C_L \geqq 0.5$$
 (empirical data)



Recommended method of storage

- 1. Do not open moisture proof bag before devices are ready to use.
- 2. Shelf life in sealed bag from the bag seal date: 18 months at $10\,^{\circ}\text{C}^{-30}\,^{\circ}\text{C}$ and < 90% RH.
- 3. After opening the package, the devices must be stored at 10 ℃~30 ℃ and 60%RH, and used within 1 year (floor life).
- 4. If the moisture absorbent material (desiccant material) has faded or unopened bag has exceeded the shelf life or devices (out of bag) have exceeded the floor life, baking treatment is required.
- 5. If baking is required, refer to IPC/JEDEC J-STD-033 for bake procedure or recommend the following conditions: 192 hours at $40\,^\circ\text{C}$ +5/ $-0\,^\circ\text{C}$ and < 5 % RH (reeled/tubed/loose units) or 96 hours at $60\,^\circ\text{C}$ ± $5\,^\circ\text{C}$ and < 5 % RH (reeled/tubed/loose units) or 24 hours at $125\,^\circ\text{C}$ ± $5\,^\circ\text{C}$, not suitable for reel or tubes.

Recommended Solder Profile



Notice:

- (1) Reflow soldering should not be done more than two times.
- (2) When soldering, do not put stress on the devices during heating.
- (3) After soldering, do not warp the circuit board.

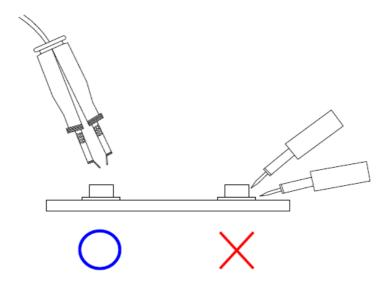


Soldering Iron

Each terminal is to go to the tip of soldering iron temperature less than 350° for 3 seconds within once in less than the soldering iron capacity 25W. Leave two seconds and more intervals, and do soldering of each terminal. Be careful because the damage of the product is often started at the time of the hand solder.

Repairing

Repair should not be done after the device have been soldered. When repairing is unavoidable, a double-head soldering iron should be used (as below figure). It should be confirmed beforehand whether the characteristics of the device will or will not be damaged by repairing.





Packing Quantity Specification

4000 PCS/ 1 Reel

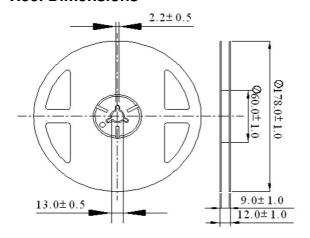
Label Format



· CPN: Customer's Product Number

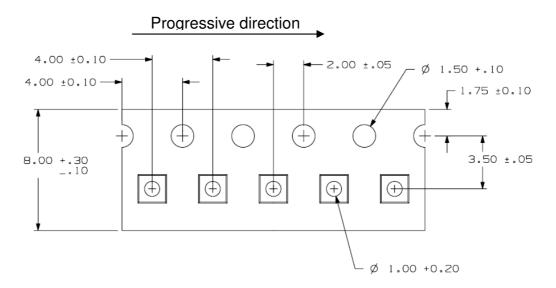
- P/N: Product NumberQTY: Packing Quantity
- CAT: Luminous Intensity Rank
- HUE: Dom. Wavelength Rank
- REF: Forward Voltage Rank
- LOT No: Lot Number
- · MADE IN TAIWAN: Production Place

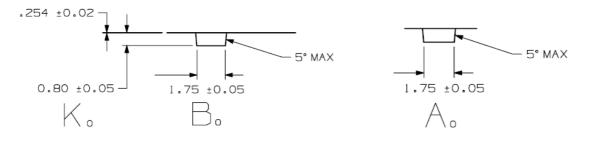
Reel Dimensions

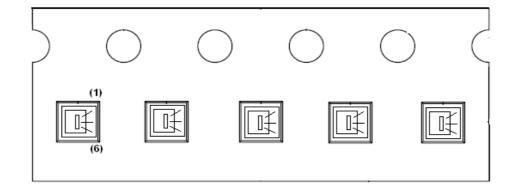




Tape Dimensions

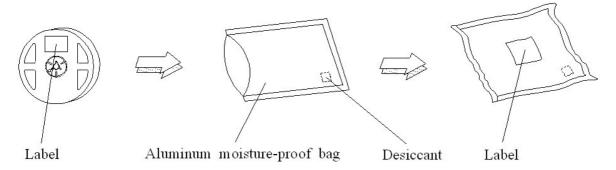








Moisture Resistant Packing Process



Note: Tolerances unless mentioned ±0.1mm. Unit = mm

Note:

- 1. Above specification may be changed without notice. Everlight Americas will reserve authority on material change for above specification.
- 2. When using this product, please observe the absolute maximum ratings and the instructions for using outlined in these specification sheets. Everlight Americas assumes no responsibility for any damage resulting from use of the product which does not comply with the absolute maximum ratings and the instructions included in these specification sheets.
- 3. These specification sheets include materials protected under copyright of Everlight Americas Inc. Please don't reproduce or cause anyone to reproduce them without Everlight Americas's consent.