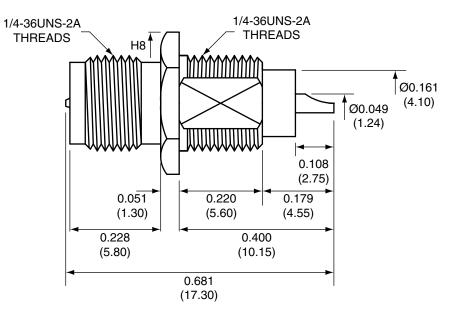
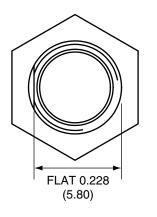
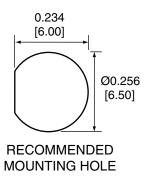
Description	Material	Finish
Body	Brass	Nickel
Pin	Brass	Gold
Insulation	PTFE	N/A
Nut	Brass	Nickel
Washer	Brass	Nickel

	REVISIONS			
REV	DESCRIPTION	DATE	APPV	
В	Updated footprint and dimensions; Added new title block	29-JUN-12	SAH	

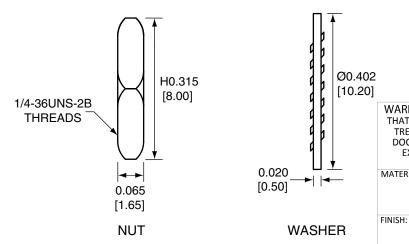






SIDE VIEW

**BACK VIEW** 



NOTES: (UNLESS OTHERWISE SPECIFIED)

- 1. ALL DIMENSIONS ARE IN INCHES [mm].
- 2. DIMENSIONS APPLY AFTER FINISHING.
- 3. MANUFACTURE TO BE COMPLIANT WITH EU ROHS DIRECTIVE.
- 4. SAFETY BREAK ALL SHARP CORNERS AND EDGES .02 MAXIMUM.

WARNING: THIS DRAWING CONTAINS PROPRIETARY INFORMATION THAT IS THE SOLE PROPERTY OF LINX TECHNOLOGIES, AND SHALL BE TREATED AS SUCH. NO DISCLOSURE OR REPRODUCTION OF THIS DOCUMENT IS PERMITTED, IN WHOLE OR IN PART, WITHOUT THE EXPRESS WRITTEN PERMISSION OF LINX TECHNOLOGIES OR ITS

DESIGNATED AGENTS.

MATERIAL:

TOLERANCES:
.020 [0.50] -2.00 [5.00] = ±.008 [0.20]
.200 [5.00] -1.200 [30.00] = ±.016 [0.40]
1.20 [30.0] -4.75 [120.0] = ±.024 [0.60]
4.75 [120.0] -12.40 [315.0] = ±.040 [1.0]

ANGLES: ±1°

TINISH:

**ENGR: S.HOGAN** 

DRAWN: B.MURPHY DT: 29-JUN-12

Linx

159 ORT LANE MERLIN, OR 97532

RP-SMA FEMALE BULKHEAD FRONT MOUNT WITH SOLDER POT

| (0.40| | 0.60| | 0.60| | 0.60| | ANGLES: ±1° | A | CONREVSMA004 | B | DT: 29-JUN-12 | SCALE: 2:1 | DO NOT SCALE DRAWING | SHEET 1 OF 1