

















# **LUXEON 5050**

# High lumen, high efficacy, multi-die emitter committed to lowering system cost

LUXEON 5050 is a multi-die package LED that provides high luminance from a single package to enable cost effective, single optic and directional fixture designs. LUXEON 5050 uses an industry standard 5050 surface mount package with smallest round Light Emitting Surface (LES). LUXEON 5050 comes in 70CRI, 80CRI and 90CRI with a wide range of CCTs, and offers hot-color targeting to ensure that the LEDs are within color target at application conditions of 85°C.



#### **FEATURES AND BENEFITS**

Smallest LES (4.6mm) enables good optic design for great punch
Enable highest efficacy system design by driving at low current
Hot-color targeting ensures color is with ANSI bin at 85°C
Binned within 3-step and 5-step MacAdam ellipse ensuring color uniformity
Compatible with low cost and high efficacy drivers

#### **PRIMARY APPLICATIONS**

Downlights
High Bay & Low Bay
Lamps
Outdoor
Spotlights

# **Table of Contents**

Ger	neral Product Information	3
	Product Test Conditions	3
	Part Number Nomenclature	3
	Lumen Maintenance	
	Environmental Compliance	3
Per	formance Characteristics	4
	Product Selection Guide	
	Optical Characteristics	4
	Electrical and Thermal Characteristics	5
Abs	olute Maximum Ratings	5
Cha	racteristics Curves	6
	Spectral Power Distribution Characteristics	6
	Light Output Characteristics	7
	Forward Current Characteristics	8
	Radiation Pattern Characteristics	9
Pro	duct Bin and Labeling Definitions	10
	Decoding Product Bin Labeling	11
	Luminous Flux Bins	10
	Color Bin Definitions	
	Forward Voltage Bins	12
Med	chanical Dimensions	12
Ref	low Soldering Guidelines	13
	JEDEC Moisture Sensitivity	13
	Solder Pad Design	14
Pac	kaging Information	14
	Pocket Tape Dimensions	14
	Reel Dimensions	15

#### **General Product Information**

#### **Product Test Conditions**

LUXEON 5050 LEDs are tested and binned with a DC drive current of 160mA at a junction temperature, T<sub>i</sub>, of 25°C.

#### Part Number Nomenclature

Part numbers for LUXEON 5050 follow the convention below:

L 1 5 0 - A A B B 5 0 2 4 0 0 0 0 0

Where:

A A - designates nominal ANSI CCT (27=2700K, 30=3000K, 40=4000K, 50=5000K, 57=5700K)

**B** B - designates minimum CRI (70=70CRI, 80=80CRI, 90=90CRI)

Therefore, the following part number is used for a LUXEON 5050, 3000K 80CRI:

L 1 5 0 - **3 0 8 0** 5 0 2 4 0 0 0 0 0

#### Lumen Maintenance

Please contact your local Sales Representative or Lumileds Technical Solutions Manager for more information about the long-term performance of this product.

## **Environmental Compliance**

Lumileds LLC is committed to providing environmentally friendly products to the solid-state lighting market. LUXEON 5050 is compliant to the European Union directives on the restriction of hazardous substances in electronic equipment, namely the RoHS Directive 2011/65/EU and REACH Regulation (EC) 1907/2006. Lumileds LLC will not intentionally add the following restricted materials to its products: lead, mercury, cadmium, hexavalent chromium, polybrominated biphenyls (PBB) or polybrominated diphenyl ethers (PBDE).

## **Performance Characteristics**

### **Product Selection Guide**

Table 1. Product performance of LUXEON 5050 at test current, T<sub>i</sub>=25°C.

NOMINAL	MINIMUM	LUMINOUS FLUX [2] (lm)		TYPICAL LUMINOUS	TEST CURRENT	PART NUMBER
CCT [1]	CRI	MINIMUM	TYPICAL	EFFICACY (lm/W)	(mA)	FART NOWIDER
3000K	70	521	572	146	160	L150-3070502400000
4000K	70	558	610	156	160	L150-4070502400000
5000K	70	558	610	156	160	L150-5070502400000
5700K	70	558	610	156	160	L150-5770502400000
2700K	80	459	504	129	160	L150-2780502400000
3000K	80	473	520	133	160	L150-3080502400000
4000K	80	521	550	140	160	L150-4080502400000
5000K	80	521	550	140	160	L150-5080502400000
2700K	90	402	429	110	160	L150-2790502400000
3000K	90	416	444	113	160	L150-3090502400000
4000K	90	443	473	121	160	L150-4090502400000

# **Optical Characteristics**

Table 2. Optical characteristics for LUXEON 5050 at test current. T<sub>i</sub>=25°C

PART NUMBER	TYPICAL TOTAL INCLUDED ANGLE [1]	TYPICAL VIEWING ANGLE [2]
L150-xxxx502400000	138°	116°

Notes for Table 2:

Notes for Table 1: 1. Correlated color temperature is based upon mounted die on highly reflective surface at  $T_i$ =25°C.

<sup>2.</sup> Lumileds maintains a tolerance of ±2 on CRI and ±7% on luminous flux measurements.

Total angle at which 90% of total luminous flux is captured.
 Viewing angle is the off axis angle from the LED centerline where the luminous intensity is ½ of the peak value.

### **Electrical and Thermal Characteristics**

Table 3. Electrical and thermal characteristics for LUXEON 5050 at test current, T<sub>i</sub>=25°C.

PART NUMBER	FORWARD VOLTAGE <sup>[1]</sup> (V <sub>f</sub> )			TYPICAL TEMPERATURE COEFFICIENT OF FORWARD	TYPICAL THERMAL RESISTANCE—JUNCTION TO	
PART NOIVIDER	MINIMUM	TYPICAL	MAXIMUM	VOLTAGE <sup>[2]</sup> (mV/°C)	SOLDER PAD (°C/W)	
L150-xxxx502400000	23.5	24.5	26.5	-17	1.9	

Notes for Table 3:

Lumileds maintains a tolerance of ±6% on forward voltage measurements.
 Measured between 25°C and 85°C.

# **Absolute Maximum Ratings**

Table 4. Absolute maximum ratings for LUXEON 5050.

Table 4. Absolute maximum ratings for LOXLON 3030.			
PARAMETER	MAXIMUM PERFORMANCE		
DC Forward Current [1, 2]	240mA		
Peak Pulsed Forward Current [1, 3]	300mA		
LED Junction Temperature [1] (DC & Pulse)	125°C		
ESD Sensitivity (ANSI/ESDA/JEDEC JS-001-2012)	Class 2		
Operating Case Temperature [1]	105°C		
LED Storage Temperature	-40°C to 105°C		
Reserve Voltage (V <sub>reverse</sub> )	LUXEON LEDs are not designed to be driven in reverse bias		

1. Proper current derating must be observed to maintain the junction temperature below the maximum allowable junction temperature.

2. Residual periodic variations due to power conversion from alternating current (AC) to direct current (DC), also called "ripple," are acceptable if the following conditions are met:

- The frequency of the ripple current is 100Hz or higher

- The average current for each cycle does not exceed the maximum allowable DC forward current

- The maximum amplitude of the ripple does not exceed the maximum peak pulsed forward current

3. At 10% duty cycle with pulse width of 10ms.

## **Characteristics Curves**

# Spectral Power Distribution Characteristics

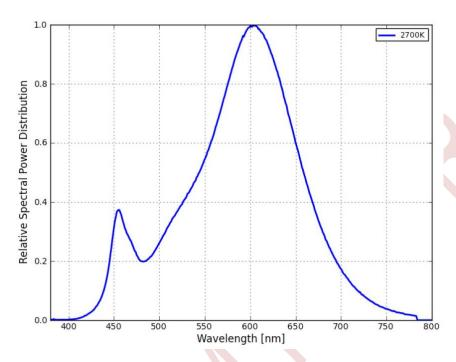


Figure 1. Typical normalized power vs. wavelength for L150-xxxx502400000 at test current, T<sub>j</sub>=25°C.

# **Light Output Characteristics**

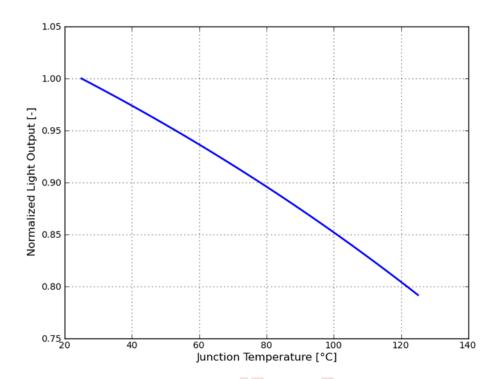


Figure 2. Typical normalized light output vs. junction temperature for L150-xxxx502400000 at test current.

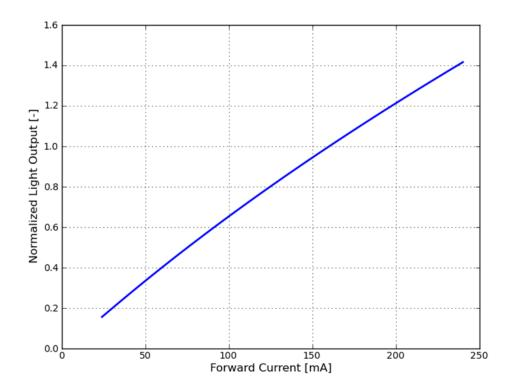


Figure 3. Typical normalized light output vs. forward current for L150-xxxx502400000, T<sub>i</sub>=25°C.

# Forward Current Characteristics

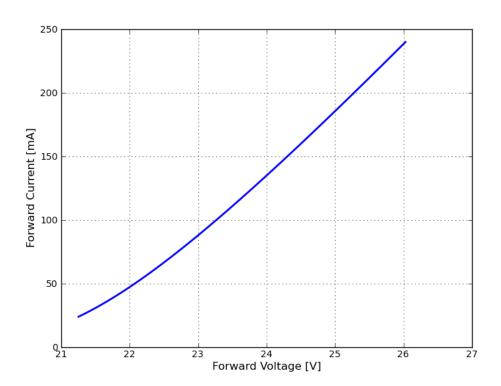


Figure 4. Typical forward current vs. forward voltage for L150-xxxx502400000, T<sub>j</sub>=25°C.

## **Radiation Pattern Characteristics**

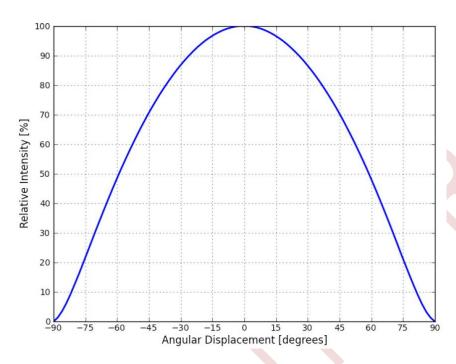


Figure 5. Typical radiation pattern for L150-xxxx502400000 at test current,  $T_j$ =25°C.

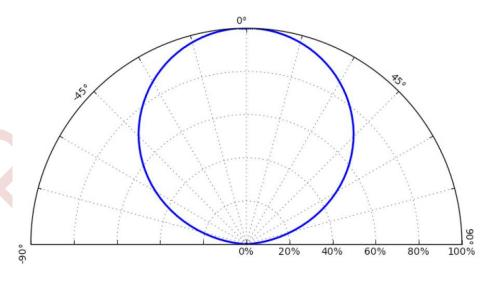


Figure 6. Typical polar radiation pattern for L150-xxxx502400000 at test current,  $T_j$ =25°C.

## **Product Bin and Labeling Definitions**

### **Decoding Product Bin Labeling**

In the manufacturing of semiconductor products, there are variations in performance around the average values given in the technical datasheet. For this reason, Lumileds bins the LED components for luminous flux or radiometric power, color point, peak or dominant wavelength and forward voltage.

LUXEON 5050 LEDs are labeled using a 3-digit alphanumeric CAT code following the format below:

#### A B C

#### Where:

- A designates luminous flux bin (example: H=450 to 500 lumens, L=600 to 650 lumens)
- **B** designates color bin (example: 3=3 SDCM, 5=5 SDCM parts)
- **C** designates forward voltage bin (example: A=23.5 to 25.0V)

Therefore, a LUXEON 5050 with a lumen range of 600 to 650, color bin of 3 and forward voltage range of 23.5 to 25.0V has the following CAT code:

#### L 3 A

#### Luminous Flux Bins

Table 5 lists the standard luminous flux bins for LUXEON 5050 LEDs. Although several bins are outlined, product availability in a particular bin varies by production run and by product performance. Not all bins are available in all CCTs.

Table 5. Luminous flux bin definitions for LUXEON 5050.

BIN	LUMINOUS FLUX [1] (lm)		
DIIV	MINIMUM	MAXIMUM	
G	400	450	
Н	450	500	
J	500	550	
К	550	600	
L	600	650	
М	650	700	
N	700	750	

Notes for Table 5:

<sup>1.</sup> Lumileds maintains a tolerance of  $\pm 6.5\%$  on luminous flux measurements.

## Color Bin Definitions

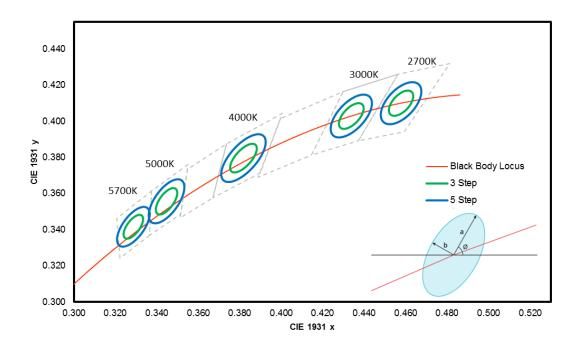


Figure 7. 3- and 5-step MacAdam ellipse illustration for hot-color targeting expected at 85°C.

Table 6. 3- and 5-step MacAdam ellipse color bin definitions for LUXEON 5050 at test current, hot color targeted at T<sub>i</sub>=85°C.

NOMINAL CCT	COLOR SPACE	CENTER POINT <sup>[1]</sup> (cx, cy)	MAJOR AXIS, a	MINOR AXIS, b	ELLIPSE ROTATION ANGLE, θ
2700K	Single 3-step MacAdam ellipse	(0.4578, 0.4101)	0.00810	0.00420	53.70°
3000K	Single 3-step MacAdam ellipse	(0.4338, 0.4030)	0.00834	0.00408	53.22°
4000K	Single 3-step MacAdam ellipse	(0.3818, 0.3797)	0.00939	0.00402	53.72°
5000K	Single 3-step MacAdam ellipse	(0.3447, 0.3558)	0.00822	0.00354	59.62°
5700K	Single 3-step MacAdam ellipse	(0.3287, 0.3417)	0.00745	0.00320	59.09°
2700K	Single 5-step MacAdam ellipse	(0.4578, 0.4101)	0.01350	0.00700	53.70°
3000K	Single 5-step MacAdam ellipse	(0.4338, 0.4030)	0.01390	0.00680	53.22°
4000K	Single 5-step MacAdam ellipse	(0.3818, 0.3797)	0.01565	0.00670	53.72°
5000K	Single 5-step MacAdam ellipse	(0.3447, 0.3558)	0.01370	0.00590	59.62°
5700K	Single 5-step MacAdam ellipse	(0.3287, 0.3417)	0.01243	0.00533	59.09°

Notes for Table 6: 1. Lumileds maintains a tolerance of  $\pm 0.005$  on x and y color coordinates in the CIE 1931 color space.

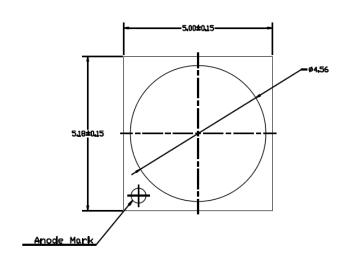
# Forward Voltage Bins

Table 7. Forward voltage bin definitions for LUXEON 5050.

DVN	FORWARD VOL	TAGE [1] (V)
BIN	MINIMUM	MAXIMUM
A	23.5	25.0
В	25.0	26.5

Notes for Table 7:

## **Mechanical Dimensions**



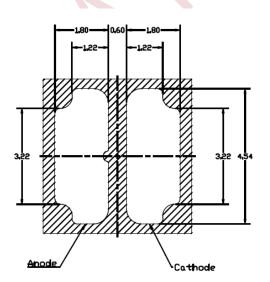




Figure 8. Mechanical dimensions for LUXEON 5050.

Notes for Figure 8:

- Drawings are not scale.
   All dimensions are in millimeters.

<sup>1.</sup> Lumileds maintains a tolerance of  $\pm 0.1 \text{V}$  on forward voltage measurements.

# **Reflow Soldering Guidelines**

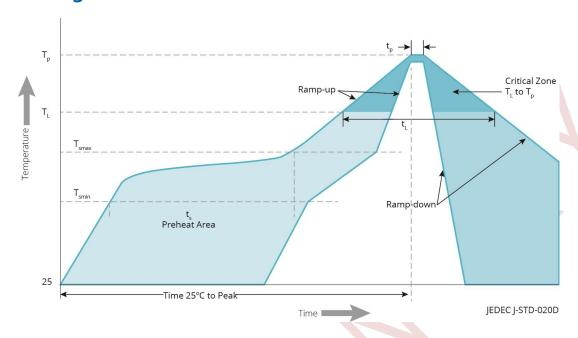


Figure 9. Visualization of the acceptable reflow temperature profile as specified in Table 8.

Table 8. Reflow profile characteristics for LUXEON 5050.

LEAD FREE ASSEMBLY
150°C
200°C
60 to 180 seconds
3°C / second maximum
217°C
60 to 150 seconds
260°C
20 to 40 seconds
6°C / second maximum
8 minutes maximum

# JEDEC Moisture Sensitivity

Table 9. Moisture sensitivity levels for LUXEON 5050.

LEVEL	FLOOR	LIFE	SOAK REQUIREMENTS STANDARD	
LEVEL	TIME	CONDITIONS	TIME	CONDITIONS
3	168 Hours	≤30°C / 60% RH	192 Hours +5/-0	30°C / 60% RH

## Solder Pad Design

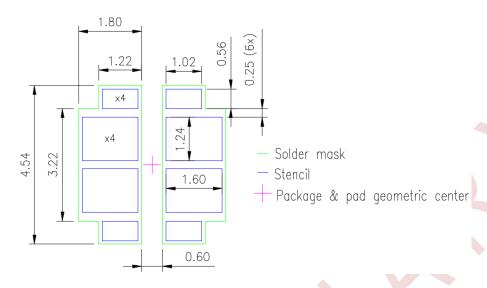


Figure 10. Recommended PCB solder pad layout for LUXEON 5050.

Notes for Figure 10:

- Drawings are not to scale.
   All dimensions are in millimeters.

# **Packaging Information**

# **Pocket Tape Dimensions**

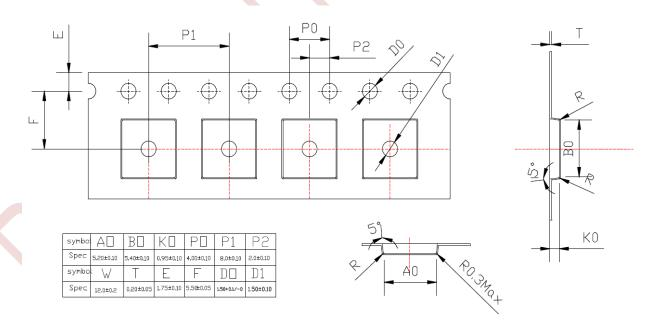


Figure 11. Pocket Tape dimensions for LUXEON 5050.

Notes for Figure 11:

- Drawings are not to scale.
   All dimensions are in millimeters.

### **Reel Dimensions**

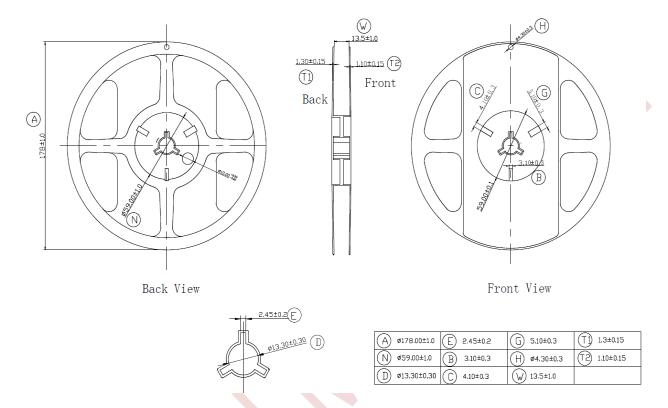


Figure 12. Reel dimensions for LUXEON 5050.

- Notes for Figure 12: 1. Drawings are not to scale. 2. All dimensions are in millimeters.

#### **About Lumileds**

Lumileds is the global leader in light engine technology. The company develops, manufactures and distributes groundbreaking LEDS and automotive lighting products that shatter the status quo and help customers gain and maintain a competitive edge.

With a rich history of industry "firsts," Lumileds is uniquely positioned to deliver lighting advancements well into the future by maintaining an unwavering focus on quality, innovation and reliability.

To learn more about our portfolio of light engines, visit lumileds.com



@2016 Lumileds Holding B.V. All rights reserved. LUXEON is a registered trademark of the Lumileds holding B.V. in the United States and other countries.

DS174P LUXEON 5050 Preliminary Product Datasheet 20160829

Neither Lumileds Holding B.V. nor its affiliates shall be liable for any kind of loss of data or any other damages, direct, indirect or consequential, resulting from the use of the provided information and data. Although Lumileds Holding B.V. and/or its affiliates have attempted to provide the most accurate information and data, the materials and services information and data are provided "as is," and neither Lumileds Holding B.V. nor its affiliates warrants or guarantees the contents and correctness of the provided information and data. Lumileds Holding B.V. and its affiliates reserve the right to make changes