Part Curves Page 1 of 3

Steward

Advanced Ferrite Materials, EMI Suppression, and Inductive Products

Home • Ferrite Product Lines • New Products • Technical • General • Contact • Steward Sales

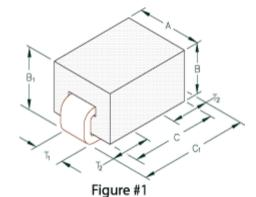
HI0805R800R-01

 STEWARD PART NUMBERING SYSTEM

 28
 F
 0121
 0
 S
 R

 MATERIAL TYPE
 PRODUCT PART SIZE CODE DIMENSION CODE DESCRIPTION CODE
 SIZE CODE DIMENSION CODE DESCRIPTION CODE
 PACKAGING

Ambient Operating Temperature Range :-55°C to + 125°C

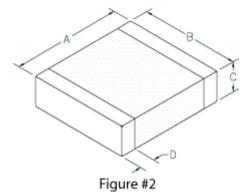


 STEWARD PART NUMBERING SYSTEM
 (10 Pb Free)

 DM
 3312
 X
 101
 R
 - 00

 PRODUCT
 PART
 RATED
 IMPEDANCE VALUE CODE
 PACKAGING CODE
 ADDITIONAL DESCRIPTION

Ambient Operating Temperature Range: -55°C to + 125°C



Drawing Figure #

| Fig | ure |
|-----|-----|
| Nun | ber |
| | |

Electrical Characteristics

| NET Z @ 100 MHz | DCR Max | Rated Current mA |
|--------------------|------------|------------------------|
| | | |

Part Curves Page 2 of 3

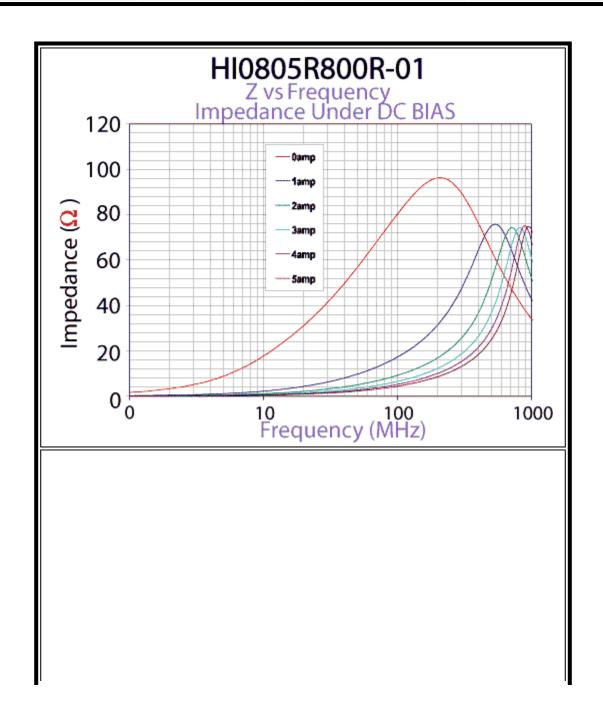
| 80 | 0.010 | 5000 |
|----|-------|------|
| | | |

Physical Dimensions

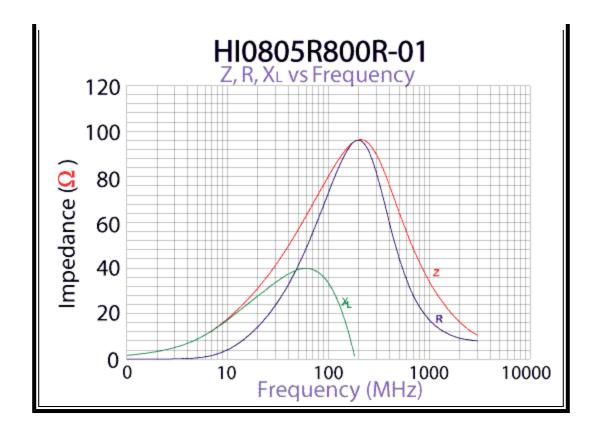
| А | В | B1 | С | | D | А | В | B1 | С | | D |
|------|------|----|------|-------|------|-------|-------|----|-------|-------|-------|
| mm | mm | mm | mm | C1 mm | mm | in | in | in | in | C1 in | in |
| 2.00 | 1.25 | - | 0.90 | - | 0.51 | 0.079 | 0.049 | - | 0.035 | - | 0.020 |

Wire Dimensions

| T1 mm | T1 mm T2 mm T1 in | | T2 in | |
|-------|-------------------|---|-------|--|
| - | - | - | - | |



Part Curves Page 3 of 3



Specifications, which provide more details for the correct use of the described products, are available upon request. All specifications are subject to change without notice. For more information on any of the products listed above, please contact Steward customer service department at (800) 634-2673.

america s@steward.com mexico@steward.com europe@steward.com asia @stewa

Copyright© 2004 Steward, Inc.

Last Updated: 2/19/2004