

PRODUCT DATASHEET Tina series

last update 14/10/2016

DETAILS

Product Number CA11022_TINA2-W

Family Tina
Type Assembly
Color black
Diameter 16,1 mm
Height 9,3 mm
Style round
Optic Material PMMA

Holder Material

Fastening tape, pin

Status production ready

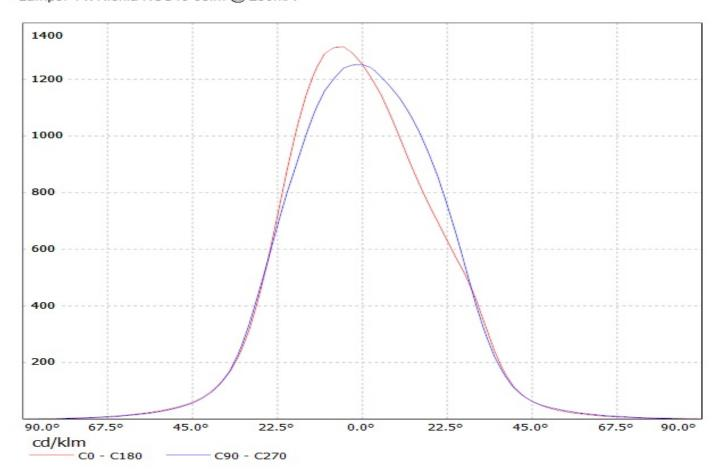
ROHS Comliant Yes

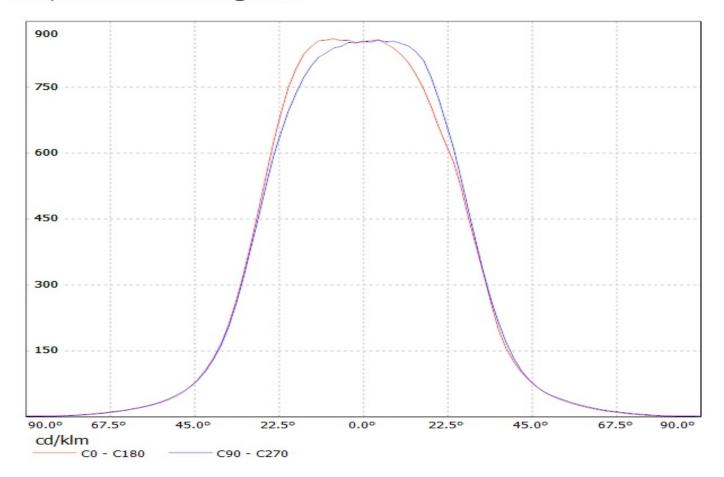
Date Updated 14/10/2016

OPTICAL PROPERTIES

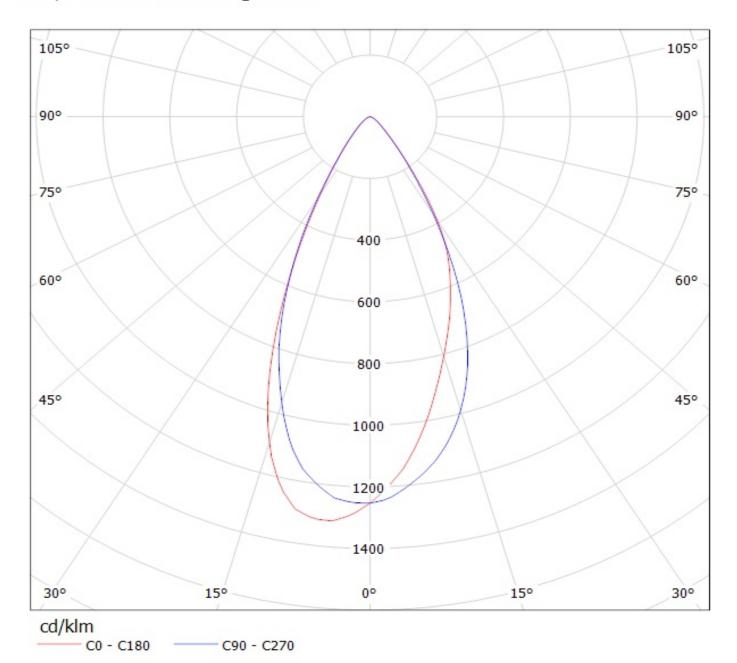
	Viewing	Light	Etti-		
LED	Angle	Beam	ciency	cd/lm	Connector
NCSxx19A	46 deg	Wide	88 %	1.300	-
NVSxx19A	58 deg	Wide	82 %	0.900	-



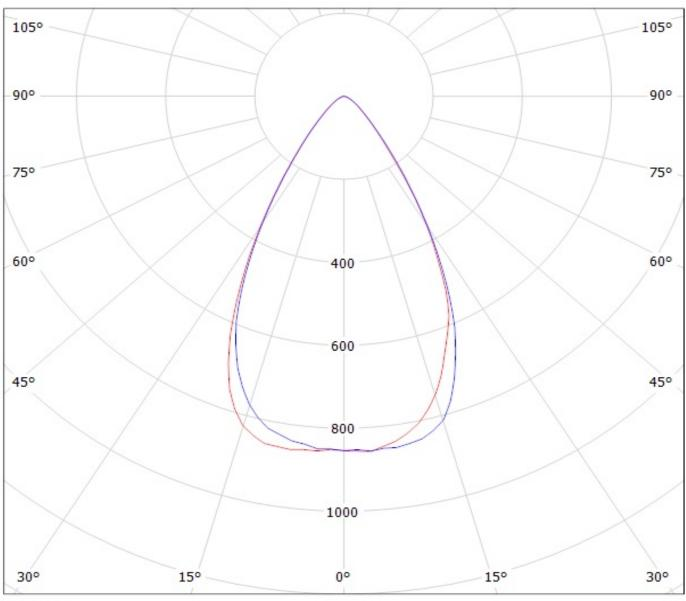




Luminaire: Ledil Oy CA11022_TINA2-W (Nichia NCS19 95lm @ 250mA) Efficiency=88% Lamps: 1 x Nichia NCS19 95lm @ 250mA



Luminaire: Ledil Oy CA11022_TINA2-W (Nichia NVS19 98lm @ 250mA) Efficiency=82% Lamps: 1 x Nichia NVS19 98lm @ 250mA



cd/klm C90 - C270 C0 - C180

NOTE: The typical diverged tolerance. The typical tot is half of the peak value.	gence will be change al divergence is the f	d by different color, oull angle measured w	chip size and chip position here the luminous intensity	1