

Features/Benefits

- Illuminated versions available
- Double pole switching in miniature package
- Snap-in mounting
- RoHS compliant

Typical Applications

- Small appliances
- Computers and peripherals
- Medical instrumentation



Specifications

CONTACT RATING:

UL/CSA: 8 AMPS @ 125 VAC, 4 AMPS @ 250 VAC VDE: 10 AMPS @ 125 VAC, 6 AMPS @ 250 VAC.

ELECTRICAL LIFE: 10,000 make and break cycles at full load.

INSULATION RESISTANCE: $10^8 \Omega$ min.

DIELECTRIC STRENGTH: 1,500 VRMS @ sea level. OPERATING TEMTERATURE: -20°C to +85°C

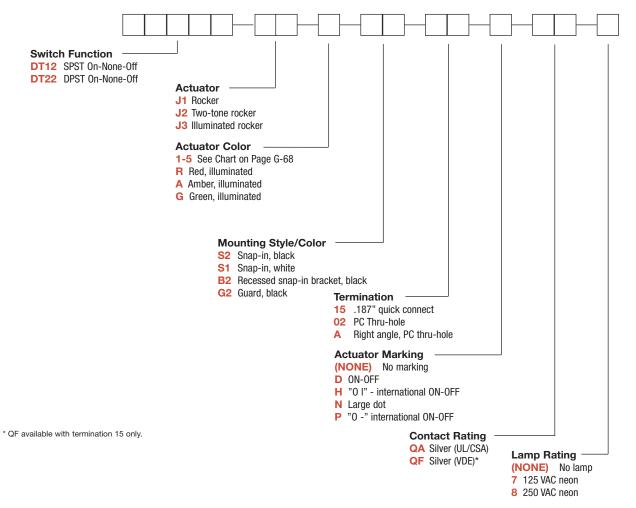
Materials

HOUSING AND ACTUATOR: 6/6 nylon (UL94V-2), black, matte finish. ILLUMINATED ACTUATOR: Polycarbonate, matte finish. CENTER CONTACTS: Silver plated, copper alloy. END CONTACTS: Silver plated AgCdo. ALL TERMINALS: Silver plated, copper alloy.

NOTE: Specifications and materials listed above are for switches with standard options. For information on specific and custom switches, consult Customer Service Center.

Build-A-Switch

To order, simply select desired option from each category and place in the appropriate box. Available options are shown and described on pages G–67 through G–69. For additional options not shown in catalog, consult Customer Service Center.









DT Series Miniature Power Rocker Switches

SWITCH FUNCTION _____

		SWITCH FUNCTION		CONNECTED TERMINALS		
		POS 1	POS 3	POS 1	POS 3	
NO.			4		4	
POLES	MODEL NO.	C&K marking o	n opposite side	C&K marking o	n opposite side	SCHEMATIC
SP	DT12	ON	OFF	2-1	OPEN	1 2 OR 2 3 For Illuminated Versions
DP	DT22	ON	OFF		OPEN	a1 a2 1a 2a OR b1 b2 1b 2b For Illuminated Versions

ACTUATOR ------- J1 ROCKER **J2** TWO-TONE ROCKER J3 ILLUMINATED ROCKER

G-67



Specifications and dimensions subject to change

DT Series

Miniature Power Rocker Switches

ACTUATOR COLOR

	OPTION CODE	ACTUATOR COLOR
	2	BLACK
For J1 only	1	WHITE
	3	RED
For J3 only	R	RED, ILLUMINATED
	Α	AMBER, ILLUMINATED
	G	GREEN, ILLUMINATED

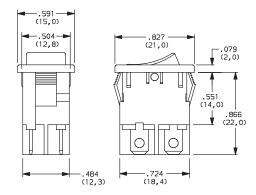
OPTION CODE	ACTUATOR COLOR	
	TOP	воттом
1	WHITE	RED
2	WHITE	BLACK
3	RED	WHITE
4	BLACK	WHTE
5	BLACK	RED

J2 actuator only

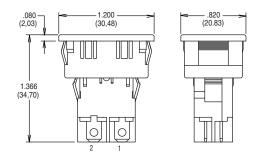
MOUNTING STYLE/COLOR

S2 SNAP-IN, BLACK

\$1 SNAP-IN, WHITE

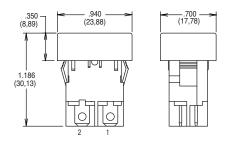


B2 RECESSED SNAP-IN BRACKET, BLACK

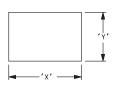


NOTE: Available with DT102 switch functions only.

G2 GUARD, BLACK



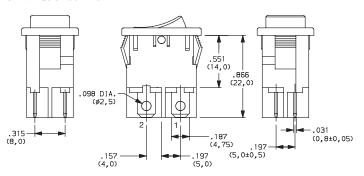
PANEL MOUNTING



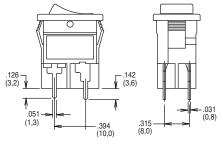
ı	PANEL THICKNESS	"X"	"Y"	
	0.030-0.049 (0,75-1,25)	0.756004 (19,2-0,1)	0.512+.004 (13,0+0,1)	
	0.049-0.079 (1,25-2,0)	0.764004 (19,4-0,1)	0.512+.004 (13,0+0,1)	
	0.079-0.118 (2,0-3,0)	0.780004 (19,8-0,1)	0.512+.004 (13,0+0,1)	

TERMINATION

15 .187" QUICK CONNECT



02 PC THRU-HOLE



NOTE: No VDE approval of this option.



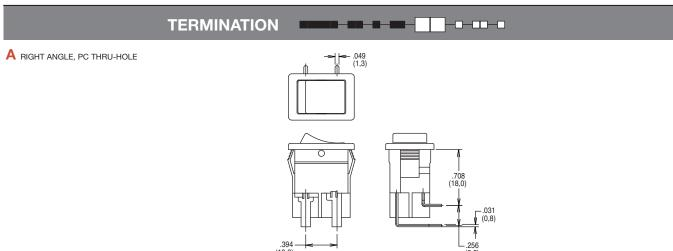
Dimensions are shown: Inches (mm) Specifications and dimensions subject to change



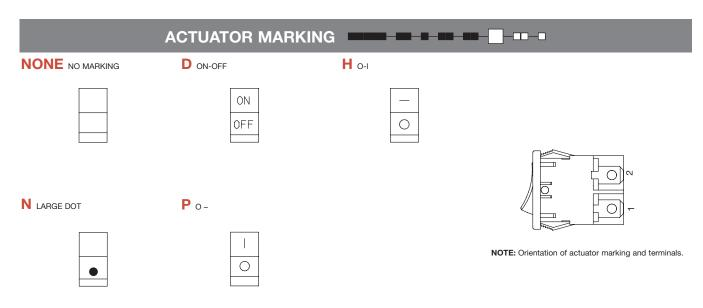
Rocker



DT Series Miniature Power Rocker Switches



NOTE: No VDE approval of this option.



CONTACT MATERIAL

OPTION CODE	CONTACT AND TERMINAL MATERIAL		RATINGS	
QA	SILVER	POWER	8 AMPS @ 125 VAC; 4 AMPS @ 250 VAC (UL/CSA)	
QF	SILVER	POWER	10 AMPS @ 125 VAC; 6 AMPS @ 250 VAC (VDE)	

^{*1} QF available with termination 15 only.



(NONE) NO LAMP

7 125 VAC 33kΩ NEON

8 250 VAC 150kΩ NEON



Dimensions are shown: Inches (mm) Specifications and dimensions subject to change

