

SAW filters for mobile communications

Series/Type: B4064

The following products presented in this data sheet are being withdrawn.

Ordering Code	Substitute Product		Deadline Last Orders	Last Shipments
B39811B4064U810		2008-03-14	2008-08-31	2008-10-15

For further information please contact your nearest EPCOS sales office, which will also support you in selecting a suitable substitute. The addresses of our worldwide sales network are presented at www.epcos.com/sales.



SAW Components	B4064
Low-Loss Filter	810,0 MHz

Data Sheet

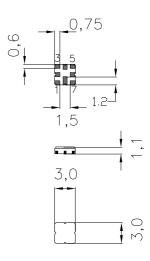
SMD ceramic package QCC8D

Features

- Low loss IF filter for HiperLAN
- Balanced to balanced operation
- Package for Surface Mounted Technology (SMT)

Terminals

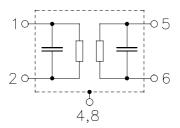
Ni, gold-plated



Dimensions in mm, approx. weight 0,037 g

Pin configuration

- 1 Input
- 2 Input
- 5 Output
- 6 Output
- 3, 7 To be grounded
- 4, 8 Case ground



Туре	Ordering code	Marking and Package	Packing	
		according to	according to	
B4064	B39811-B4064-U810	C61157-A7-A72	F61074-V8101-Z000	

Electrostatic Sensitive Device (ESD)

Maximum ratings

Operable temperature range	T	- 40/ + 85	°C	
Storage temperature range	$T_{ m stg}$	- 40/+ 85	°C	
DC voltage	$V_{\rm DC}$	3	V	
Source power	$P_{\rm s}$	0	dBm	source impedance 200 Ω



SAW Components B4064

Low-Loss Filter 810,0 MHz

Data Sheet

Characteristics

Operating temperature range: $T_{\rm A}=0...+70\,^{\circ}{\rm C}$ Terminating source impedance: $Z_{\rm S}=200\,\Omega$ Terminating load impedance: $Z_{\rm L}=200\,\Omega$

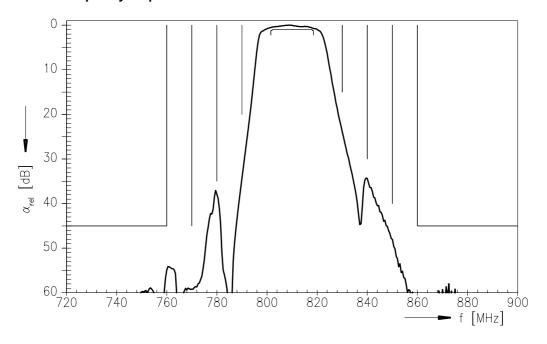
		min.	typ.	max.	
Nominal frequency	f_{N}	_	810,0		MHz
Minimum insertion attenuation		_	1,7	4,0	dB
Band width	B_{1dB}		20	_	MHz
	B_{3dB}	_	25	_	MHz
Amplitude ripple in passband (p-p)	Δα				
$f_{N} \pm 8,0 \; MHz$			0,6	1,0	dB
$f_{N} \pm 8,5 \; MHz$		_	0,7	1,2	dB
Group delay ripple (p-p)					
$f_{\rm N} \pm 8.5 \; {\rm MHz}$		_	25	50	ns
Relative attenuation (relative to α_{min})					
$f_{\rm N} - 20,0 \; {\rm MHz}$		20	34	_	dB
$f_{\rm N} + 20,0 \ {\rm MHz}$		15	22	_	dB
$f_{\rm N} - 30,0 \; {\rm MHz}$		35	37	_	dB
$f_{\rm N} + 30,0 \; {\rm MHz}$		30	34	_	dB
$f_{\rm N} - 40,0 \; {\rm MHz}$		45	55	_	dB
$f_{\rm N} + 40.0 \; {\rm MHz}$		40	48	_	dB
$f_{\rm N}$ – 500 MHz $f_{\rm N}$ – 50,0 MHz		45	54	_	dB
$f_{\rm N} + 50.0 \rm MHz \dots f_{\rm N} + 500 \rm MHz$		45	58	_	dB



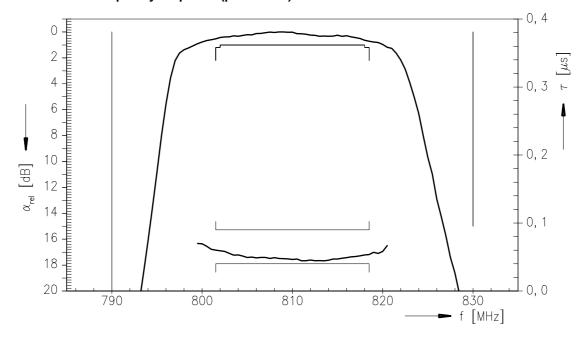
SAW Components B4064
Low-Loss Filter 810,0 MHz

Data Sheet

Normalized frequency response



Normalized frequency response (pass band)





SAW Components B4064
Low-Loss Filter 810,0 MHz

Data Sheet

Published by EPCOS AG SAW MC WT, P.O. Box 80 17 09, 81617 Munich, GERMANY ++49 89 636 09, FAX (0 89) 636-2 26 89

© EPCOS AG 2002. Reproduction, publication and dissemination of this brochure and the information contained therein without EPCOS' prior express consent is prohibited.

Purchase orders are subject to the General Conditions for the Supply of Products and Services of the Electrical and Electronics Industry recommended by the ZVEI (German Electrical and Electronic Manufacturers' Association), unless otherwise agreed.

This brochure replaces the previous edition.

For questions on technology, prices and delivery please contact the Sales Offices of EPCOS AG or the international Representatives.

Due to technical requirements components may contain dangerous substances. For information on the type in question please also contact one of our Sales Offices.