



Spec No.: DS-30-92-0810 Effective Date: 01/09/2010

Revision: A

LITE-ON DCC

RELEASE

BNS-OD-FC001/A4

LITEON LITE-ON TECHNOLOGY CORPORATION

Property of Lite-On Only

FEATURES

- *RECTANGULAR LIGHT BAR.
- *LARGE, BRIGHT, UNIFORM LIGHT EMITTING AREAS.
- *LOW POWER REQUIREMENT.
- *HIGH BRIGHTNESS & HIGH CONTRAST.
- * SOLID STATE RELIABILITY.
- *CATEGORIZED FOR LUMINOUS INTENSITY.

DESCRIPTION

The LTA-1000HR is a ten rectangular light sources array display designed for a variety of applications where a continuously large, bright source of light is required. This device utilizes high efficiency LED chips, which are made from GaAsP on a transparent GaP substrate, and has a red face and red segments.

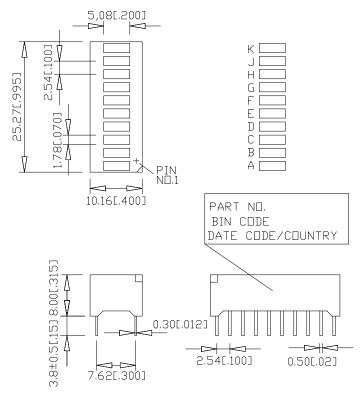
DEVICE

PART NO.	DESCRIPTION			
Hi-Eff. Red	Universal			
LTA-1000HR	Ten Rectangular Bar			

PAGE: 1 of 5 PART NO.: LTA-1000HR

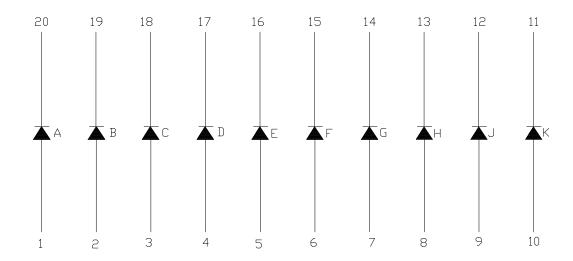
Property of Lite-On Only

PACKAGE DIMENSIONS



NOTES: All dimensions are in millimeters. Tolerances are ± 0.25 mm (0.01") unless otherwise noted.

INTERNAL CIRCUIT DIAGRAM



PART NO.: LTA-1000HR PAGE: 2 of 5

LITEON LITE-ON TECHNOLOGY CORPORATION

Property of Lite-On Only

PIN CONNECTION

No.	CONNECTION
1	ANODE A
2	ANODE B
3	ANODE C
4	ANODE D
5	ANODE E
6	ANODE F
7	ANODE G
8	ANODE H
9	ANODE J
10	ANODE K
11	CATHODE K
12	CATHODE J
13	CATHODE H
14	CATHODE G
15	CATHODE F
16	CATHODE E
17	CATHODE D
18	CATHODE C
19	CATHODE B
20	CATHODE A

PAGE: PART NO.: LTA-1000HR 3 of 5

LITEON LITE-ON TECHNOLOGY CORPORATION

Property of Lite-On Only

ABSOLUTE MAXIMUM RATING AT Ta=25°C

PARAMETER	MAXIMUM RATING	UNIT			
Power Dissipation Per Segment	75	mW			
Peak Forward Current Per Segment (1/10 Duty Cycle, 0.1ms Pulse Width)	100	mA			
Continuous Forward Current Per Segment	25	mA			
Derating Linear From 25°C Per Segment	0.33	mA/°C			
Reverse Voltage Per Segment	5	V			
Operating Temperature Range	-35°C to $+85^{\circ}\text{C}$				
Storage Temperature Range	-35°C to +85°C				
Solder Temperature: max 260°C for max 3sec at 1.6mm below seating plane.					

ELECTRICAL / OPTICAL CHARACTERISTICS AT Ta=25°C

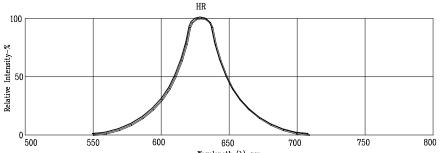
PARAMETER	SYMBOL	MIN.	TYP.	MAX.	UNIT	TEST CONDITION
Average Luminous Intensity	Iv	540	2000		μcd	I _F =10mA
Peak Emission Wavelength	λρ		635		nm	I _F =20mA
Spectral Line Half-Width	Δλ		40		nm	I _F =20mA
Dominant Wavelength	λd		623		nm	I _F =20mA
Forward Voltage Per Segment	V_{F}		2	2.6	V	I _F =20mA
Reverse Current Per Segment	Ir			100	μΑ	V _R =5V
Luminous Intensity Matching Ratio	Iv-m			2:1		I=10mA

Note: Luminous intensity is measured with a light sensor and filter combination that approximates the CIE (Commision Internationale De L'Eclairage) eye-response curve.

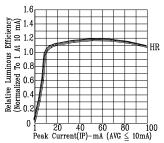
PART NO.: LTA-1000HR PAGE: 4 of 5 Property of Lite-On Only

TYPICAL ELECTRICAL / OPTICAL CHARACTERISTIC CURVES

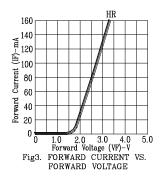
(25°C Ambient Temperature Unless Otherwise Noted)

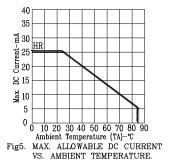


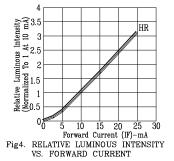
 $\label{eq:wavelength} \begin{tabular}{lll} Wavelength $(\lambda)-nm. \\ Fig1. & RELATIVE & INTENSITY & VS. & WAVELENGTH \\ \end{tabular}$

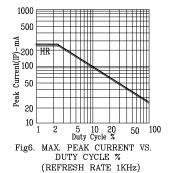


0 1 20 40 60 80 100
Peak Current(IP)-mA (AVG ≤ 10mA)
Fig2. RELATIVE LUMINOUS EFFICIENCY
(LUMINOUS INTENSITY PER UNIT
CURRENT) VS. PEAK CURRENT
(REFRESH RATE 1KHz)









NOTE: HR=HI.-EFF.RED

PART NO.: LTA-1000HR PAGE: 5 of 5