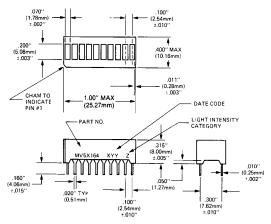




# YELLOW MV53164 HIGH EFFICIENCY GREEN MV54164 HIGH EFFICIENCY RED MV57164

## **PACKAGE DIMENSIONS**



NOTE: TOLERANCES ±.010" UNLESS SPECIFIED

## **DESCRIPTION**

The MV5X164 series is a 10 segment bargraph display with separate anodes and cathodes for each light segment. The packages are end-stackable.

## **FEATURES**

- Large segments, closely spaced
- End-stackable
- Fast switching—excellent for multiplexingLow power consumption
- Directly compatible with IC's
- Wide viewing angle
- Standard .3-inch DIP lead spacing
- Categorized for Luminous Intensity (See Note 1)

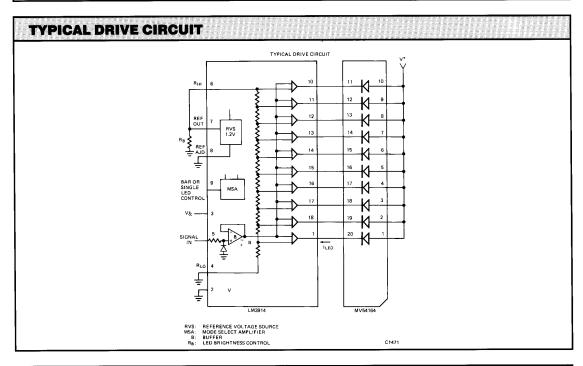
C1468A

ABSOLUTE MAXIMUM RATINGS						
Power dissipation at 25°C ambient  Derate linearly from 50°C  Storage and operating temperature  Continuous forward current	MV53164 750 mW -14.3 mW/°C -40°C to +85°C	MV54164 750 mW -14.3 mW/°C -40°C to +85°C	MV57164 750 mW -14.3 mW/°C -40°C to +85°C			
Total  Per segment  Reverse voltage	200 mA 25 mA	300 mA 30 mA	300 mA 30 mA			
Per segment	6.0 V	6.0 V	6.0 V			
(See Notes 3 and 5)	5 sec.	5 sec.	5 sec.			

TYPICAL THERMAL CHARACTERISTIC	s		
	MV53164	MV54164	MV57164
Thermal resistance junction to free air $\Phi_{ t JA}$	160°C/W	160°C/W	160°C/W
Wavelength temperature coefficient (case temp.)	1.0 A/°C	1.0 A/°C	1.0 A/°C
Forward voltage temperature coefficient	−1.5 mV/°C	-1.4 mV/°C	−2.0 mV/°C

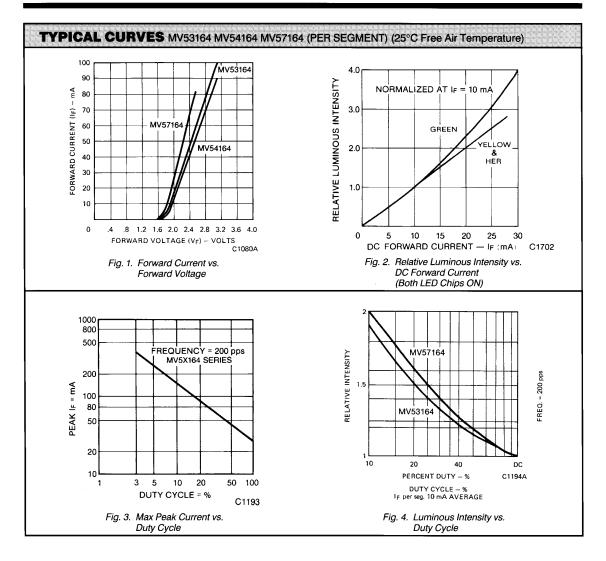


	MIN.	TYP.	MAX.	UNITS	TEST CONDITIONS
Forward voltage MV53164, MV57164/MV54164		2.0/2.2	2.5/3.0	V	I <sub>F</sub> =10 mA
Luminous Intensity (unit average) (See Note 1)	510	1800		$\mu$ cd	$I_F=10 \text{ mA}$
Pulsed Luminous Intensity (MV54164)	710	2500		$\mu$ cd	I <sub>F</sub> =60 mA peak; 1:6 DF
Peak emission wavelength					•
MV53164		585		nm	
MV54164		562		nm	
MV57164		630		nm	
Spectral line half width MV53164, MV57164/MV54164 Dynamic resistance		40/30		nm	
Segment MV53164, MV57164/MV54164		26/12		Ω	$I_{\rm F}$ =20 mA
Capacitance MV53164, MV57164/MV54164		35/40		pF	V=0, f=1 MHz
Switching time		500		ns	I <sub>=</sub> =10 mA
Reverse voltage	6.0				$I_{R} = 100 \mu A$

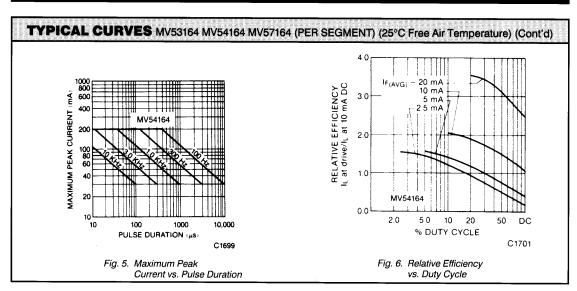


PIN CONNECTIONS							
PIN NO.	ELECTRICAL CONNECTIONS	PIN NO.	ELECTRICAL CONNECTIONS	PIN NO.	ELECTRICAL CONNECTIONS	PIN NO.	ELECTRICAL CONNECTIONS
1	Bar 1 Anode	6	Bar 6 Anode	11	Bar 10 Cathode	16	Bar 5 Cathode
2	Bar 2 Anode	7	Bar 7 Anode	12	Bar 9 Cathode	17	Bar 4 Cathode
3	Bar 3 Anode	8	Bar 8 Anode	13	Bar 8 Cathode	18	Bar 3 Cathode
4	Bar 4 Anode	9	Bar 9 Anode	14	Bar 7 Cathode	19	Bar 2 Cathode
5	Bar 5 Anode	10	Bar 10 Anode	15	Bar 6 Cathode	20	Bar 1 Cathode









### **FILTER RECOMMENDATIONS**

For optimum ON and OFF contrast, one of the following filters or equivalents may be used over the lamp:

#### MV53164

Panelgraphic Yellow 25 or Amber 23 Homalite 190—1720 or 100—1726

#### MV54164

Panelgraphic Green 48 Homalite 100—1440 Green

### MV57164

Panelgraphic Red 60 Homalite 100—1605

In situations of high ambient light, a neutral density filter can be used to achieve greater contrast:

Panelgraphic Grey 10

Panelgraphic Grey 10 Homalite 100—1266 Grey

## **NOTES**

- The average Luminous Intensity is obtained by summing the Luminous Intensity of each segment and dividing by the total number of segments. The standard of measurement is the Photo Research Corp. "Spectra" Microcandela Meter (Model IV-D) corrected for wavelength. Intensity will not vary more than ± 33.3% between all segments within a unit.
- 2. Leads immersed to 1/16 inch (1.6 mm) from the body of the device. Maximum unit surface temperature is 140°C.
- 3. All units are categorized for Luminous Intensity. The Intensity category is marked on each part as a suffix letter to the part number.
- 4. For flux removal, Freon TF, Freon TE, Isoproponal or water may be used to their boiling points.



### **DISCLAIMER**

FAIRCHILD SEMICONDUCTOR RESERVES THE RIGHT TO MAKE CHANGES WITHOUT FURTHER NOTICE TO ANY PRODUCTS HEREIN TO IMPROVE RELIABILITY, FUNCTION OR DESIGN. FAIRCHILD DOES NOT ASSUME ANY LIABILITY ARISING OUT OF THE APPLICATION OR USE OF ANY PRODUCT OR CIRCUIT DESCRIBED HEREIN; NEITHER DOES IT CONVEY ANY LICENSE UNDER ITS PATENT RIGHTS, NOR THE RIGHTS OF OTHERS.

#### LIFE SUPPORT POLICY

FAIRCHILD'S PRODUCTS ARE NOT AUTHORIZED FOR USE AS CRITICAL COMPONENTS IN LIFE SUPPORT DEVICES OR SYSTEMS WITHOUT THE EXPRESS WRITTEN APPROVAL OF THE PRESIDENT OF FAIRCHILD SEMICONDUCTOR CORPORATION. As used herein:

- Life support devices or systems are devices or systems which, (a) are intended for surgical implant into the body, or (b) support or sustain life, and (c) whose failure to perform when properly used in accordance with instructions for use provided in the labeling, can be reasonably expected to result in a significant injury of the user.
- A critical component in any component of a life support device or system whose failure to perform can be reasonably expected to cause the failure of the life support device or system, or to affect its safety or effectiveness.