

Data Sheet B7703





B7703

## **Low-Loss Filter for Mobile Communication**

836,5 MHz

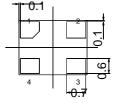
**Data Sheet** 



Chip Sized SAW Package DCS4C

#### **Features**

- Low-loss RF filter for mobile telephone AMPS systems, transmit path
- Low amplitude ripple
- Usable passband 25 MHz
- Package for Surface Mounted Technology (SMT)



#### **Terminals**

■ Gold-plated Ni

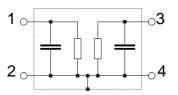




Dimensions in mm, approx. weight 0,015 g

## Pin configuration

1 Input 3 Output 2, 4 Ground



Туре	Ordering code	Marking and Package according to	Packing according to		
B7703	B39841-B7703-C510	C61157-A7-A80	F61074-V8104-Z000		

Electrostatic Sensitive Device (ESD)

# **Maximum ratings**

Operating temperature range	T	- 30/+ 85	°C	
Storage temperature range	$T_{stg}$	<b>- 40/+ 85</b>	°C	
DC voltage	$V_{\rm DC}$	5	V	
ESD	$V_{ESD}$	50	V	Human Body Model
Input Power max.	$P_{IN}$	15	dBm	source impedance 50 $\Omega$



B7703

# **Low-Loss Filter for Mobile Communication**

836,5 MHz

**Data Sheet** 



#### **Characteristics**

Operating temperature range:

 $T = -30 \text{ to } +85 \degree \text{C}$   $Z_S = 50 \Omega$   $Z_L = 50 \Omega$ Terminating source impedance: Terminating load impedance:

		min.	typ.	max.	
Center frequency	$f_{\mathbb{C}}$	_	836,5	_	MHz
Maximum insertion attenuation 824,0 849,0	α <sub>max</sub> MHz	_	2,5	2,8	dB
<b>Amplitude ripple</b> (p-p) 824,0 849,0 M	Δα MHz	_	0,9	1,3	dB
<b>Return loss</b> 824,0 849,0 M	MHz	_	12,0	10,0	dB
Attenuation	α				
0,0 790,0	MHz	45,0	56,0	_	dB
790,0 810,0 M	MHz	30,0	35,0	_	dB
869,0 894,0 M	MHz	26,0	29,0	_	dB
894,0 914,0 N	MHz	30,0	40,0	_	dB
914,02000,0	MHz	45,0	50,0	_	dB
2000,03000,0 N	MHz	35,0	40,0	_	dB
,-	MHz	30,0	35,0	_	dB
3500,04000,0 N	MHz	20,0	25,0	_	dB
4000,06000,0 N	MHz	10,0	18,0	_	dB
Rx band suppression	α				
869,0 894,0 M	MHz	26,0	29,0	_	dB



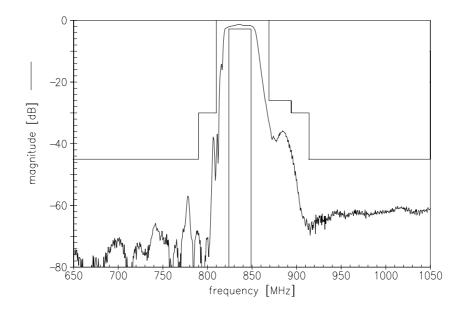
# **Low-Loss Filter for Mobile Communication**

836,5 MHz

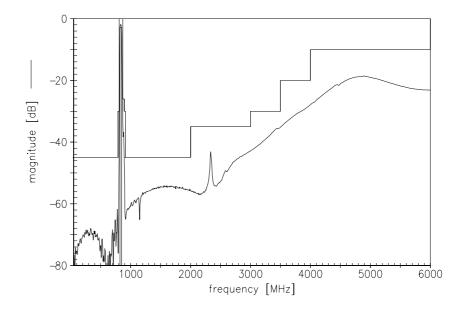
**Data Sheet** 



#### **Transfer function**



# Transfer function (wideband)





B7703

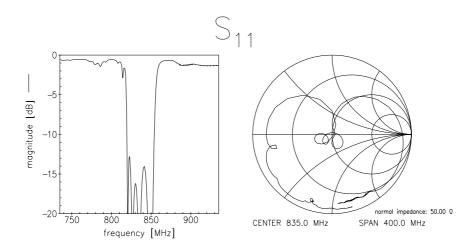
**Low-Loss Filter for Mobile Communication** 

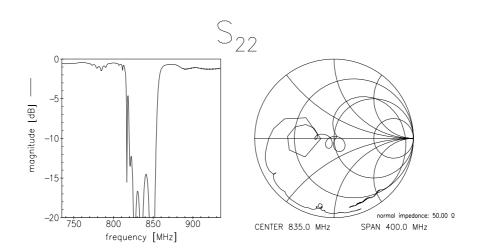
836,5 MHz

**Data Sheet** 



#### **Reflection functions**







**Low-Loss Filter for Mobile Communication** 

836,5 MHz

**Data Sheet** 



### Published by EPCOS AG Surface Acoustic Wave Components Division, SAW MC WT PD P.O. Box 80 17 09, D-81617 München

© EPCOS AG 2001. All Rights Reserved. Reproduction, publication and dissemination of this brochure and the information contained therein without EPCOS' prior express consent is prohibited.

The information contained in this brochure describes the type of component and shall not be considered as guaranteed characteristics. Purchase orders are subject to the General Conditions for the Supply of Products and Services of the Electrical and Electronics Industry recommended by the ZVEI (German Electrical and Electronic Manufacturers' Association), unless otherwise agreed.

This brochure replaces the previous edition.

For questions on technology, prices and delivery please contact the Sales Offices of EPCOS AG or the international Representatives.

Due to technical requirements components may contain dangerous substances. For information on the type in question please also contact one of our Sales Offices.