SURFACE MOUNT SILICON SCHOTTKY DIODES



www.centralsemi.com

DESCRIPTION:

The CENTRAL SEMICONDUCTOR CMSSH-3 series devices are silicon Schottky diodes, epoxy molded in an SOT-323 surface mount package, designed for fast switching applications requiring a low forward voltage drop.



CMSSH-3: SINGLE MARKING CODE: 95D
CMSSH-3A: DUAL, COMMON ANODE
CMSSH-3C: DUAL, COMMON CATHODE
CMSSH-3S: DUAL, IN SERIES
MARKING CODE: B1D
MARKING CODE: B2D
MARKING CODE: A5D

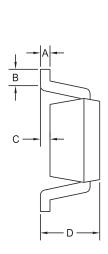
MAXIMUM RATINGS: (T _A =25°C)	SYMBOL		UNITS
Peak Repetitive Reverse Voltage	V_{RRM}	30	V
Continuous Forward Current	l _F	100	mA
Peak Repetitive Forward Current	I _{FRM}	200	mA
Peak Forward Surge Current, tp=10ms	I _{FSM}	750	mA
Power Dissipation	P_{D}	275	mW
Operating and Storage Junction Temperature	T _J , T _{stg}	-65 to +150	°C
Thermal Resistance	Θ_{JA}	455	°C/W

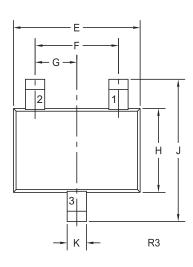
ELECTRICAL CHARACTERISTICS PER DIODE: (TA=25°C unless otherwise noted) **TEST CONDITIONS** SYMBOL TYP MAX **UNITS** V_R=25V 90 500 I_R nΑ $V_R = 25V, T_A = 100$ °C 25 100 μΑ I_R I_R=100μA 30 V BV_R $I_F=2.0mA$ 0.29 0.33 V V_{F} V_{F} I_F=15mA 0.37 0.45 I_⊏=100mA 0.51 1.00 V_{F} C_{J} V_R =1.0 V_r , f=1.0 V_r 7.0 pF $I_F = I_R = 10$ mA, $I_{rr} = 1.0$ mA, $R_L = 100$ Ω 5.0 ns t_{rr}

SURFACE MOUNT SILICON SCHOTTKY DIODES



SOT-323 CASE - MECHANICAL OUTLINE

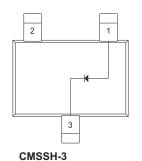




DIMENSIONS						
	INCHES		MILLIMETERS			
SYMBOL	MIN	MAX	MIN	MAX		
Α	0.002	0.008	0.05	0.20		
В	0.004	-	0.10	-		
С	-	0.004	-	0.10		
D	0.031	0.043	0.80	1.10		
E	0.071	0.087	1.80	2.20		
F	0.051		1.30			
G	0.026		0.65			
Н	0.045	0.053	1.15	1.35		
J	0.079	0.087	2.00	2.20		
K	0.008	0.016	0.20	0.40		

SOT-323 (REV: R3)

PIN CONFIGURATIONS



LEAD CODE:

- 1) Anode
- 2) NC
- 3) Cathode

MARKING CODE: 95D

D1 D2

CMSSH-3A

LEAD CODE:

- 1) Cathode D2
- 2) Cathode D1
- 3) Anode D1, D2

MARKING CODE: B1D

CMSSH-3C

2

LEAD CODE:

- 1) Anode D2
- 2) Anode D1
- 3) Cathode D1, D2

MARKING CODE: B2D

D2

CMSSH-3S

D1

D2

LEAD CODE:

3

- 1) Anode D2
- 2) Cathode D1
- 3) Anode D1, Cathode D2

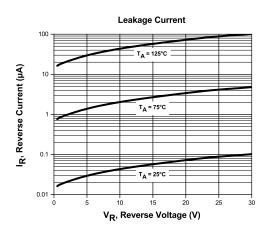
MARKING CODE: A5D

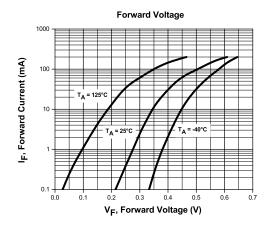
R4 (11-February 2016)

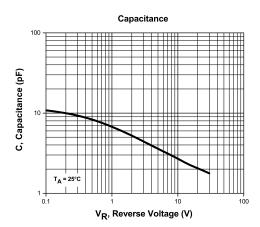
SURFACE MOUNT SILICON SCHOTTKY DIODES

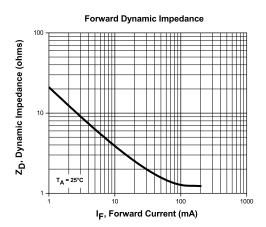


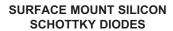
TYPICAL ELECTRICAL CHARACTERISTICS





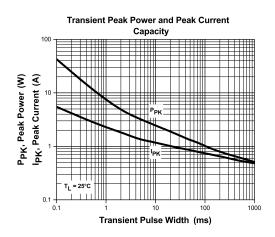


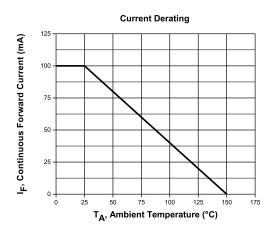


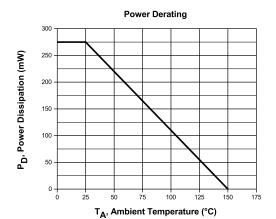




TYPICAL ELECTRICAL CHARACTERISTICS







OUTSTANDING SUPPORT AND SUPERIOR SERVICES



PRODUCT SUPPORT

Central's operations team provides the highest level of support to insure product is delivered on-time.

- Supply management (Customer portals)
- · Inventory bonding
- · Consolidated shipping options

- · Custom bar coding for shipments
- · Custom product packing

DESIGNER SUPPORT/SERVICES

Central's applications engineering team is ready to discuss your design challenges. Just ask.

- Free quick ship samples (2nd day air)
- Online technical data and parametric search
- SPICE models
- · Custom electrical curves
- Environmental regulation compliance
- · Customer specific screening
- · Up-screening capabilities

- · Special wafer diffusions
- · PbSn plating options
- Package details
- · Application notes
- · Application and design sample kits
- · Custom product and package development

CONTACT US

Corporate Headquarters & Customer Support Team

Central Semiconductor Corp. 145 Adams Avenue Hauppauge, NY 11788 USA

Main Tel: (631) 435-1110 Main Fax: (631) 435-1824

Support Team Fax: (631) 435-3388

www.centralsemi.com

Worldwide Field Representatives:

www.centralsemi.com/wwreps

Worldwide Distributors:

www.centralsemi.com/wwdistributors

For the latest version of Central Semiconductor's LIMITATIONS AND DAMAGES DISCLAIMER, which is part of Central's Standard Terms and Conditions of sale, visit: www.centralsemi.com/terms

(000)www.centralsemi.com