



# FXUB63.07.0150C

# Specification PATENT PENDING

Part No.	FXUB63.07.0150C
Product Name	LTE Wide Band Flex Antenna 698MHz -3000 MHz
Features	Patent Pending Ground Plane Independent 698-3000 MHz >45% Efficiency on All bands 5 dBi Peak Gain 96*21*0.2 mm size IPEX MHFHT (U.FL Compatible) RoHS Compliant

SPE-14-8-054/A/RC | page 1 of 13



#### 1. Introduction

The patent pending FXUB63 flexible wideband antenna has been designed to cover all working frequencies in the 698-3000 MHz spectrum, covering all Cellular, 2.4GHz Wi-Fi, ISM and AGPS. The antenna is delivered with a flexible body with excellent efficiencies on all bands, ground independent, with cable and connector for easy installation.

The FXUB63 flexible polymer antenna, at 96\*21\*0.2mm, is ultra thin and truly wideband with high efficiencies across the bands. It is assembled by a simple "peel and stick" process, attaching securely to non-metal surfaces via 3M adhesive. It enables designers to use only one antenna that covers all common LTE frequencies.

The FXUB63 antenna is a durable flexible polymer antenna that has a peak gain of 5dBi, an efficiency of more than 45% across the bands and is designed to be mounted directly onto a plastic or glass cover. It is an ideal choice for any device maker that needs to keep manufacturing costs down over the lifetime of a product. It is ground plane independent and delivered with a cable and connector for easy connecting to the wireless module or customer PCB.

Cables and Connectors are customizable. Like all such antennas, care should be taken to mount the antenna at least 10mm from metal components or surfaces, and ideally 20mm for best Radiation efficiency.



## 2. Specification

Band	700/850/900	1575	1700/1800/1900	2100	2400	2600		
Standard	CELL	GPS	CELL	CELL	ISM	CELL		
Frequency (MHz)	698-960	1575.42	1710-1990	1755-2170	2400-2500	2500-2690		
Max VSWR	2:1	2:1	1.8:1	1.7:1	1.7:1	2.3:1		
Max Return Loss (dB)	-10	-10	-11	-12	-12	-8		
Peak Gain (dBi)	1	2.5	3.5	5	5	4.5		
Efficiency (%)	50	75	78	65	75	75		
Average Gain (dB)	-3	-2	-2	-2.5	-2	-2		
Radiation Properties	Omni-directional							
Max Input Power (Watts)	5							
Polarization	Linear							
Impedance (0hms)	50 Ohms							
	MECHANICAL							
Dimensions (mm)	96*21*0.2 mm							
Material	Flexible Polymer							
Connector and Cable	IPEX MHFHT(U.FL comp) and 1.37 mm mini coax							
Cable Length	150 mm							
	ENVIRONMENTAL							
Operation Temperature	-40°C to 85°C							
Storage Temperature	-40°C to 85°C							
Relative Humidity	40% to 95%							
RoHs Compliant	Yes							

 $<sup>^{\</sup>ast}$  Antenna measured on plastic plate of 3 mm thickness.



#### 3. Antenna Paramenters



Figure 1. Return loss of FXUB63 Antenna.

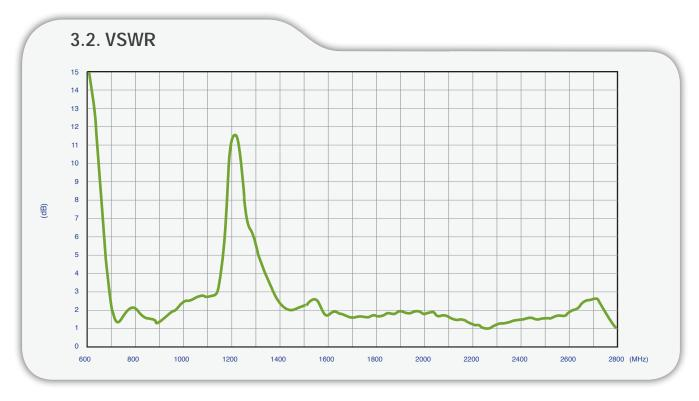


Figure 2. VSWR of FXUB63 Antenna.



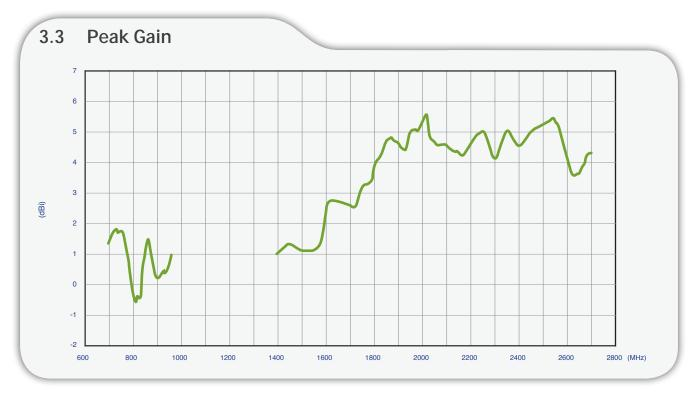


Figure 3. Peak Gain of FXUB63 Antenna

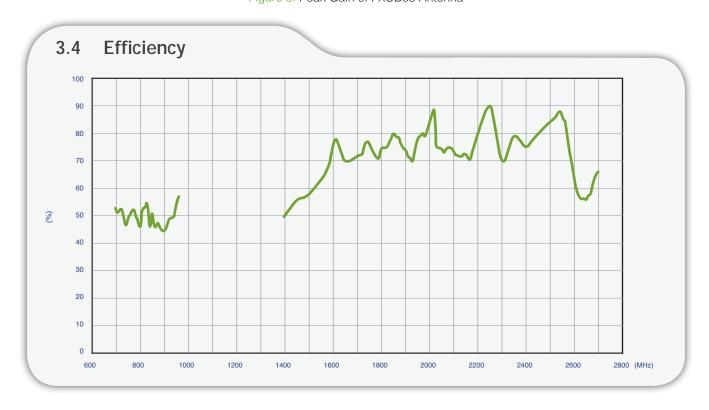


Figure 4. Efficiency of FXUB63 Antenna



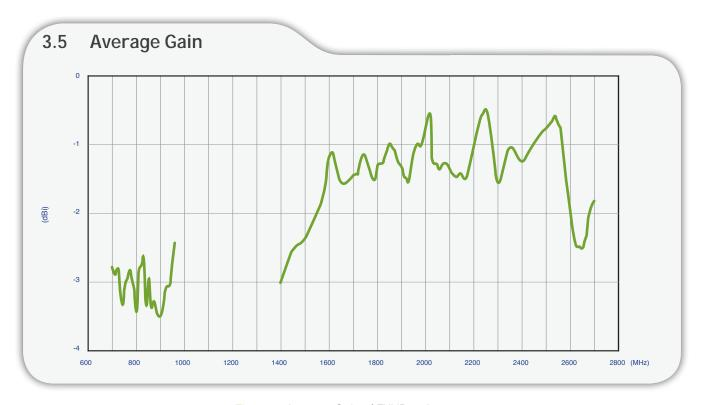


Figure 5. Average Gain of FXUB63 Antenna

### 3.6. Radiation Pattern




Figure 6. Radiation Pattern Reference of FXUB63 Antenna



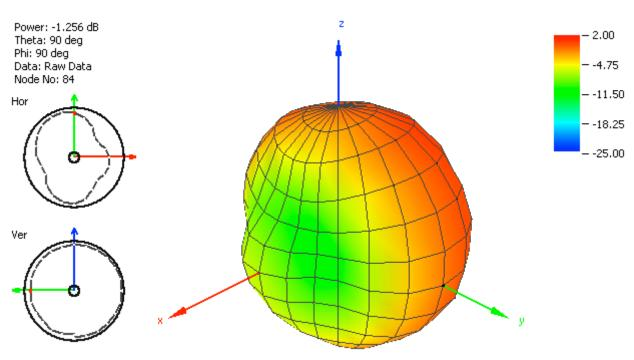


Figure 7. Radiation Pattern at 750 MHz of FXUB63 Antenna

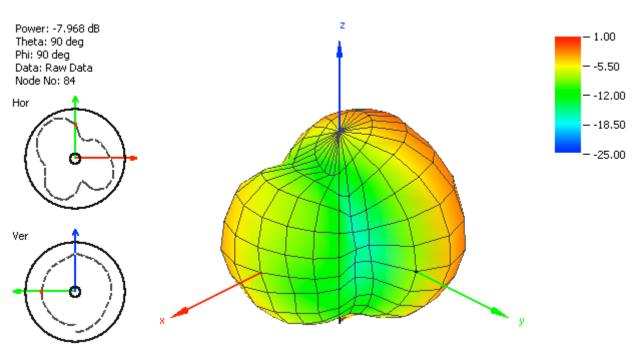


Figure 8. Radiation Pattern at 850 MHz of FXUB63 Antenna.



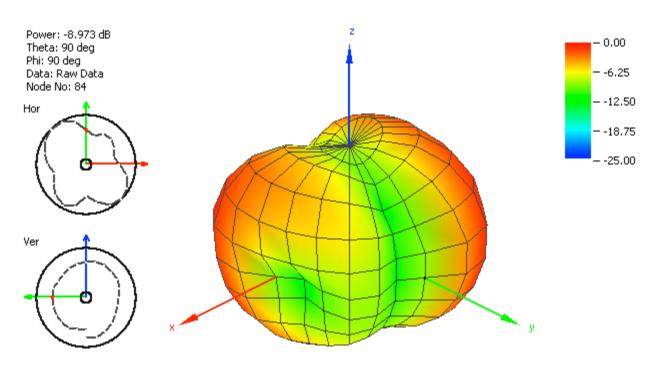


Figure 9. Radiation Pattern at 925 MHz of FXUB63 Antenna

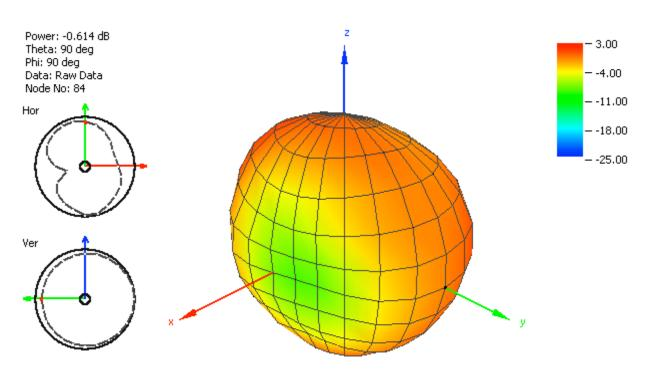


Figure 10. Radiation Pattern at 1400 MHz of FXUB63 Antenna



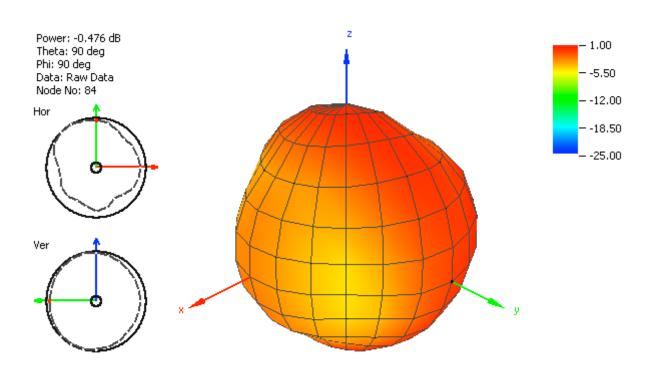


Figure 11. Radiation Pattern at 1575 MHz of FXUB63 Antenna.

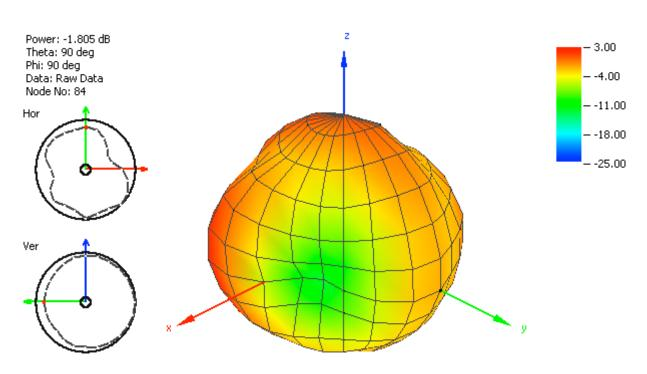


Figure 12. Radiation Pattern at 1750 MHz of FXUB63 Antenna.



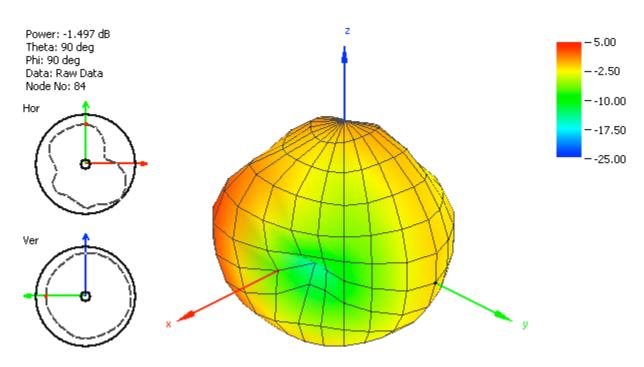


Figure 13. Radiation Pattern at 1850 MHz of FXUB63 Antenna.

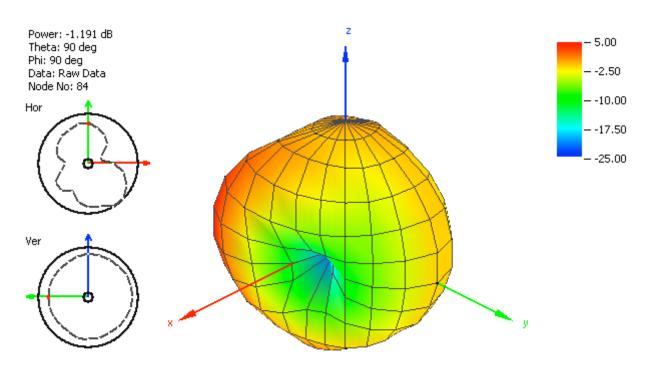


Figure 14. Radiation Pattern at 1950 MHz of FXUB63 Antenna



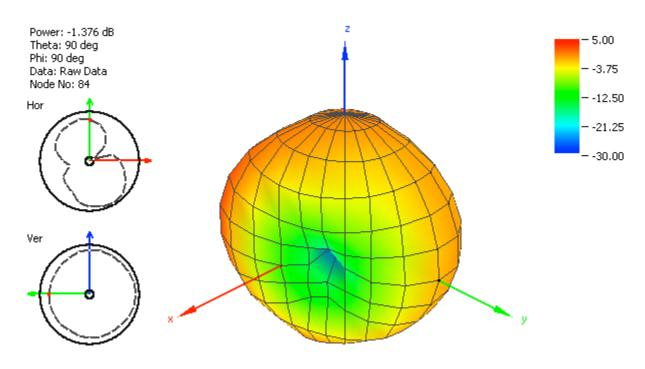


Figure 15. Radiation Pattern at 2100 MHz of FXUB63 Antenna.

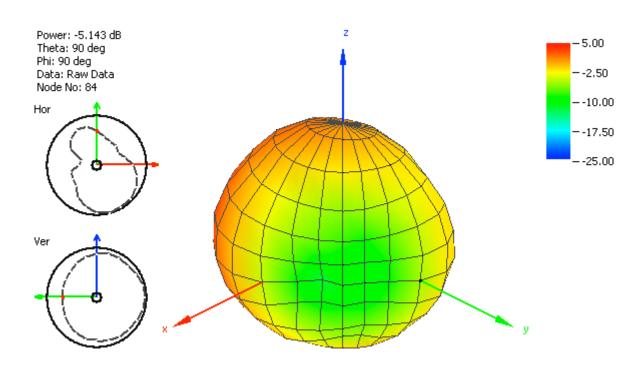


Figure 16. Radiation Pattern at 2450 MHz of FXUB63 Antenna



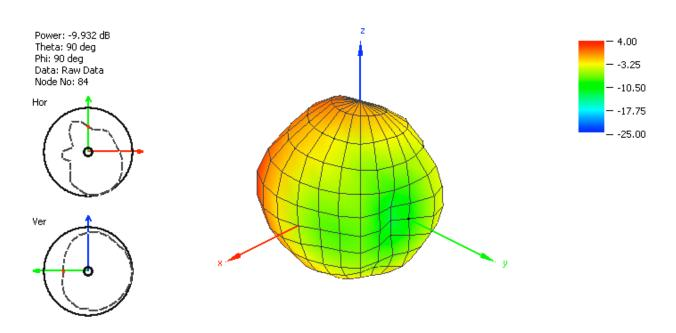


Figure 17. Radiation Pattern at 2600 MHz of FXUB63 Antenna.



## 4. Mechanical Drawing

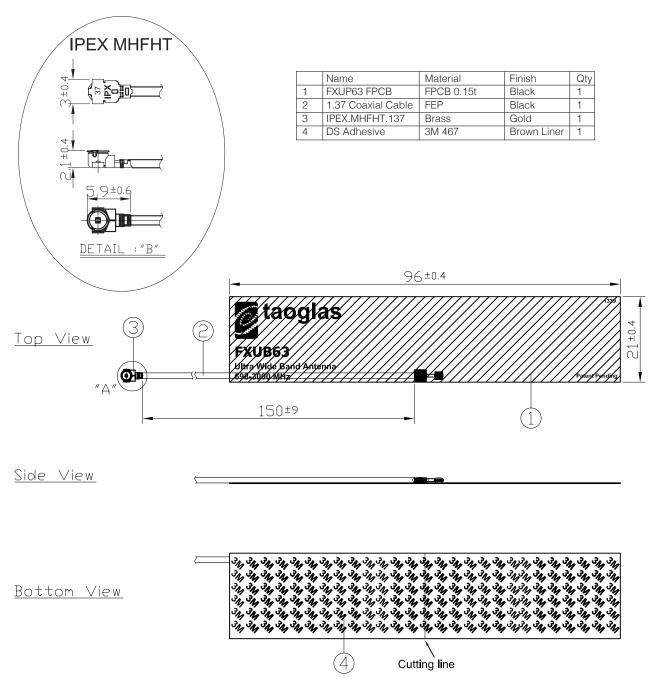


Figure 18. Mechanical drawing of FXUB63 Antenna

Taoglas makes no warranties based on the accuracy or completeness of the contents of this document and reserves the right to make changes to specifications and

product descriptions at any time without notice. Taoglas reserves all rights to this document and the information contained herein.

Reproduction, use or disclosure to third parties without express permission is strictly prohibited.

Copyright © Taoglas Ltd.